

Borno State Government

BUDGET IMPLEMENTATION REPORT QUARTER Q1 2025 (JANUARY – MARCH)

Date of Publication

 28^{TH} APRIL 2025

Contents

1	Summary of Performance	3
1.A	Introduction	3
1.B	Revenue Performance	3
1.C	Recurrent Expenditure Performance	4
1.D	Capital Expenditure Performance	4
1.E	Conclusions	4
1.F	Summary Budget Implementation Graphs	5
1.G	Summary Budget Implementation Report	6
2	Budget Implementation Reports by NCOA Segments	7
2.A	Revenue by Administrative Classification	7
2.B	Revenue by Economic Classification	9
2.C	Expenditure by Administrative Classification	
2.D	Expenditure by Economic Classification	24
2.E	Expenditure by Functional Classification	
2.F	Expenditure by Programme Classification	
3	Capital Expenditure Details	42
4	Primary Healthcare Budget Performance	57
4.A	Overview	57
4.B	Budget Implementation Reports by NCOA Segment	58
4.C	Primary Healthcare Capital Expenditure by Project	Error! Bookmark not defined.
5	Basic Education Budget Performance	60
5.A	Overview	60
5.B	Budget Implementation Reports by NCOA Segment	61
5.C	Basic Education Capital Expenditure by Project	Error! Bookmark not defined.

List of Graphical Presentations

Figure 1: Fiscal Performance Overview for Quarter	5
Figure 2: Fiscal Performance Overview Year to Date	Error! Bookmark not defined.
Figure 3: Summary of Primary Health Care Budget Performance for Quarter	r and Year to Date 57
Figure 4: Summary of Basic Education Budget Performance for Quarter and	Year to Date 60

List of Reports

Table 1: Budget Implementation Summary	6
Table 2: Total Revenue by Administrative Classification	7
Table 3: Total Revenue by Economic Classification	
Table 4: Total Expenditure by Administrative Classification	
Table 5: Personnel Expenditure by Administrative Classification	
Table 6: Overhead Expenditure by Administrative Classification	
Table 7: Capital Expenditure by Administrative Classification	
Table 8: Other Expenditure by Administrative Classification	
Table 9: Total Expenditure by Economic Classification	
Table 10: Total Expenditure by Functional Classification	
Table 11: Personnel Expenditure by Functional Classification	
Table 12: Overhead Expenditure by Functional Classification	
Table 13: Capital Expenditure by Functional Classification	
Table 14: Other Expenditure by Functional Classification	
Table 15: Total Expenditure by Programme Classification	
Table 16: Personnel Expenditure by Programme Classification	
Table 17: Overhead Expenditure by Programme Classification	
Table 18: Capital Expenditure by Programme Classification	
Table 19: Other Expenditure by Programme Classification	
Table 20: Capital Expenditure by Project	
Table 21: Primary Healthcare Expenditure by Administrative Classification	
Table 22: Primary Healthcare n Expenditure by Functional Classification	
Table 23: Primary Healthcare Expenditure by Programme Classification	
Table 24: Primary Healthcare Expenditure by Economic Classification	59
Table 25: Primary Healthcare Capital Expenditure by Project	Error! Bookmark not defined.
Table 26: Basic Education Expenditure by Administrative Classification	
Table 27: Basic Education Expenditure by Functional Classification	
Table 28: Basic Education Expenditure by Programme Classification	61
Table 29: Basic Education Expenditure by Economic Classification	
Table 30: Basic Education Capital Expenditure by Project	Error! Bookmark not defined.

1 Summary of Performance

1.A Introduction

This Budget Implementation Report for Borno State is prepared quarterly and issued within 30 days from the end of each quarter.

This report includes the original approved budget appropriations for the year 2025 against each organizational unit for each of the core economic classification of expenditures (Personnel, Overheads, Capital, and Others); the actual expenditures for the quarter Q1, attributed to each organizational unit, as well as the cumulative expenditures for year to date, and balances against each of the revenue and expenditure appropriations.

This Q1 report is assessed against the 2025 Original budget.

The core economic classifications, as per the National Chart of Accounts (NCOA) refer to:

- Revenue Economic Account Type 1
- Personnel Expenditure Economic Sub-Account Type 21
- Overheads Expenditure Economic Account Class 2202
- Capital Expenditure Economic Sub-Account Type 23
- Other Expenditures (covering Loans, Grants and Contributions, Subsidies, Debt Service and Transfer Payments) Economic Account Classes 2203-2209 as applicable

This report includes sections 4 and 5 detailed reports on Primary Healthcare and Basic Education expenditures, respectively.

This Budget Implementation Report is produced by the Ministry of Budget and Planning and published on the www.pfm.bo.gov.ng State website.

1.B Revenue Performance

The Total Recurrent Revenue performance in the 1st Quarter was N65,680,988,152.46, which is about 19.2% of the targeted annual revenue in the 2025 budgetary provision. This remarkable achievement is due to improved revenue collection methods by deploying technology and reducing manual collection in all MDAs responsible for collection. The total IGR generated by the State is N7,999,849,982.41, representing 26.6% of the annual targeted IGR in the 2025 budgetary provision. Despite this milestone achieved, the government is consolidating efforts to improve on the figures generated so far

Aids and Grants revenue realised under the Q1 period is **N4,991,412,000.57**, which is quite low compared to the total target of **N100,248,935,999.43** in the 2025 budgetary provision. This is due to withdrawal or low funding of projects by the Federal government, Local and International Partners.

Hopefully, this will be improved in Q2 as measures are being taken to tackle all challenges that resulted in the low capital receipt realisation.

1.C Recurrent Expenditure Performance

The 1st quarter recurrent expenditures is in line with the current administration's policy of paying Salaries and Pensions as at when due, thus monthly payment of Salaries, Pensions, Gratuity arrears and regular release of Overhead Costs to MDAs has continued, showing that the Actual recurrent expenditure recorded as at the end of Q1 2025 was N30,539,471,265.41 (Thirty-Billion, Five Hundred and Thirty-Nine Million, Four Hundred and Seventy-One Thousand, Two Hundred and Sixty-Five Naira, Forty-One Kobo) representing 12.6% of 2025 Budgeted figure. The recurrent expenditure comprises Personnel cost of N 16,437,021,816.43 representing 24.2%, Overhead cost of N11,152,411,864.60 representing 7.4% and other recurrent costs representing about 8.1%. However, the need for more efforts to be made to improve the performance with respect to social contribution in the 2nd QTR.

Foreign debts repaid are 443,657,849.35, of which 289,765,342.12 of the amount were interest accrued.

The bill for the state health insurance has been assented to by the Executive Governor for the establishment of Borno State Contributory Health Care Insurance Scheme, but the deduction from state and local government civil servants is yet to commence.

1.D Capital Expenditure Performance

The Actual Capital Expenditure Performance for the First Quarter (Q1) 2025 is N52,874,924,916.30 (Fifty-Two Billion, Eight Hundred and Seventy-Four Million, Nine Hundred and Twenty-Four Thousand, Nine Hundred and Sixteen Naira, thirty kobo), representing 14.1% of the 2025 budgeted figures. The low performance is a result of low Capital inflows from budgeted sources and other peculiarities of the State.

Amendment will be made in the Q2 2025 to cater for the overspending in the capital expenditure of the Q1 2025. These expenditures were made on some projects critical to development and security in the state.

1.E Conclusions

The first quarter (Q1) 2025 Actual Recurrent Revenue and Actual Recurrent Expenditure Budget Performance indices are on the high side, signifying a positive trend. However, the State Government will address the lapses and put measures to improve areas on the low side and enhance the performing sectors. The deployment of modern ICT hardware and software for the state financial information system will adequately correct and improve all inaccuracies and delays in financial reporting and budget performance tracking.

1.F Summary Budget Implementation Graphs

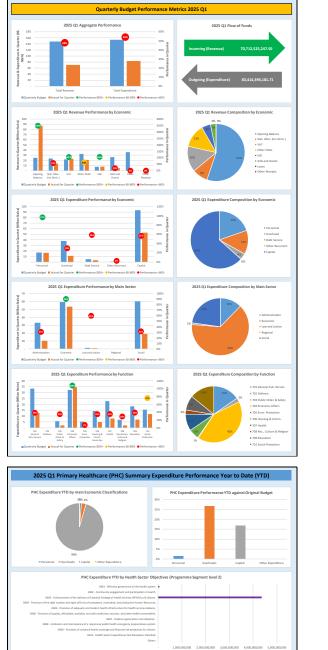
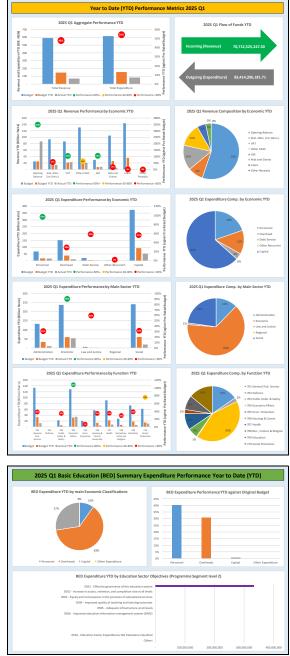


Figure 1: Fiscal Performance Overview for Quarter



1.G Summary Budget Implementation Report

Table 1: Budget Implementation Summary

Borno State Government 2025 Q1 Budget Performance Report - Summary

Item	2025 Original Budget	2025 Q1 Performance	2025 Performance Year to Date (Q1)	% Performance Year to Date against 2025 Original Budget	Balance (against Original Budget)
Opening Balance	25,000,000,000.00	87,097,474,937.00	87,097,474,937.00	348.4%	- 62,097,474,937.00
Recurrent Revenue	341,795,935,000.00	65,680,988,152.46	65,680,988,152.46	19.2%	276,114,946,847.54
11 - GOVERNMENT SHARE OF FAAC	311,704,193,000.00	57,681,138,170.05	57,681,138,170.05	18.5%	254,023,054,829.95
12 - INDEPENDENT REVENUE	30,091,742,000.00	7,999,849,982.41	7,999,849,982.41	26.6%	22,091,892,017.59
Recurrent Expenditure	242,178,704,000.00	30,539,471,265.41	30,539,471,265.41	12.6%	211,639,232,734.59
21 - PERSONNEL COST (INCLUDING 2201 WHERE APPROPRIATE)	67,865,524,000.00	16,437,021,816.43	16,437,021,816.43	24.2%	51,428,502,183.57
22 - OTHER RECURRENT COSTS (EXCLUDING 2201)	174,313,180,000.00	14,102,449,448.98	14,102,449,448.98	8.1%	160,210,730,551.02
Breakdown of Other Recurrent Costs					
2202 - OVERHEAD COST	150,897,550,000.00	11,152,411,864.60	11,152,411,864.60	7.4%	139,745,138,135.40
OTHER RECURRENT (2203-2209)	23,415,630,000.00	2,950,037,584.39	2,950,037,584.39	12.6%	20,465,592,415.62
Transfer to Capital Account	124,617,231,000.00	122,238,991,824.05	122,238,991,824.05	98.1%	2,378,239,175.95
Other Receipts	249,062,015,000.00	5,031,537,095.04	5,031,537,095.04	2.0%	244,030,477,904.96
13 - AID AND GRANTS	105,240,348,000.00	4,991,412,000.57	4,991,412,000.57	4.7%	100,248,935,999.43
14 - CAPITAL DEVELOPMENT FUND (CDF) RECEIPTS	143,821,667,000.00	40,125,094.47	40,125,094.47	0.0%	143,781,541,905.53
Capital Expenditure	373,679,246,000.00	52,874,924,916.30	52,874,924,916.30	14.1%	320,804,321,083.70
23 - CAPITAL EXPENDITURE	373,679,246,000.00	52,874,924,916.30	52,874,924,916.30	14.1%	320,804,321,083.70
Total Revenue (including OB)	615,857,950,000.00	157,810,000,184.50	157,810,000,184.50	25.6%	458,047,949,815.50
Total Expenditure	615,857,950,000.00	83,414,396,181.71	83,414,396,181.71	13.5%	532,443,553,818.29

2 Budget Implementation Reports by NCOA Segments

2.A Revenue by Administrative Classification

Table 2: Total Revenue by Administrative Classification

Borno State Government Budget Performance Report 2025 Q1 - Total Revenue by Administrative Classification

Code	Adminstrative Unit	2025 Original Budget	2025 Q1 Performance	2025 Performance Year to Date (Q1)	% Performance Year to Date against 2025 Original Budget	Balance (against Original Budget)
	<u>Total Revenue</u>	<u> </u>	70,712,525,247.50	70,712,525,247.50	<u>12.0%</u>	<u>520,145,424,752.50</u>
01000000000	ADMINISTRATION SECTOR	27,751,567,000.00	282,611,147.66	282,611,147.66	1.0%	27,468,955,852.34
011100000000	GOVERNOR'S OFFICE	80,000,000.00	71,082,100.00	71,082,100.00	88.9%	8,917,900.00
011101000100	BORNO STATE BUREAU OF PUBLIC PROCUREMENT (BPP)	80,000,000.00	71,082,100.00	71,082,100.00	88.9%	8,917,900.00
01610000000	SECRETARY TO THE STATE GOVERNMENT (SSG)	22,796,925,000.00	16,141,573.90	16,141,573.90	0.1%	22,780,783,426.10
016100500100	BORNO STATE URBAN PLANNING & DEVELOPMENT BOARD (BSUPDB)	70,000,000.00	16,141,573.90	16,141,573.90	23.1%	53,858,426.10
016100600100	BORNO GEOGRAPHIC INFORMATION SERVICE (BOGIS)	1,683,200,000.00	-	-	0.0%	1,683,200,000.00
016110100100	BORNO STATE SECURITY TRUST FUND (STF)	21,043,725,000.00	-	-	0.0%	21,043,725,000.00
016200000000	MINISTRY OF INTER-GOVERNMENTAL AFFAIRS AND SPECIAL DUTIES	2,000,000,000.00	-	-	0.0%	2,000,000,000.00
016200100100	MINISTRY OF INTER-GOVERNMENTAL AFFAIRS AND SPECIAL DUTIES	2,000,000,000.00	-	-	0.0%	2,000,000,000.00
012300000000	MINISTRY OF INFORMATION AND INTERNAL SECURITY	112,032,000.00	765,000.00	765,000.00	0.7%	111,267,000.00
012300100100	MINISTRY OF INFORMATION AND INTERNAL SECURITY	10,000,000.00	220,000.00	220,000.00	2.2%	9,780,000.00
012300400100	BORNO RADIO TELEVISION CORPORATION (BRTV)	102,032,000.00	545,000.00	545,000.00	0.5%	101,487,000.00
01400000000	BORNO STATE OFFICE OF THE AUDITOR GENERAL	510,350,000.00	-	-	0.0%	510,350,000.00
014000100100	BORNO STATE OFFICE OF THE STATE AUDITOR GENERAL	350,000.00	-	-	0.0%	350,000.00
014000200100	BORNO STATE OFFICE OF THE LOCAL GOVERNMENT AUDITOR GENERAL	510,000,000.00	-	-	0.0%	510,000,000.00
014800000000	BORNO STATE INDEPENDENT ELECTORAL COMMISSION	50,000,000.00	-	-	0.0%	50,000,000.00
014800100100	BORNO STATE INDEPENDENT ELECTORAL COMMISSION	50,000,000.00	-	-	0.0%	50,000,000.00
014900000000	BORNO STATE LOCAL GOVERNMENT SERVICE COMMISSION	2,202,260,000.00	194,622,473.76	194,622,473.76	8.8%	2,007,637,526.24
014900100100	BORNO STATE LOCAL GOVERNMENT SERVICE COMMISSION	651,700,000.00	194,622,473.76	194,622,473.76	29.9%	457,077,526.24
014900200100	BORNO STATE LOCAL GOVERNMENT STAFF PENSIONS BOARD	1,550,560,000.00	-	-	0.0%	1,550,560,000.00
02000000000	ECONOMIC SECTOR	444,096,427,000.00	65,260,219,704.38	65,260,219,704.38	14.7%	378,836,207,295.62
021500000000	MINISTRY OF AGRICULTURE AND NATURAL RESOURCES	22,411,025,000.00	535,379.50	535,379.50	0.0%	22,410,489,620.50
021500100100	MINISTRY OF AGRICULTURE AND NATURAL RESOURCES	3,200,000,000.00	-	-	0.0%	3,200,000,000.00
021510200100	BORNO STATE AGRICULTURAL DEVELOPMENT PROGRAMME (BOSADP)	19,200,000,000.00	-	-	0.0%	19,200,000,000.00
021511100100	BORNO STATE AGRICULTURAL MECHANIZATION AUTHORITY	11,025,000.00	535,379.50	535,379.50	4.9%	10,489,620.50
026500000000	MINISTRY OF LIVESTOCK AND FISHERIES DEVELOPMENT	4,800,000,000.00	-	-	0.0%	4,800,000,000,00
026500200100	BORNO STATE LIVESTOCK MANAGEMENT AGENCY (BOLMA)	4,800,000,000.00	-	-	0.0%	4,800,000,000.00
022000000000	MINISTRY OF FINANCE AND ECONOMIC DEVELOPMENT	355,099,543,000,00	65,078,401,711.17	65,078,401,711.17	18.3%	290,021,141,288.83
022000100100	MINISTRY OF FINANCE AND ECONOMIC DEVELOPMENT	22,110,500,000.00	-	-	0.0%	22,110,500,000.00
022000700100	BORNO STATE OFFICE OF THE ACCOUNTANT GENERAL (AGBOS)	311,704,193,000.00	57,681,138,170.05	57,681,138,170.05	18.5%	254,023,054,829.95
022000800100	BORNO STATE INTERNAL REVENUE SERVICE (BIRS)	21,284,850,000.00	7,397,263,541.12	7,397,263,541.12	34.8%	13,887,586,458.88
023800000000	MINISTRY OF BUDGET AND PLANNING	2,500,000.00	-	-	0.0%	2,500,000,00
023800100100	MINISTRY OF BUDGET AND PLANNING	2,500,000.00	-	-	0.0%	2,500,000.00
022200000000	MINISTRY OF TRADE, INVESTMENT AND TOURISM	775,077,000.00	4,262,628.03	4,262,628.03	0.5%	770,814,371.97
022200100100	MINISTRY OF TRADE, INVESTMENT AND TOURISM	20,000,000.00	2,808,000.00	2,808,000.00	14.0%	17,192,000.00
022201800100	BORNO INVESTMENT COMPANY LTD	315,389,000.00	-	-	0.0%	315,389,000.00
022205200100	BORNO STATE HOTELS	145,400,000.00	-	-	0.0%	145,400,000.00
022205400100	BORNO MONDAY MARKET COMPANY LIMITED	113,725,000.00	-	-	0.0%	113,725,000.00
022205400200	BORNO KANO MOTOR PARK AND MARKET	96,705,000.00	1,454,628.03	1,454,628.03	1.5%	95,250,371.97
022205700100	BORNO STATE PLASTIC COMPANY (BOPLAS)	35,788,000.00	-		0.0%	35,788,000.00
022206000100	BORNO STATE NEITAL NIGERIA LIMITED	44,350,000.00	-	-	0.0%	44,350,000.00
022206100100	BORNO STATE SUPPLY COMPANY (BOSCO)	3,720,000.00		-	0.0%	3,720,000.00
022900000000	MINISTRY OF TRANSPORT AND ENERGY	2,031,381,000.00	122,026,658.96	122,026,658.96	6.0%	1,909,354,341.04
022900100100	MINISTRY OF TRANSPORT AND ENERGY	25,000,000.00	-		0.0%	25,000,000.00
022905300100	BORNO STATE EXPRESS TRANSPORT CORPORATION	703,465,000.00	96,110,500.00	96,110,500.00	13.7%	607,354,500.00
022905500100	BORNO STATE TRAFFIC MANAGEMENT AGENCY (BOTMA)	1,302,916,000.00	25,916,158.96	25,916,158.96	2.0%	1,276,999,841.04
023400000000	MINISTRY OF WORKS AND HOUSING	67,013,000.00	-	-	0.0%	67,013,000.00
023400100100	MINISTRY OF WORKS AND HOUSING	42.713.000.00	-	-	0.0%	42,713,000.00
023400700100	BORNO STATE HOUSING CORPORATION	24,300,000.00	-		0.0%	24,300,000.00
023100700100		27,300,000.00	-		0.070	27,300,000.00

Borno State Government Budget Performance Report 2025 Q1 - Total Revenue by Administrative Classification

Code	Adminstrative Unit	2025 Original Budget	2025 Q1 Performance	2025 Performance Year to Date (Q1)	% Performance Year to Date against 2025 Original Budget	Balance (against Original Budget)
025200000000	MINISTRY OF WATER RESOURCES	14,849,888,000.00	54,993,326.72	54,993,326.72	0.4%	14,794,894,673.28
025200100100	MINISTRY OF WATER RESOURCES	381,190,000.00	14,868,232.25	14,868,232.25	3.9%	366,321,767.75
025210300100	BORNO STATE RURAL WATER SUPPLY AND SANITATION AGENCY (RUWASSA)	14,468,698,000.00	40,125,094.47	40,125,094.47	0.3%	14,428,572,905.53
02560000000	MINISTRY OF RECONSTRUCTION, REHABILITATION AND RESETTLEMENT (MRRR)	44,060,000,000.00	-	-	0.0%	44,060,000,000.00
025600100100	MINISTRY OF RECONSTRUCTION, REHABILITATION AND RESETTLEMENT (MRRR)	44,060,000,000.00	-	-	0.0%	44,060,000,000.00
03000000000	LAW & JUSTICE SECTOR	372,341,000.00	4,738,520.85	4,738,520.85	1.3%	367,602,479.15
03180000000	BORNO STATE JUDICIAL SERVICE COMMISSION	65,100,000.00	3,328,385.68	3,328,385.68	5.1%	61,771,614.32
031801100100	BORNO STATE JUDICIAL SERVICE COMMISSION	50,000.00	-	-	0.0%	50,000.00
031805100100	BORNO STATE HIGH COURT OF JUSTICE	63,250,000.00	3,317,051.28	3,317,051.28	5.2%	59,932,948.72
031805300100	BORNO STATE SHARIA COURT OF APPEAL	300,000.00	1,260.00	1,260.00	0.4%	298,740.00
031805400100	BORNO STATE AREA COURT	1,500,000.00	10,074.40	10,074.40	0.7%	1,489,925.60
03260000000	MINISTRY OF JUSTICE	307,241,000.00	1,410,135.17	1,410,135.17	0.5%	305,830,864.83
032600100100	MINISTRY OF JUSTICE	300,000,000.00	-	-	0.0%	300,000,000.00
032600700100	BORNO STATE HIGHER ISLAMIC SCHOOL	7,241,000.00	1,410,135.17	1,410,135.17	19.5%	5,830,864.83
05000000000	SOCIAL SECTOR	118,637,615,000.00	5,164,955,874.61	5,164,955,874.61	4.4%	113,472,659,125.39
051400000000	MINISTRY OF WOMEN AFFAIRS AND SOCIAL DEVELOPMENT	1,255,000.00	-	-	0.0%	1,255,000.00
051400100100	MINISTRY OF WOMEN AFFAIRS AND SOCIAL DEVELOPMENT	1,255,000.00	-	-	0.0%	1,255,000.00
051700000000	MINISTRY OF EDUCATION, SCIENCE, TECHNOLOGY AND INNOVATION	58,100,331,000.00	4,427,408,696.04	4,427,408,696.04	7.6%	53,672,922,303.96
051700100100	MINISTRY OF EDUCATION, SCIENCE, TECHNOLOGY AND INNOVATION	38,608,000,000.00	16,471,223.00	16,471,223.00	0.0%	38,591,528,777.00
051700300100	BORNO STATE UNIVERSAL BASIC EDUCATION BOARD	6,552,500,000.00	3,554,992,584.46	3,554,992,584,46	54.3%	2,997,507,415,54
051700800100	BORNO STATE LIBRARY BOARD	50,000.00	-	-	0.0%	50,000.00
051701000100	BORNO STATE AGENCY FOR MASS LITERACY	6,100,000.00	686,620.00	686,620.00	11.3%	5,413,380.00
051706500100	BORNO STATE EDUCATION TRUST FUND (ETF)	2,265,000,000.00	-	-	0.0%	2,265,000,000.00
051706600100	BORNO STATE ARABIC AND SANGAYA EDUCATION BOARD (BOSASEB)	1,669,000,000.00	-	-	0.0%	1,669,000,000.00
051706700100	BORNO STATE RAMAT POLYTECHNIC MAIDUGURI	2,128,855,000.00	679,797,323.78	679,797,323.78	31.9%	1,449,057,676,22
051706900100	BORNO STATE COLLEGE OF EDUCATION WAKA - BIU	1,422,868,000.00	21,908,955.00	21,908,955.00	1.5%	1,400,959,045.00
051705500100	BORNO STATE UMAR IBN IBRAHIM EL-KANEMI COLLEGE OF EDUCATION SCIENCE AND TECHNILOG	17,200,000.00	55,207.50	55,207.50	0.3%	17,144,792.50
051705600100	BORNO STATE SIR KASHIM IBRAHIM UNIVERSITY (BSKIU)	5,351,606,000.00	143,501,345.00	143,501,345.00	2.7%	5,208,104,655.00
051705700100	BORNO STATE SCHOLARSHIPS BOARD	20,000,000.00	1,392,775.00	1,392,775.00	7.0%	18,607,225.00
051705900100	BORNO STATE ABBA ASHIGAR COLLEGE OF BUSINESS AND ADMINITRATIVE STUDIES KONDUGA	3,142,000.00	453,362.30	453,362.30	14.4%	2,688,637,70
051707400100	BORNO STATE MOHAMET LAWAN COLLEGE OF AGRICULTURE	28,395,000.00	593,460.00	593,460.00	2.1%	27,801,540.00
051707500100	BORNO STATE MOHAMMED GONI COLLEGE OF LEGAL & ISLAMIC STUDIES	27,615,000.00	7,555,840.00	7,555,840.00	27.4%	20,059,160.00
052100000000	MINISTRY OF HEALTH AND HUMAN SERVICES	31,048,440,000.00	737,422,178.57	737,422,178.57	2.4%	30,311,017,821.43
052100100100	MINISTRY OF HEALTH AND HUMAN SERVICES	25,896,401,000.00	4,221,000.00	4,221,000.00	0.0%	25,892,180,000.00
052100200100	BORNO STATE CONTRIBUTORY HEALTH CARE MANAGEMENT AGENCY	2,225,623,000.00	224,148,703.24	224,148,703.24	10.1%	2,001,474,296.76
052100300100	BORNO STATE PRIMARY HEALTHCARE DEVELOPMENT BOARD (BSPHCDB)	2,546,416,000.00	479,514,397.83	479,514,397.83	18.8%	2,066,901,602.17
052110200100	BORNO STATE HOSPITALS MANAGEMENT BOARD (HMB)	200,000,000.00	-	-	0.0%	200,000,000.00
052110200100	BORNO STATE COLLEGES OF NURSING SCIENCES	50,000,000.00	10,812,290.00	10,812,290.00	21.6%	39,187,710.00
052110600100	BORNO STATE COLLEGE OF HEALTH TECHNOLOGY	130,000,000.00	18,725,787.50	18,725,787.50	14.4%	111,274,212.50
053500000000	MINISTRY OF ENVIRONMENT	29,483,639,000.00	-	-	0.0%	29,483,639,000.00
053500100100	MINISTRY OF ENVIRONMENT	29,483,639,000.00	-		0.0%	29,483,639,000.00
053900000000	MINISTRY OF YOUTH, SPORTS & POVERTY ALLEVIATION	3,950,000.00	125,000.00	125,000.00	3.2%	3,825,000.00
053900100100	MINISTRY OF YOUTH, SPORTS & POVERTY ALLEVIATION	3,950,000.00	125,000.00	125,000.00	3.2%	3,825,000.00

2.B Revenue by Economic Classification

Table 3: Total Revenue by Economic Classification

Code	Economic	2025 Original Budget	2025 Q1 Performance	2025 Performance Year to Date (Q1)	% Performance Year to Date against 2025 Original Budget	Balance (against Original Budget)
1	REVENUE	<u></u>	70,712,525,247.50	70,712,525,247.50	<u>12.0%</u>	<u>520,145,424,752.50</u>
11	GOVERNMENT SHARE OF FAAC	311,704,193,000.00	57,681,138,170.05	57,681,138,170.05	18.5%	254,023,054,829.95
1101	GOVERNMENT SHARE OF FAAC	311,704,193,000.00	57,681,138,170.05	57,681,138,170.05	18.5%	254,023,054,829.95
110101	STATE GOVERNMENT SHARE OF STATUTORY REVENUES	93,900,000,000.00	13,833,204,698.44	13,833,204,698.44	14.7%	80,066,795,301.56
11010101	STATUTORY ALLOCATION	93,900,000,000.00	13,833,204,698.44	13,833,204,698.44	14.7%	80,066,795,301.56
110102	STATE GOVERNMENT SHARE OF VAT	87,360,000,000.00	22,973,313,436.85	22,973,313,436.85	26.3%	64,386,686,563.15
11010201	SHARE OF VAT	87,360,000,000.00	22,973,313,436.85	22,973,313,436.85	26.3%	64,386,686,563.15
110103	STATE GOVERNMENT SHARE OF OTHER FAAC REVENUES	130,444,193,000.00	20,874,620,034.76	20,874,620,034.76	16.0%	109,569,572,965.24
11010301	Excess Crude	12,000,000,000.00	5,837,837,837.84	5,837,837,837.84	48.6%	6,162,162,162.16
11010303	Exchange Gain	1,200,000,000.00	3,851,129,729.70	3,851,129,729.70	320.9%	- 2,651,129,729.70
11010304	Ecological Fund	4,200,000,000.00	-	-	0.0%	4,200,000,000.00
11010305	Electronic Money Transfer LEVY (EMTL)	2,510,000,000.00	1,061,149,406.60	1,061,149,406.60	42.3%	1,448,850,593.40
11010306	FOREX Equalisation Mineral	1,800,000,000.00	1,586,009,270.79	1,586,009,270.79	88.1%	213,990,729.21
11010313	State Infrastructure & Security	108,734,193,000.00	8,538,493,789.83	8,538,493,789.83	7.9%	100,195,699,210.17
12	INDEPENDENT REVENUE	30.091.742.000.00	7.999.849.982.41	7.999.849.982.41	26.6%	22,091,892,017.59
1201	TAX REVENUE	21,746,322,000.00	6,705,609,949.86	6,705,609,949.86	30.8%	15,040,712,050.14
120101	PERSONAL TAXES	8,750,747,000.00	4,036,108,195.60	4,036,108,195.60	46.1%	4,714,638,804.40
12010101	PERSONAL TAXES	8,750,747,000.00	4,036,108,195.60	4,036,108,195.60	46.1%	4,714,638,804.40
120103	OTHER TAXES	12,995,575,000.00	2,669,501,754.26	2,669,501,754.26	20.5%	10,326,073,245.74
12010303	WITHHOLDING TAX	8,569,518,000.00	2,464,010,056.01	2,464,010,056.01	28.8%	6,105,507,943.99
12010304	STAMP DUTY	3,709,701,000.00	28,102,828.25	28,102,828.25	0.8%	3,681,598,171.75
12010306	DEVELOPMENT LEVY	1,330,000.00	16,020,625.00	16,020,625.00	1204.6%	- 14,690,625.00
12010307	CAPITAL GAIN TAX	8,682,000.00	18,421,900.00	18,421,900.00	212.2%	- 9,739,900.00
12010309	Education Levy	706,344,000.00	142,946,345.00	142,946,345.00	20.2%	563,397,655.00
1202	NON-TAX REVENUE	8,345,420,000.00	1,294,240,032.55	1,294,240,032.55	15.5%	7,051,179,967.45
120201	LICENCES - GENERAL	1,045,628,000.00	62,706,998.75	62,706,998.75	6.0%	982,921,001.25
12020101	Motor Vehicle Licence	54,198,000.00	8,318,750.00		15.3%	45,879,250.00
12020102	Driving Licence/Learners' Permit	47,691,000.00	3,840,303.00	3,840,303.00	8.1%	43,850,697.00
12020103	Certificate of Road Worthiness	41,170,000.00	26,381,400.00	26,381,400.00	64.1%	14,788,600.00
12020104	Certificate of Medical Fitness for Food Handlers	2,575,000.00	1,260,000.00	1,260,000.00	48.9%	1,315,000.00
12020122	Trophy Dealer Licence	14,000.00	-	-	0.0%	14,000.00
12020123	Patent Medicine Vendor Licences	2,000,000.00	171,000.00	171,000.00	8.6%	1,829,000.00
12020124	Miscellaneous Vehicular Permit	892,315,000.00	19,945,545.75	19,945,545.75	2.2%	872,369,454.25
12020126	Medical Practitioner/Clinic Operation License	5,665,000.00	2,790,000.00	2,790,000.00	49.2%	2,875,000.00
120204	FEES - GENERAL	4,716,030,000.00	1,071,232,354.77	1,071,232,354.77	22.7%	3,644,797,645.23
12020402	Radio/Television Advertisement Fees	8,698,000.00	2,246,674.98	2,246,674.98	25.8%	6,451,325.02
12020403	Motor Vehicle Registration Fees	121,669,000.00	799,541,457.39		657.1%	- 677,872,457.39
12020404	Registration of Contractors fee	1,700,000.00	24,000.00	24,000.00	1.4%	1,676,000.00
12020405	Tender Fees - General	74,163,000.00	57,100,600.00	57,100,600.00	77.0%	17,062,400.00
12020406	Registration of Document Fees - General	640,800,000.00	15,781,500.00	15,781,500.00	2.5%	625,018,500.00
12020407	Application & Processing Fees - Right of Occupancy	19,000,000.00	-	-	0.0%	19,000,000.00
12020408	Site Plan Processing Fees	6,000,000.00	-	-	0.0%	6,000,000.00
12020409	Survey Charges Fees	50,000,000.00	-	-	0.0%	50,000,000.00
12020410	Site and Services Scheme Fees	200,000,000.00	-	-	0.0%	200,000,000.00
12020411	Water Rates	130,000,000.00	14,868,232.25	14,868,232.25	11.4%	115,131,767.75
12020412	Change of Purpose Fees	36,200,000.00	-	-	0.0%	36,200,000.00
12020413	Surrender and Subdivision Fees	80,000,000.00	-	-	0.0%	80,000,000.00

Code	Economic	2025 Original Budget	2025 Q1 Performance	2025 Performance Year to Date (Q1)	% Performance Year to Date against 2025 Original Budget	Balance (against Original Budget)
12020415	Re-Grant Fees	450,000,000.00	-	-	0.0%	450,000,000.00
12020417	Recovery of Compensation	15,200,000.00		-	0.0%	15,200,000.00
2020423	Weight and Measure Fee (Bridge)	10,000,000.00			0.0%	10,000,000.00
12020431 12020432	School Fees - Secondary Institutions Collection of Certificate fee	1,116,469,000.00	125,228,952.67 350.000.00	125,228,952.67 350.000.00	<u>11.2%</u> 14.0%	991,240,047.33 2,150,000.00
2020432	Registration Fees for Social Clubs	1,050,000.00		125,000.00	11.9%	925,000.00
12020435	Registration Fees for Cooperative Societies	500,000.00		-	0.0%	500,000.00
12020437	Registration of Business Premises Fee	20,000,000.00	2,808,000.00	2,808,000.00	14.0%	17,192,000.00
12020438	Vetting Fees	300,000,000.00	-	-	0.0%	300,000,000.00
12020439	High Court Fees	26,250,000.00		484,700.00	1.8%	25,765,300.00
12020440 12020443	High Court Probate Fee Sharia Court Fees	25,000,000.00 300,000.00		1,522,523.28 1,260.00	6.1% 0.4%	23,477,476.72 298,740.00
12020443	Registration/Renewal of Audit Firms Fee	350,000.00		1,260.00	0.4%	350,000.00
12020449	Bill Board Erection Fees	5,000,000.00		600,300.00	12.0%	4,399,700.00
12020450	Parks and Garden Fees	10,210,000.00		-	0.0%	10,210,000.00
12020455	CHANGE OF OWNERSHIP FEES	13,592,000.00		-	0.0%	13,592,000.00
12020456	Application Fees	76,522,000.00		27,063,389.20	35.4%	49,458,610.80
12020457	Parking Fees	31,725,000.00		-	0.0%	31,725,000.00
12020458	Erection of GSM Masts	10,000,000.00		12,936.00	0.1%	9,987,064.00
12020459	Cable Laying Permit	5,000,000.00	4,200,000.00	4,200,000.00	84.0% 0.0%	800,000.00
12020460 12020462	Fibre Optic Installation Fee Supervision Fees on Mast Erection & Fibre optic Installation	5,000,000.00 3,000,000.00		2,801,606.00	93.4%	5,000,000.00 198,394.00
12020462	Registration of Private Nurseries Fee				202.1%	- 8,319,223.00
12020464	PREMIUM FOR HEALTH SERVICES	8,152,000.00 1,205,980,000.00	16,471,223.00	16,471,223.00	0.0%	1,205,980,000.00
12020403	Printing Charges	6,000,000.00	-	-	0.0%	6,000,000.00
120205	FINES - GENERAL	92,533,000.00	1,319,902.40	1,319,902.40	1.4%	91,213,097.60
12020501	Penalty for Offences - General	79,033,000.00		-	0.0%	79,033,000.00
12020502	High Court Fines	12,000,000.00	1,309,828.00	1,309,828.00	10.9%	10,690,172.00
12020503	Area Court Fines	1,500,000.00		10,074.40	0.7%	1,489,925.60
120206	SALES - GENERAL	345,309,000.00	59,341,537.50	59,341,537.50	17.2%	285,967,462.50
12020604	Sales of Printed Budget	2,500,000.00		-	0.0%	2,500,000.00
12020608 12020616	Sales of Broken Beacons	10,000,000.00 104,202,000.00		58,834,587.50	0.0% 56.5%	10,000,000.00 45,367,412,50
12020617	Sale of Application Forms Sales of Cards	1,008,000.00		58,834,587.50	0.0%	1,008,000.00
12020618	Sales of Poultry Products	1,500,000.00		21,400.00	1.4%	1,478,600.00
12020621	Sales of Supplementary Feeds	1,000,000.00		50,260.00	5.0%	949,740.00
12020622	Sale of Cottage Industry Products	78,288,000.00		-	0.0%	78,288,000.00
12020625	Sales of Products of Cottage Industries	3,720,000.00		-	0.0%	3,720,000.00
12020629	Sales of Traffic Regulation Booklets	24,616,000.00		-	0.0%	24,616,000.00
12020631	Sales of JSC Forms and OFIHS	50,000.00	-	-	0.0%	50,000.00
12020634	Government Printers Sales of Publications/Exercise Books	1,000,000.00		-	0.0%	1,000,000.00
12020636 12020637	Sales of Information Publication Sales of Seedlings and Charge for Firewood on Transit	99,174,000.00 6,251,000.00	-	-	0.0%	99,174,000.00 6,251,000.00
12020639	Sales of Admission Forms	12,000,000.00	435,290.00	435,290.00	3.6%	11,564,710.00
120207	EARNINGS -GENERAL	1,237,558,000.00	99,639,239.13	99,639,239.13	8.1%	1,137,918,760.87
12020701	Hire of Plants and Equipments	117,016,000.00	-	-	0.0%	117,016,000.00
12020702	Earnings from Repairs of Private Vehicles etc	165,425,000.00		786,964.10	0.5%	164,638,035.90
12020703	Hiring of Marini Asphalt Mixing Plant	1,000,000.00		-	0.0%	1,000,000.00
12020704	Hiring of Quaries and Selling of Chippings	15,000,000.00		-	0.0%	15,000,000.00
12020709	Earnings from Government Printing Press	3,000,000.00		220,000.00	7.3%	2,780,000.00
12020711 12020713	Earnings from Building & Lodging EARNINGS FROM THE USE OF GOVT. HALLS	2,500,000.00 124,070,000.00		9,967.50 521,800.00	0.4%	2,490,032.50 123,548,200.00
12020717	EARNINGS FROM OTHER COMMERCIAL ACTIVITIES	762,318,000.00		97,565,128.03	12.8%	664,752,871.97
12020718						
12020722	Liractor Hiring Service	14.025.000.00				
	Tractor Hiring Service Workshop Earnings	14,025,000.00 12,000,000.00	535,379.50	535,379.50	3.8%	13,489,620.50
12020724	Workshop Earnings EARNINGS FROM CONSULTANCY SERVICES	12,000,000.00 21,204,000.00	535,379.50		3.8% 0.0% 0.0%	13,489,620.50 12,000,000.00 21,204,000.00
12020724 120208	Workshop Earnings EARNINGS FROM CONSULTANCY SERVICES RENT ON GOVERNMENT BUILDINGS - GENERAL	12,000,000.00 21,204,000.00 328,012,000.00	535,379.50 - - -	535,379.50	3.8% 0.0% 0.0% 0.0%	13,489,620.50 12,000,000.00 21,204,000.00 328,012,000.00
12020724 120208 12020803	Workshop Earnings EARNINGS FROM CONSULTANCY SERVICES RENT ON GOVERNMENT BUILDINGS - GENERAL Rent from Government Estates	12,000,000.00 21,204,000.00 328,012,000.00 120,000,000.00	535,379.50 - - - -	535,379.50 - -	3.8% 0.0% 0.0% 0.0% 0.0%	13,489,620.50 12,000,000.00 21,204,000.00 328,012,000.00 120,000,000.00
12020724 120208 12020803 12020804	Workshop Earnings EARNINGS FROM CONSULTANCY SERVICES RENT ON GOVERNMENT BUILDINGS - GENERAL Rent from Government Estates Rent from Government Commercial Shops/Stores	12,000,000.00 21,204,000.00 328,012,000.00 120,000,000.00 199,747,000.00	535,379.50 - - - - - -	535,379.50 - - - - -	3.8% 0.0% 0.0% 0.0% 0.0% 0.0%	13,489,620.50 12,000,000.00 21,204,000.00 328,012,000.00 120,000,000.00 199,747,000.00
12020724 120208 12020803 12020804 12020805	Workshop Earnings EARNINGS FROM CONSULTANCY SERVICES RENT ON GOVERNMENT BUILDINGS - GENERAL Rent from Government Estates Rent from Government Commercial Shops/Stores Rent from Conference Centres	12,000,000.00 21,204,000.00 328,012,000.00 120,000,000.00 199,747,000.00 8,265,000.00	535,379.50	535,379.50 - - - - - - -	3.8% 0.0% 0.0% 0.0% 0.0% 0.0% 0.0%	13,489,620.50 12,000,000.00 21,204,000.00 328,012,000.00 120,000,000.00 199,747,000.00 8,265,000.00
12020724 120208 12020803 12020804 12020805 120209	Workshop Earnings EARNINGS FROM CONSULTANCY SERVICES RENT ON GOVERNMENT BUILDINGS - GENERAL Rent from Government Estates Rent from Government Commercial Shops/Stores Rent from Conference Centres Rent from Conference Centres RENT ON LAND & OTHERS - GENERAL	12,000,000.00 21,204,000.00 328,012,000.00 120,000,000.00 199,747,000.00 8,265,000.00 450,000,000.00	535,379.50	535,379.50 - - - - - - - - -	3.8% 0.0% 0.0% 0.0% 0.0% 0.0% 0.0% 0.0% 0	13,489,620,50 12,000,000.00 21,204,000.00 328,012,000.00 120,000,000.00 199,747,000.00 8,265,000.00 450,000,000.00
12020724 120208 12020803 12020804 12020805 120209 12020907	Workshop Earnings EARNINGS FROM CONSULTANCY SERVICES RENT ON GOVERNMENT BUILDINGS - GENERAL Rent from Government Estates Rent from Government Commercial Shops/Stores Rent from Conference Centres RENT ON LAND & OTHERS - GENERAL RENT ON LAND & OTHERS - GENERAL RENT ON LAND & SERVICES PROGRAMME	12,000,000.00 21,204,000.00 328,012,000.00 120,000,000.00 199,747,000.00 8 ,265,000.00 450,000,000.00 450,000,000.00	535,379.50	535,379.50 - - - - - - -	3.8% 0.0% 0.0% 0.0% 0.0% 0.0% 0.0% 0.0% 0	13,489,620.50 12,000,000.00 21,204,000.00 328,012,000.00 120,000,000.00 199,747,000.00 8,265,000.00 450,000,000.00
12020724 12020724 12020803 12020803 12020805 12020907 12020907 120211 12021101	Workshop Earnings EARNINGS FROM CONSULTANCY SERVICES RENT ON GOVERNMENT BUILDINGS - GENERAL Rent from Government Estates Rent from Government Commercial Shops/Stores Rent from Conference Centres Rent from Conference Centres RENT ON LAND & OTHERS - GENERAL	12,000,000.00 21,204,000.00 328,012,000.00 120,000,000.00 199,747,000.00 8,265,000.00 450,000,000.00	535,379.50	535,379.50 - - - - - - - - -	3.8% 0.0% 0.0% 0.0% 0.0% 0.0% 0.0% 0.0% 0	13,489,620,50 12,000,000.00 21,204,000.00 328,012,000.00 120,000,000.00 199,747,000.00 8,265,000.00 450,000,000.00
12020724 120208 12020803 12020804 12020805 120209 12020907 120211 12021101	Workshop Earnings EARNINGS FROM CONSULTANCY SERVICES RENT ON GOVERNMENT BUILDINGS - GENERAL Rent from Government Commercial Shops/Stores Rent from Conference Centres RENT ON LAND & OTHERS - GENERAL RENT ON LAND & OTHERS - GENERAL RENT SO F PLOTS & SITES SERVICES PROGRAMME INVESTMENT INCOME Dividend Income OTHER INVESTMENT INCOME	12,000,000.00 21,204,000.00 120,000,000.00 120,000,000.00 8,265,000.00 450,000,000.00 130,350,000.00	535,379.50	535,379.50 - - - - - - - - -	3.8% 0.0% 0.0% 0.0% 0.0% 0.0% 0.0% 0.0% 0.0% 0.0% 0.0% 0.0%	13,489,620,50 12,000,000.00 21,204,000.00 328,012,000.00 120,000,000.00 199,747,000.00 8 ,265,000.00 450,000,000.00 450,000,000.00 130,350,000.00
12020724 120208 12020803 12020804 12020805 12020907 120211 12021101 12021103 13	Workshop Earnings EARNINGS FROM CONSULTANCY SERVICES RENT ON GOVERNMENT BUILDINGS - GENERAL Rent from Government Commercial Shops/Stores Rent from Conference Centres Rent from Conference Centres RENT ON LAND & OTHERS - GENERAL RENTS OF PLOTS & SITES SERVICES PROGRAMME INVESTMENT INCOME Dividend Income OTHER INVESTMENT INCOME AID AND GRAMTS	12,000,000.00 21,204,000.00 328,012,000.00 120,000,000.00 8,265,000.00 450,000,000.00 130,350,000,00 130,350,000.00 29,824,000.00 100,526,000.00	535,379.50 	535,379.50 	3.8% 0.0% 0.0% 0.0% 0.0% 0.0% 0.0% 0.0% 0.0% 0.0% 0.0% 0.0% 0.0% 0.0% 0.0% 0.0% 0.0% 0.0%	13,489,620,50 12,000,000.00 21,204,000.00 328,012,000.00 120,000,000.00 199,747,000.00 450,000,000.00 450,000,000.00 130,350,000.00 29,824,000.00 100,525,000.00 100,248,935,999.43
12020724 120208 12020803 12020804 12020805 120209 120209 120219 12021101 12021103 13 1302	Workshop Earnings EARNINGS FROM CONSULTANCY SERVICES RENT ON GOVERNMENT BUILDINGS - GENERAL Rent from Government Commercial Shops/Stores Rent from Conference Centres Rent from Conference Centres RENTS OF PLOTS & SITES SERVICES PROGRAMME INVESTMENT INCOME Dividend Income OTHER INVESTMENT INCOME AID AND GRANTS GRANTS	12,000,000.00 21,204,000.00 328,012,000.00 120,000,000.00 8,265,000.00 450,000,000.00 130,350,000.00 130,350,000.00 29,824,000.00 100,526,000.00 105,240,348,000.00	535,379.50 	535,379.50 	3.8% 0.0% 0.0% 0.0% 0.0% 0.0% 0.0% 0.0% 0.0% 0.0% 0.0% 0.0% 0.0% 4.7% 4.7%	13,489,620,50 12,000,000,00 21,204,000,00 328,012,000,00 120,000,000,00 199,747,000,00 450,000,000,00 450,000,000,00 130,350,000,00 29,824,000,00 100,526,000,00 100,526,000,00 100,526,000,00
12020724 120208 12020803 12020803 12020805 12020907 1202101 12021101 12021103 13 130201	Workshop Earnings EARNINGS FROM CONSULTANCY SERVICES EARNINGS FROM CONSULTANCY SERVICES RENT ON GOVERNMENT BUILDINGS - GENERAL Rent from Government Commercial Shops/Stores Rent from Conference Centres Rent from Conference Centres RENT ON LAND & OTHERS - GENERAL RENTS OF PLOTS & SITES SERVICES PROGRAMME INVESTMENT INCOME Dividend Income OTHER INVESTMENT INCOME AID AND GRANTS GRANTS DOMESTIC GRANTS	12,000,000.00 21,204,000.00 120,000,000.00 199,747,000.00 450,000,000.00 130,350,000.00 29,824,000.00 100,526,000.00 100,526,000.00 43,2540,348,000.00 43,254,155,000.00	535,379.50 	535,379.50 	3.8% 0.0%	13,489,620,50 12,000,000.00 21,204,000.00 328,012,000.00 120,000,000.00 199,747,000.00 450,000,000.00 450,000,000.00 130,350,000.00 130,350,000.00 100,248,935,999,43 100,248,935,999,43 38,666,443,335,994,43
12020724 12020803 12020803 12020804 12020804 12020805 12020907 12021101 12021101 12021103 1302 130201 13020102	Workshop Earnings EARNINGS FROM CONSULTANCY SERVICES RENT ON GOVERNMENT BUILDINGS - GENERAL Rent from Government Commercial Shops/Stores Rent from Conference Centres Rent from Conference Centres RENTS OF PLOTS & SITES SERVICES PROGRAMME INVESTMENT INCOME Dividend Income OTHER INVESTMENT INCOME AID AND GRANTS GRANTS GRANTS CAPITAL GRANTS FROM FGN	12,000,000.00 21,204,000.00 328,012,000.00 120,000,000.00 199,747,000.00 450,000,000.00 450,000,000.00 130,350,000.00 29,824,000.00 100,526,000.00 105,240,348,000.00 43,254,156,000.00 11,902,463,000.00	535,379.50 	535,379.50 	3.8% 0.0%	13,489,620.50 12,000,000.00 21,204,000.00 328,012,000.00 120,000,000.00 199,747,000.00 450,000,000.00 450,000,000.00 130,350,000.00 29,824,000.00 100,526,000.00 100,248,935,999.43 38,666,443,399.43 38,666,443,399.43
12020724 120208 12020803 12020803 12020804 12020805 12020907 12021101 12021103 1302 130201 13020102 13020103	Workshop Earnings EARNINGS FROM CONSULTANCY SERVICES EARNINGS FROM CONSULTANCY SERVICES RENT ON GOVERNMENT BUILDINGS - GENERAL Rent from Government Commercial Shops/Stores Rent from Conference Centres RENT ON LAND & OTHERS - GENERAL RENTS OF PLOTS & SITES SERVICES PROGRAMME INVESTMENT INCOME Dividend Income OTHER INVESTMENT INCOME AID AND GRANTS GRANTS GRANTS CAPITAL GRANTS FROM FGN CURRENT GRANTS FROM FGN CURRENT GRANTS FROM LGAS	12,000,000.00 21,204,000.00 328,012,000,00 120,000,000.00 199,747,000.00 450,000,000.00 130,350,000.00 29,824,000.00 100,526,000.00 105,5240,348,000.00 43,254,156,000.00 11,902,463,000.00 22,594,285,000.00	535,379.50 	535,379.50 	3.8% 0.0%	13,489,620,50 12,000,000,00 21,204,000,00 21,204,000,00 120,000,000,00 199,747,000,00 450,000,000,00 450,000,000,00 130,350,000,00 100,526,000,00 100,500,000,000,000,000,00 100,500,000,000,000,000,000,000,000,000,
12020724 120208 12020803 12020803 12020804 12020805 12020907 12021101 12021101 12021101 12021103 130201 13020102 13020102 13020104	Workshop Earnings EARNINGS FROM CONSULTANCY SERVICES RENT ON GOVERNMENT BUILDINGS - GENERAL Rent from Government Commercial Shops/Stores Rent from Conference Centres Rent from Conference Centres RENT ON LAND & OTHERS - GENERAL RENTS OF PLOTS & SITES SERVICES PROGRAMME INVESTMENT INCOME Dividend Income OTHER INVESTMENT INCOME AID AND GRANTS GRANTS GRANTS CAPITAL GRANTS FROM EGA CURRENT GRANTS FROM EGA CAPITAL GRANTS FROM LGAs	12,000,000.00 21,204,000.00 328,012,000.00 120,000,000.00 8,265,000.00 450,000,000.00 130,350,000,00 29,824,000.00 100,526,000.00 105,240,348,000.00 43,254,156,000.00 11,902,463,000.00 22,594,285,000.00 8,367,536,000.00	535,379.50 	535,379.50 	3.8% 0.0%	13,489,620.50 12,000,000.00 21,204,000.00 328,012,000.00 120,000,000.00 199,747,000.00 450,000,000.00 130,350,000.00 130,350,000.00 100,526,000.00 100,248,935,999.43 38,666,443,399.43 38,666,443,399.43 7,509,348,873.19 22,594,285,000.00 8,172,937,256.24
12020724 120208 12020803 12020803 12020804 12020805 12020907 12021101 12021103 1302 130201 13020102 13020103	Workshop Earnings EARNINGS FROM CONSULTANCY SERVICES EARNINGS FROM CONSULTANCY SERVICES RENT ON GOVERNMENT BUILDINGS - GENERAL Rent from Government Commercial Shops/Stores Rent from Conference Centres RENT ON LAND & OTHERS - GENERAL RENTS OF PLOTS & SITES SERVICES PROGRAMME INVESTMENT INCOME Dividend Income OTHER INVESTMENT INCOME AID AND GRANTS GRANTS GRANTS CAPITAL GRANTS FROM FGN CURRENT GRANTS FROM FGN CURRENT GRANTS FROM LGAS	12,000,000.00 21,204,000.00 120,000,000.00 199,747,000.00 450,000,000.00 450,000,000.00 130,350,000.00 100,526,000.00 100,526,000.00 43,254,156,000.00 11,902,463,300.00 22,594,285,000.00 38,9672,000.00	535,379.50 	535,379.50 	3.8% 0.0%	13,489,620,50 12,000,000.00 21,204,000.00 328,012,000.00 120,000,000.00 199,747,000.00 450,000,000.00 450,000,000.00 130,350,000.00 100,526,000.00 100,500.00 100,500.00 100,500.00 100,500.00 100,500.00 100,5
12020724 120208 12020803 12020803 12020804 12020805 12020907 12021101 12021101 12021103 130201 13020103 13020104 13020104 13020104	Workshop Earnings EARNINGS FROM CONSULTANCY SERVICES EARNINGS FROM CONSULTANCY SERVICES RENT ON GOVERNMENT BUILDINGS - GENERAL Rent from Government Commercial Shops/Stores Rent from Conference Centres Rent from Conference Centres RENT ON LAND & OTHERS - GENERAL RENTS OF PLOTS & SITES SERVICES PROGRAMME INVESTMENT INCOME Dividend Income OTHER INVESTMENT INCOME AID AND GRANTS GRANTS GRANTS CAPITAL GRANTS FROM FGN CURRENT GRANTS FROM LGAs CAPITAL GRANTS FROM LGAS CAPITAL GRANTS FROM OTHER SOURCES	12,000,000.00 21,204,000.00 328,012,000.00 120,000,000.00 8,265,000.00 450,000,000.00 130,350,000,00 29,824,000.00 100,526,000.00 105,240,348,000.00 43,254,156,000.00 11,902,463,000.00 22,594,285,000.00 8,367,536,000.00	535,379.50 	535,379.50 	3.8% 0.0%	13,489,620.50 12,000,000.00 21,204,000.00 328,012,000.00 120,000,000.00 199,747,000.00 450,000,000.00 130,350,000.00 130,350,000.00 100,526,000.00 100,248,935,999.43 38,666,443,339.43 38,666,443,339.43 7,509,348,873.19 22,594,285,000.00 8,172,937,526.24
12020724 120208 12020803 12020803 12020804 12020805 12020907 12021101 12021101 12021101 12021103 130201 13020103 13020104 13020104 13020104 13020202 14	Workshop Earnings EARNINGS FROM CONSULTANCY SERVICES EARNINGS FROM CONSULTANCY SERVICES RENT ON GOVERNMENT BUILDINGS - GENERAL Rent from Government Commercial Shops/Stores Rent from Conference Centres Rent from Conference Centres RENT ON LAND & OTHERS - GENERAL RENTS OF PLOTS & SITES SERVICES PROGRAMME INVESTMENT INCOME Dividend Income OTHER INVESTMENT INCOME AID AND GRANTS GRANTS CAPITAL GRANTS FROM IGAS CAPITAL GRANTS FROM IGAS CAPITAL FROM SEAM OTHER SOURCES FOREIGN GRANTS CAPITAL FOREIGN GRANTS CAPITAL COREIGN GRANTS CAPITAL FOREIGN GRANTS CAPITAL FOREIGN GRANTS CAPITAL COREIGN GRANTS CAPITAL COREICON CORE COREICN CORE COREICN CORE CORE CORE CORE CORE CORE CORE CORE	12,000,000.00 21,204,000.00 328,012,000.00 120,000,000.00 3,265,000.00 450,000,000.00 29,824,000.00 130,350,000.00 29,824,000.00 105,240,348,000.00 43,254,156,000.00 11,902,463,000.00 22,594,285,000.00 389,872,000.00 61,986,192,000.00	535,379.50 	535,379.50 	3.8% 0.0%	13,489,620.50 12,000,000.00 21,204,000.00 328,012,000.00 120,000,000.00 199,747,000.00 450,000,000.00 130,350,000.00 130,350,000.00 100,526,000.00 100,248,935,999.43 100,248,935,999.43 7,509,348,873,19 22,594,285,000.00 8,172,937,526.24 389,872,000.00 61,582,492,600.00
12020724 120208 12020803 12020804 12020804 12020805 12020907 12021101 12021103 13020103 13020102 13020104 13020104 13020104 13020104 13020202 1403 1403	Workshop Earnings EARNINGS FROM CONSULTANCY SERVICES EARNINGS FROM CONSULTANCY SERVICES RENT ON GOVERNMENT BUILDINGS - GENERAL Rent from Government Commercial Shops/Stores Rent from Conference Centres Rent from Conference Centres Rent from Conference Centres RENT ON LAND & OTHERS - GENERAL RENTS OF PLOTS & SITES SERVICES PROGRAMME INVESTMENT INCOME Dividend Income OTHER INVESTMENT INCOME AID AND GRANTS GRANTS GRANTS CAPITAL GRANTS FROM FGN CURRENT GRANTS FROM LGAS CAPITAL GRANTS FROM OTHER SOURCES FORELGGN GRANTS CAPITAL GRANTS FROM OTHER SOURCES FORELGGN GRANTS CAPITAL OF ANTS FROM THEN OLOGE CAPITAL OF ANTS CAPIT	12,000,000.00 21,204,000.00 120,000,000.00 120,000,000.00 199,747,000.00 450,000,000.00 450,000,000.00 130,350,000.00 130,350,000.00 100,526,000.00 105,240,348,000.00 43,254,156,000.00 22,594,285,000.00 8,367,536,000.00 61,986,192,000.00 61,986,192,000.00 143,821,667,000.00	535,379.50 	535,379.50 	3.8% 0.0%	13,489,620,50 12,000,000,00 21,204,000,00 328,012,000,00 120,000,000,00 199,747,000,00 450,000,000,00 450,000,000,00 130,350,000,00 29,824,000,00 100,525,000,00 100,525,000,00 100,525,000,00 100,528,935,999,43 38,666,443,399,43 38,666,443,399,43 38,666,443,399,43 38,666,443,399,43 100,248,935,599,43 100,248,935,599,43 100,248,935,599,43 100,528,492,600,00 61,582,492,600,00 61,582,492,600,00 143,781,541,905,53 143,781,541,905,53 143,781,541,905,53 143,781,541,905,53 143,781,541,505,53 150,000,000,000,000,000,000,000,000,000,
12020724 1202083 12020803 12020804 12020805 12020907 12021101 12021101 130201 13020102 13020102 13020104 13020106	Workshop Earnings EARNINGS FROM CONSULTANCY SERVICES EARNINGS FROM CONSULTANCY SERVICES RENT ON GOVERNMENT BUILDINGS - GENERAL Rent from Government Commercial Shops/Stores Rent from Conference Centres Rent from Conference Centres RENT ON LAND & OTHERS - GENERAL RENTS OF PLOTS & SITES SERVICES PROGRAMME INVESTMENT INCOME Dividend Income OTHER INVESTMENT INCOME AID AND GRANTS GRANTS CAPITAL GRANTS FROM IGAS CAPITAL GRANTS FROM IGAS CAPITAL FROM SERVICES CAPITAL FOREIGN GRANTS CAPITAL FOREIGN FOR FOREIGN CHAPITA CAPITAL FOREIGN FOR FOREIGN CHAPITANT CAPITAL FOREIGN CHAPI	12,000,000.00 21,204,000.00 21,204,000.00 120,000,000.00 199,747,000.00 8,265,000.00 450,000,000.00 130,350,000.00 120,000,000.00 450,000,000.00 130,350,000.00 100,526,000.00 105,240,348,000.00 11,902,463,000.00 22,594,285,000.00 383,67,536,000.00 389,872,000.00 61,986,192,000.00 61,986,192,000.00 143,821,667,000.00	535,379.50 	535,379.50 	3.8% 0.0%	13,489,620,50 12,000,000.00 21,204,000.00 21,204,000.00 120,000,000.00 199,747,000.00 450,000,000.00 450,000,000.00 130,350,000.00 100,526,000.00 100,526,000.00 100,526,000.00 100,526,000.00 100,526,900.00 100,528,935,999,43 38,666,443,399.43 38,666,443,399.43 38,666,443,399.43 38,872,000.00 61,582,492,600.00 61,582,492,552 61,582,492,552 61,582,492,552 61,582,492,552 61,582,492,552 61,582,492,582 61,5

2.C Expenditure by Administrative Classification

Table 4: Total Expenditure by Administrative Classification

Code	Adminstrative Unit	2025 Original Budget	2025 Q1 Performance	2025 Performance Year to Date (Q1)	% Performance Year to Date against 2025 Original Budget	Balance (against Original Budget)
	<u>Total Expenditure</u>	<u>615,857,950,000.00</u>	<u>83,414,396,181.71</u>	83,414,396,181.71	<u>13.5%</u>	532,443,553,818.29
01000000000	ADMINISTRATION SECTOR	132,694,609,000.00	10,227,357,913.62	10,227,357,913.62	7.7%	122,467,251,086.38
011100000000	GOVERNOR'S OFFICE	44,740,429,000.00	5,492,300,552.56	5,492,300,552.56	12.3%	39,248,128,447.44
011100100100	GOVERNMENT HOUSE	28,208,133,000.00	4,483,491,451.86	4,483,491,451.86	15.9%	23,724,641,548.14
011100100200	DEPUTY GOVERNOR'S OFFICE	6,967,067,000.00	940,213,631.40	940,213,631.40	13.5%	6,026,853,368.60
011100800100	BORNO STATE EMERGENCY MANAGEMENT AGENCY (SEMA)	9,292,630,000.00	63,810,855.75	63,810,855.75	0.7%	9,228,819,144.25
011101000100	BORNO STATE BUREAU OF PUBLIC PROCUREMENT (BPP)	272,599,000.00	4,784,613.55	4,784,613.55	1.8%	267,814,386.45
01610000000	SECRETARY TO THE STATE GOVERNMENT (SSG)	46,019,537,000.00	2,945,926,094.66	2,945,926,094.66	6.4%	43,073,610,905.34
016100100100	SECRETARY TO THE STATE GOVERNMENT (SSG)	13,476,522,000.00	463,130,253.48	463,130,253.48	3.4%	13,013,391,746.52
016100500100	BORNO STATE URBAN PLANNING & DEVELOPMENT BOARD (BSUPDB)	579,545,000.00	69,095,000.00	69,095,000.00	11.9%	510,450,000.00
016100600100	BORNO GEOGRAPHIC INFORMATION SERVICE (BOGIS)	4,209,000,000.00	378,283,293.59	378,283,293.59	9.0%	3,830,716,706.41
016100700100	BORNO STATE AGENCY FOR THE COORDINATION OF SUSTAINABLE DEVELOPMENT AND HUMANIT/	1,075,950,000.00	52,328,152.21	52,328,152.21	4.9%	1,023,621,847.79
016101000100	BORNO STATE GUIDANCE AND COUNSELLING BOARD	732,100,000.00	27,958,662.58	27,958,662.58	3.8%	704,141,337.42
016101100100	LAGOS LIAISON OFFICE	1,100,000.00	-	-	0.0%	1,100,000.00
016102100200	ABUJA LIAISON OFFICE	484,000,000.00	5,390,499.00	5,390,499.00	1.1%	478,609,501.00
016102100300	KADUNA LIAISON OFFICE	1,100,000.00	-	-	0.0%	1,100,000.00
016102100400	KANO LIAISON OFFICE	1,100,000.00	-	-	0.0%	1,100,000.00
016103300100	BORNO STATE AGENCY FOR THE CONTROL OF HIV/AIDS & MALARIA (BOSACAM)	4,460,000.00	-	-	0.0%	4,460,000.00
016103500100	BORNO STATE PENSIONS DEPARTMENT	50,600,000.00	400,134.40	400,134.40	0.8%	50,199,865.60
016103700100	BORNO STATE PILGRIMS WELFARE BOARD	3,063,219,000.00	42,019,061.84	42,019,061.84	1.4%	3,021,199,938.16
016110100100	BORNO STATE SECURITY TRUST FUND (STF)	16,740,000,000.00	1,123,852,045.22	1,123,852,045.22	6.7%	15,616,147,954.78
016100800100	BORNO STATE DEPARTMENT OF MONITORING & EVALUATION (M&E)	552,025,000.00	25,569,497.46	25,569,497.46	4.6%	526,455,502.54
016100900100	BORNO STATE DEPARTMENT OF SPECIAL PROJECTS	5,048,816,000.00	757,899,494.88	757,899,494.88	15.0%	4,290,916,505.12
01620000000	MINISTRY OF INTER-GOVERNMENTAL AFFAIRS AND SPECIAL DUTIES	8,382,423,000.00	22,145,477.87	22,145,477.87	0.3%	8,360,277,522.13
016200100100	MINISTRY OF INTER-GOVERNMENTAL AFFAIRS AND SPECIAL DUTIES	7,734,123,000.00	22,145,477.87	22,145,477.87	0.3%	7,711,977,522.13
016213200101	BORNO STATE COMMUNITY & SOCIAL DEVELOPMENT AGENCY (BOCSDA)	648,300,000.00	-	-	0.0%	648,300,000.00
011200000000	BORNO STATE HOUSE ASSEMBLY	12,953,633,000.00	493,247,400.83	493,247,400.83	3.8%	12,460,385,599.17
011200300100	BORNO STATE HOUSE ASSEMBLY	12,616,678,000.00	483,896,246.57	483,896,246.57	3.8%	12,132,781,753.43
011200400100	BORNO STATE HOUSE OF ASSEMBLY SERVICE COMMISSION	336,955,000.00	9,351,154.26	9,351,154.26	2.8%	327,603,845.74
012300000000	MINISTRY OF INFORMATION AND INTERNAL SECURITY	15,768,550,000.00	722,445,256.48	722,445,256.48	4.6%	15,046,104,743.52
012300100100	MINISTRY OF INFORMATION AND INTERNAL SECURITY	10,418,450,000.00	609,745,566.24	609,745,566.24	5.9%	9,808,704,433.76
012300400100	BORNO RADIO TELEVISION CORPORATION (BRTV)	5,022,000,000.00	112,699,690.24	112,699,690.24	2.2%	4,909,300,309.76
012305700100	BORNO STATE COUNCIL FOR ARTS AND CULTURE	328,100,000.00	-	-	0.0%	328,100,000.00
012500000000	BORNO STATE HEAD OF SERVICE (HOS)	2,408,471,000.00	248,985,335.98	248,985,335.98	10.3%	2,159,485,664.02
012500100100	BORNO STATE HEAD OF SERVICE (HOS)	2,388,471,000.00	247,505,112.48	247,505,112.48	10.4%	2,140,965,887.52
012500500100	BORNO STATE ESTABLISHMENT AND SERVICE MATTERS	20,000,000.00	1,480,223.50	1,480,223.50	7.4%	18,519,776.50
01400000000	BORNO STATE OFFICE OF THE AUDITOR GENERAL	863,895,000.00	167,934,172.79	167,934,172.79	19.4%	695,960,827.21
014000100100	BORNO STATE OFFICE OF THE STATE AUDITOR GENERAL	321,000,000.00	51,951,868.63	51,951,868.63	16.2%	269,048,131.37
014000200100	BORNO STATE OFFICE OF THE LOCAL GOVERNMENT AUDITOR GENERAL	527,495,000.00	115,982,304.16	115,982,304.16	22.0%	411,512,695.84
014000300100	BORNO STATE AUDIT SERVICE COMMISSION	15,400,000.00	-	-	0.0%	15,400,000.00
01470000000	BORNO STATE CIVIL SERVICE COMMISSION	122,000,000.00	5,678,392.00	5,678,392.00	4.7%	116,321,608.00
014700100100	BORNO STATE CIVIL SERVICE COMMISSION	122,000,000.00	5,678,392.00	5,678,392.00	4.7%	116,321,608.00
014800000000	BORNO STATE INDEPENDENT ELECTORAL COMMISSION	798,511,000.00	27,927,561.35	27,927,561.35	3.5%	770,583,438.65
014800100100	BORNO STATE INDEPENDENT ELECTORAL COMMISSION	798,511,000.00	27,927,561.35	27,927,561.35	3.5%	770,583,438.65

Code	Adminstrative Unit	2025 Original Budget	2025 Q1 Performance	2025 Performance Year to Date (Q1)	% Performance Year to Date against 2025 Original Budget	Balance (against Original Budget)
014900000000	BORNO STATE LOCAL GOVERNMENT SERVICE COMMISSION	637,160,000.00	100,767,669.10	100,767,669.10	15.8%	536,392,330.90
014900100100	BORNO STATE LOCAL GOVERNMENT SERVICE COMMISSION	481,600,000.00	95,888,300.10	95,888,300.10	19.9%	385,711,699.90
014900200100	BORNO STATE LOCAL GOVERNMENT STAFF PENSIONS BOARD	155,560,000.00	4,879,369.00	4,879,369.00	3.1%	150,680,631.00
020000000000	ECONOMIC SECTOR	236,931,058,000.00	53,372,723,633.57	53,372,723,633.57	22.5%	183,558,334,366.44
021500000000	MINISTRY OF AGRICULTURE AND NATURAL RESOURCES	19,770,124,000.00	4,321,566,331.30	4,321,566,331.30	21.9%	15,448,557,668.70
021500100100	MINISTRY OF AGRICULTURE AND NATURAL RESOURCES	18,292,500,000.00	4,306,537,599.52	4,306,537,599.52	23.5%	13,985,962,400.48
021510200100	BORNO STATE AGRICULTURAL DEVELOPMENT PROGRAMME (BOSADP)	183,985,000.00	10,943,223.03	10,943,223.03	5.9%	173,041,776.97
021511000100	BORNO STATE FERTILIZER COMPANY	1,605,000.00	100.00	100.00	0.0%	1,604,900.00
021511100100	BORNO STATE AGRICULTURAL MECHANIZATION AUTHORITY	1,292,034,000.00	4,085,408.75	4,085,408.75	0.3%	1,287,948,591.25
026500000000	MINISTRY OF LIVESTOCK AND FISHERIES DEVELOPMENT	8,661,000,000.00	96,673,950.74	96,673,950.74	1.1%	8,564,326,049.26
026500100100	MINISTRY OF LIVESTOCK AND FISHERIES DEVELOPMENT	4,693,000,000.00	96,673,950.74	96,673,950.74	2.1%	4,596,326,049.26
026500200100	BORNO STATE LIVESTOCK MANAGEMENT AGENCY (BOLMA)	3,968,000,000.00	-	-	0.0%	3,968,000,000.00
022000000000	MINISTRY OF FINANCE AND ECONOMIC DEVELOPMENT	62,289,242,000.00	13,812,409,059.90	13,812,409,059.90	22.2%	48,476,832,940.11
022000100100	MINISTRY OF FINANCE AND ECONOMIC DEVELOPMENT	34,000,893,000.00	4,246,252,137.90	4,246,252,137.90	12.5%	29,754,640,862.11
022000200100	BORNO STATE DEBT MANAGEMENT OFFICE (DMO)	94,000,000.00	16,735,073.80	16,735,073.80	17.8%	77,264,926.20
022000700100	BORNO STATE OFFICE OF THE ACCOUNTANT GENERAL (AGBOS)	26,844,220,000.00	9,427,737,802.02	9,427,737,802.02	35.1%	17,416,482,197.98
022000800100	BORNO STATE INTERNAL REVENUE SERVICE (BIRS)	1,350,129,000.00	121,684,046.18	121,684,046.18	9.0%	1,228,444,953.82
023800000000	MINISTRY OF BUDGET AND PLANNING	16,171,550,000.00	561,221,596.98	561,221,596.98	3.5%	15,610,328,403.02
023800100100	MINISTRY OF BUDGET AND PLANNING	5,995,050,000.00	560,718,237.71	560,718,237.71	9.4%	5,434,331,762.29
023800200100	BORNO STATE BUREAU OF STATISTICS	176,500,000.00	503,359.27	503,359.27	0.3%	175,996,640.73
023800500100	SEVICE WIDE VOTE	10,000,000,000.00	-	-	0.0%	10,000,000,000.00
022200000000	MINISTRY OF TRADE, INVESTMENT AND TOURISM	18,366,920,000.00	1,038,487,024.65	1,038,487,024.65	5.7%	17,328,432,975.35
022200100100	MINISTRY OF TRADE, INVESTMENT AND TOURISM	15,366,909,000.00	951,390,511.02	951,390,511.02	6.2%	14,415,518,488.98
022201000100	BORNO STATE INVESTMENT PROMOTION AGENCY (BOSIPA)	965,000,000.00	-	-	0.0%	965,000,000.00
022201800100	BORNO INVESTMENT COMPANY LTD	233,928,000.00	24,444,845.00	24,444,845.00	10.4%	209,483,155.00
022205100100	BORNO STATE MINING COMPANY LIMITED	1,176,272,000.00	-	-	0.0%	1,176,272,000.00
022205200100	BORNO STATE HOTELS	201,766,000.00	2,786,542.00	2,786,542.00	1.4%	198,979,458.00
022205400100	BORNO MONDAY MARKET COMPANY LIMITED	233,705,000.00	47,731,219.75	47,731,219.75	20.4%	185,973,780.25
022205400200	BORNO KANO MOTOR PARK AND MARKET	50,900,000.00	235,678.00	235,678.00	0.5%	50,664,322.00
022205600100	BORNO MAIDUGURI INTERNATIONAL HOTEL	5,000,000.00	-	-	0.0%	5,000,000.00
022205700100	BORNO STATE PLASTIC COMPANY (BOPLAS)	57,000,000.00	-	-	0.0%	57,000,000.00
022205900100	BORNO STATE WIRE AND NAIL COMPANY	10,229,000.00	371,506.50	371,506.50	3.6%	9,857,493.50
022206000100	BORNO STATE NEITAL NIGERIA LIMITED	38,541,000.00	7,955,437.13	7,955,437.13	20.6%	30,585,562.87
022206100100	BORNO STATE SUPPLY COMPANY (BOSCO)	27,670,000.00	3,571,285.25	3,571,285.25	12.9%	24,098,714.75
022900000000	MINISTRY OF TRANSPORT AND ENERGY	18,373,146,000.00	3,489,148,582.65	3,489,148,582.65	19.0%	14,883,997,417.35
022900100100	MINISTRY OF TRANSPORT AND ENERGY	11,579,540,000.00	3,157,775,786.85	3,157,775,786.85	27.3%	8,421,764,213.15
022905300100	BORNO STATE EXPRESS TRANSPORT CORPORATION	1,998,288,000.00	112,297,809.24	112,297,809.24	5.6%	1,885,990,190.76
022905500100	BORNO STATE TRAFFIC MANAGEMENT AGENCY (BOTMA)	859,859,000.00	29,663,632.38	29,663,632.38	3.4%	830,195,367.62
022905700100	BORNO STATE RURAL ELECTRIFICATION BOARD (REB)	3,935,459,000.00	189,411,354.18	189,411,354.18	4.8%	3,746,047,645.82
023400000000	MINISTRY OF WORKS AND HOUSING	57,644,316,000.00	25,630,690,399.38	25,630,690,399.38	44.5%	32,013,625,600.62
023400100100	MINISTRY OF WORKS AND HOUSING	42,196,875,000.00	20,444,417,166.53	20,444,417,166.53	48.5%	21,752,457,833.47
023400400100	BORNO STATE ROAD MAINTENANCE AGENCY (BORMA)	14,997,285,000.00	5,175,728,418.50	5,175,728,418.50	34.5%	9,821,556,581.50
023400700100	BORNO STATE HOUSING CORPORATION	450,156,000.00	10,544,814.35	10,544,814.35	2.3%	439,611,185.65
025200000000	MINISTRY OF WATER RESOURCES	13,628,023,000.00	1,113,347,670.00	1,113,347,670.00	8.2%	12,514,675,330.00
025200100100	MINISTRY OF WATER RESOURCES	9,477,696,000.00	951,072,903.87	951,072,903.87	10.0%	8,526,623,096.13
025210300100	BORNO STATE RURAL WATER SUPPLY AND SANITATION AGENCY (RUWASSA)	4,150,327,000.00	162,274,766.13	162,274,766.13	3.9%	3,988,052,233.87

Code	Adminstrative Unit	2025 Original Budget	2025 Q1 Performance	2025 Performance Year to Date (Q1)	% Performance Year to Date against 2025 Original Budget	Balance (against Original Budget)
025600000000	MINISTRY OF RECONSTRUCTION, REHABILITATION AND RESETTLEMENT (MRRR)	22,026,737,000.00	3,309,179,017.97	3,309,179,017.97	15.0%	18,717,557,982.03
025600100100	MINISTRY OF RECONSTRUCTION, REHABILITATION AND RESETTLEMENT (MRRR)	22,026,737,000.00	3,309,179,017.97	3,309,179,017.97	15.0%	18,717,557,982.03
03000000000	LAW & JUSTICE SECTOR	5,617,284,000.00	837,334,408.58	837,334,408.58	14.9%	4,779,949,591.42
031800000000	BORNO STATE JUDICIAL SERVICE COMMISSION	2,098,283,000.00	528,458,620.39	528,458,620.39	25.2%	1,569,824,379.61
031801100100	BORNO STATE JUDICIAL SERVICE COMMISSION	61,957,000.00	23,542,443.73	23,542,443.73	38.0%	38,414,556.27
031805100100	BORNO STATE HIGH COURT OF JUSTICE	1,687,000,000.00	437,736,856.16	437,736,856.16	25.9%	1,249,263,143.84
031805300100	BORNO STATE SHARIA COURT OF APPEAL	173,400,000.00	27,824,567.18	27,824,567.18	16.0%	145,575,432.82
031805400100	BORNO STATE AREA COURT	175,926,000.00	39,354,753.32	39,354,753.32	22.4%	136,571,246.68
032600000000	MINISTRY OF JUSTICE	3,519,001,000.00	308,875,788.19	308,875,788.19	8.8%	3,210,125,211.81
032600100100	MINISTRY OF JUSTICE	3,482,360,000.00	306,909,674.45	306,909,674.45	8.8%	3,175,450,325.55
032600200100	BORNO STATE ADVISORY COUNCIL ON PREROGATIVE OF MERCY	25,400,000.00	1,865,360.14	1,865,360.14	7.3%	23,534,639.86
032600700100	BORNO STATE HIGHER ISLAMIC SCHOOL	11,241,000.00	100,753.60	100,753.60	0.9%	11,140,246.40
05000000000	SOCIAL SECTOR	240,614,999,000.00	18,976,980,225.95	18,976,980,225.95	7.9%	221,638,018,774.05
051400000000	MINISTRY OF WOMEN AFFAIRS AND SOCIAL DEVELOPMENT	9,677,109,000.00	521,265,519.77	521,265,519.77	5.4%	9,155,843,480.23
051400100100	MINISTRY OF WOMEN AFFAIRS AND SOCIAL DEVELOPMENT	9,677,109,000.00	521,265,519.77	521,265,519.77	5.4%	9,155,843,480.23
051700000000	MINISTRY OF EDUCATION, SCIENCE, TECHNOLOGY AND INNOVATION	74,620,429,000.00	6,982,890,861.33	6,982,890,861.33	9.4%	67,637,538,138.67
051700100100	MINISTRY OF EDUCATION, SCIENCE, TECHNOLOGY AND INNOVATION	19,912,254,000.00	2,079,472,929.44	2,079,472,929.44	10.4%	17,832,781,070.56
051700300100	BORNO STATE UNIVERSAL BASIC EDUCATION BOARD	11,760,675,000.00	334,030,997.34	334,030,997.34	2.8%	11,426,644,002.66
051700800100	BORNO STATE LIBRARY BOARD	70,826,000.00	13,000,752.00	13,000,752.00	18.4%	57,825,248.00
051701000100	BORNO STATE AGENCY FOR MASS LITERACY	210,089,000.00	46,567,343.02	46,567,343.02	22.2%	163,521,656.98
051701100100	BORNO STATE NOMADIC EDUCATION BOARD	4,100,000.00	200,171.10	200,171.10	4.9%	3,899,828.90
051705400100	BORNO STATE SECONDARY SCHOOLS EDUCATION BOARD	4,049,000,000.00	1,296,931,661.61	1,296,931,661.61	32.0%	2,752,068,338.39
051706500100	BORNO STATE EDUCATION TRUST FUND (ETF)	3,557,959,000.00	266,540,062.67	266,540,062.67	7.5%	3,291,418,937.33
051706600100	BORNO STATE ARABIC AND SANGAYA EDUCATION BOARD (BOSASEB)	1,528,752,000.00	176,919,940.72	176,919,940.72	11.6%	1,351,832,059.28
051706700100	BORNO STATE RAMAT POLYTECHNIC MAIDUGURI	4,619,015,000.00	975,513,537.60	975,513,537.60	21.1%	3,643,501,462.40
051706900100	BORNO STATE COLLEGE OF EDUCATION WAKA - BIU	2,073,397,000.00	174,319,823.57	174,319,823.57	8.4%	1,899,077,176.43
051705500100	BORNO STATE UMAR IBN IBRAHIM EL-KANEMI COLLEGE OF EDUCATION SCIENCE AND TECHNILOG	1,945,467,000.00	171,815,865.41	171,815,865.41	8.8%	1,773,651,134.59
051705600100	BORNO STATE SIR KASHIM IBRAHIM UNIVERSITY (BSKIU)	6,325,075,000.00	679,481,586.11	679,481,586.11	10.7%	5,645,593,413.89
051705700100	BORNO STATE SCHOLARSHIPS BOARD	9,831,789,000.00	267,763,874.97	267,763,874.97	2.7%	9,564,025,125.03
051705800100	BORNO STATE INFORMATION AND COMMUNICATION TECHNOLOGY DEVELOPMENT AGENCY (BICTI	3,805,287,000.00	22,051,820.67	22,051,820.67	0.6%	3,783,235,179.33
051705900100	BORNO STATE ABBA ASHIGAR COLLEGE OF BUSINESS AND ADMINITRATIVE STUDIES KONDUGA	1,190,077,000.00	43,245,121.98	43,245,121.98	3.6%	1,146,831,878.02
051707400100	BORNO STATE MOHAMET LAWAN COLLEGE OF AGRICULTURE	1,964,985,000.00	242,156,849.49	242,156,849.49	12.3%	1,722,828,150.51
051707500100	BORNO STATE MOHAMMED GONI COLLEGE OF HEIGHE & ISLAMIC STUDIES	1,771,682,000.00	192,878,523.63	192,878,523.63	10.9%	1,578,803,476.37
052100000000	MINISTRY OF HEALTH AND HUMAN SERVICES	92,181,347,000.00	8,042,259,539.52	8,042,259,539.52	8.7%	84,139,087,460.48
052100100100	MINISTRY OF HEALTH AND HUMAN SERVICES	25,368,674,000.00	3,804,351,681.43	3,804,351,681.43	15.0%	21,564,322,318.57
052100200100	BORNO STATE CONTRIBUTORY HEALTH CARE MANAGEMENT AGENCY	2,384,672,000.00	232,218,208.03	232,218,208.03	9.7%	2,152,453,791.97
052100200100	BORNO STATE PRIMARY HEALTHCARE DEVELOPMENT BOARD (BSPHCDB)	13,615,280,000.00	928,386,382.96	928,386,382.96	6.8%	12,686,893,617.04
052110200100	BORNO STATE HOSPITALS MANAGEMENT BOARD (HMB)	22,883,145,000.00	1,655,815,653.98	1,655,815,653.98	7.2%	21,227,329,346.02
052110200100	BORNO STATE COLLEGES OF NURSING SCIENCES	1,884,000,000.00	28,828,041.26	28,828,041.26	1.5%	1,855,171,958.74
052110600100	BORNO STATE COLLEGE OF HEALTH TECHNOLOGY	321,325,000.00	38,377,334.98	38,377,334.98	11.9%	282,947,665.02
052100800100	BORNO STATE COLLEGE OF HEALTH FECHNOLOGY BORNO STATE UNIVERSITY TEACHING HOSPITAL (BSUTH)	23,224,576,000.00	1,354,282,236.88	1,354,282,236.88	5.8%	21,870,293,763.12
052100900100	BORNO STATE DRUGS AND MEDICAL CONSUMABLES MANAGEMENT AGENCY (BODMA)	2,499,675,000.00	1,554,202,250.00	1,554,202,250.00	0.0%	2,499,675,000.00
053500000000	MINISTRY OF ENVIRONMENT	22,426,848,000.00	405,832,777.86	405,832,777.86	1.8%	22,021,015,222.14
053500100100	MINISTRY OF ENVIRONMENT	18,714,278,000.00	170,194,862.64	170,194,862.64	0.9%	18,544,083,137.36
053501600100	BORNO STATE ENVIRONMENTAL PROTECTION AGENCY (BOSEPA)	1,778,830,000.00	193,245,257.92	193,245,257.92	10.9%	1,585,584,742.08
053505500100	BORNO STATE AGENCY FOR GREAT GREEN WALL	1,892,300,000.00	42,392,657.30	42,392,657.30	2.2%	1,849,907,342.70
0535055600100	BORNO STATE AGENCITION GREAT GREEN WALL	21,440,000.00	-	-	0.0%	21,440,000.00
053505900100	BORNO STATE WATER-SHED MANAGEMENT AGENCY	21,440,000.00		-	0.0%	20,000,000.00
053505900100	MINISTRY OF YOUTH, SPORTS & POVERTY ALLEVIATION	17,007,270,000.00	1,765,629,291.93	1,765,629,291.93	10.4%	15,241,640,708.07
053900100100	MINISTRY OF YOUTH, SPORTS & POVERTY ALLEVIATION	9,482,373,000.00	1,750,325,037.50	1,750,325,037.50	18.5%	7,732,047,962.50
053905100100	BORNO STATE SPORTS COUNCIL	150,796,000.00	12,884,820.30	12,884,820.30	8.5%	137,911,179.70
053905400100	BORNO STATE EL-KANEMI WARRIORS FOOTBALL CLUB	7,901,000.00	2,419,434.13	2,419,434.13	30.6%	5,481,565.87
053905400100	BORNO STATE SOCIAL INVESTMENT MANAGEMENT PROGRAMME	7,366,200,000.00	2,713,737.13	2,713,737.13	0.0%	7,366,200,000.00
055905700100 055100000000	MINISTRY FOR LOCAL GOVERNMENT AND EMIRATE AFFAIRS	15,972,851,000.00	36,463,754.06	36,463,754.06	0.0%	15,936,387,245.94
055100100100	MINISTRY FOR LOCAL GOVERNMENT AND EMIRATE AFFAIRS	15,972,851,000.00	36,463,754.06	36,463,754.06	0.2%	15,936,387,245.94
056400000000	MINISTRY OF RELIGIOUS AFFAIRS	8,729,145,000.00	1,222,638,481.48	1,222,638,481.48	14.0%	7,506,506,518.52
056400100100	MINISTRY OF RELIGIOUS AFFAIRS MINISTRY OF RELIGIOUS AFFAIRS	8,710,045,000.00	1,222,638,481.48	1,221,681,738.48	14.0%	7,488,363,261.52
056400100100	BORNO STATE ISLAMIC PREACHING BOARD	11,500,000.00	956,743.00	956,743.00	8.3%	10,543,257.00
	DUNINU STATE ISLAMIC FREACHING DUARD	11,500,000.00	950,743.00	930,743.00		
056400300100	BORNO STATE COUNCIL OF ULAMAS	3,500,000.00	-		0.0%	3,500,000.00

Table 5: Personnel Expenditure by Administrative Classification

Borno State Government Budget Performance Report 2025 Q1 - Personnel Expenditure by Administrative Classification

Code	Adminstrative Unit	2025 Original Budget	2025 Q1 Performance	2025 Performance Year to Date (Q1)	% Performance Year to Date against 2025 Original Budget	Balance (against Original Budget)
	Total Personnel Expenditure	67,865,524,000.00	16,437,021,816.43	16,437,021,816.43	<u>24.2%</u>	51,428,502,183.57
01000000000	ADMINISTRATION SECTOR	7,278,463,000.00	838,324,574.81	838,324,574.81	11.5%	6,440,138,425.19
011100000000	GOVERNOR'S OFFICE	1,013,633,000.00	184,821,997.14	184,821,997.14	18.2%	828,811,002.86
011100100100	GOVERNMENT HOUSE	920,633,000.00	171,321,633.14	171,321,633.14	18.6%	749,311,366.86
011100800100	BORNO STATE EMERGENCY MANAGEMENT AGENCY (SEMA)	68,000,000.00	12,050,364.00	12,050,364.00	17.7%	55,949,636.00
011101000100	BORNO STATE BUREAU OF PUBLIC PROCUREMENT (BPP)	25,000,000.00	1,450,000.00	1,450,000.00	5.8%	23,550,000.00
016100000000	SECRETARY TO THE STATE GOVERNMENT (SSG)	3,239,929,000.00	251,513,577.15	251,513,577.15	7.8%	2,988,415,422.85
016100100100	SECRETARY TO THE STATE GOVERNMENT (SSG)	2,600,000,000.00	183,954,256.16	183,954,256.16	7.1%	2,416,045,743.84
016100500100	BORNO STATE URBAN PLANNING & DEVELOPMENT BOARD (BSUPDB)	30,000,000.00	-	-	0.0%	30,000,000.00
016100600100	BORNO GEOGRAPHIC INFORMATION SERVICE (BOGIS)	229,500,000.00	48,260,613.99	48,260,613.99	21.0%	181,239,386.01
016100700100	BORNO STATE AGENCY FOR THE COORDINATION OF SUSTAINABLE DEVELOPMENT AND HUMANITA	17,000,000.00	2,700,000.00	2,700,000.00	15.9%	14,300,000.00
016101000100	BORNO STATE GUIDANCE AND COUNSELLING BOARD	50,000,000.00	2,725,222.00	2,725,222.00	5.5%	47,274,778.00
016102100200	ABUJA LIAISON OFFICE	84,000,000.00	5,390,499.00	5,390,499.00	6.4%	78,609,501.00
016103300100	BORNO STATE AGENCY FOR THE CONTROL OF HIV/AIDS & MALARIA (BOSACAM)	960,000.00	-	-	0.0%	960,000.00
016103500100	BORNO STATE PENSIONS DEPARTMENT	5,600,000.00	90,000.00	90,000.00	1.6%	5,510,000.00
016103700100	BORNO STATE PILGRIMS WELFARE BOARD	155,869,000.00	2,967,986.00	2,967,986.00	1.9%	152,901,014.00
016110100100	BORNO STATE SECURITY TRUST FUND (STF)	40,000,000.00	4,015,000.00	4,015,000.00	10.0%	35,985,000.00
016100800100	BORNO STATE DEPARTMENT OF MONITORING & EVALUATION (M&E)	12,000,000.00	770,000.00	770,000.00	6.4%	11,230,000.00
016100900100	BORNO STATE DEPARTMENT OF SPECIAL PROJECTS	15,000,000.00	640,000.00	640,000.00	4.3%	14,360,000.00
016200000000	MINISTRY OF INTER-GOVERNMENTAL AFFAIRS AND SPECIAL DUTIES	12,000,000.00	1,178,588.00	1,178,588.00	9.8%	10,821,412.00
016200100100	MINISTRY OF INTER-GOVERNMENTAL AFFAIRS AND SPECIAL DUTIES	12,000,000.00	1,178,588.00	1,178,588.00	9.8%	10,821,412.00
011200000000	BORNO STATE HOUSE ASSEMBLY	378,398,000.00	28,341,968.90	28,341,968.90	7.5%	350,056,031.10
011200300100	BORNO STATE HOUSE ASSEMBLY	335,678,000.00	20,932,095.90	20,932,095.90	6.2%	314,745,904.10
011200400100	BORNO STATE HOUSE OF ASSEMBLY SERVICE COMMISSION	42,720,000.00	7,409,873.00	7,409,873.00	17.3%	35,310,127.00
012300000000	MINISTRY OF INFORMATION AND INTERNAL SECURITY	992,000,000.00	190,545,903.15	190,545,903.15	19.2%	801,454,096.85
012300100100	MINISTRY OF INFORMATION AND INTERNAL SECURITY	533,000,000.00	79,335,703.70	79,335,703.70	14.9%	453,664,296.30
012300400100	BORNO RADIO TELEVISION CORPORATION (BRTV)	459,000,000.00	111,210,199.45	111,210,199.45	24.2%	347,789,800.55
012500000000	BORNO STATE HEAD OF SERVICE (HOS)	1,147,235,000.00	85,058,034.47	85,058,034.47	7.4%	1,062,176,965.53
012500100100	BORNO STATE HEAD OF SERVICE (HOS)	1,147,235,000.00	85,058,034.47	85,058,034.47	7.4%	1,062,176,965.53
014000000000	BORNO STATE OFFICE OF THE AUDITOR GENERAL	241,000,000.00	71,734,312.00	71,734,312.00	29.8%	169,265,688.00
014000100100	BORNO STATE OFFICE OF THE STATE AUDITOR GENERAL	134,000,000.00	50,271,796.00	50,271,796.00	37.5%	83,728,204.00
014000200100	BORNO STATE OFFICE OF THE LOCAL GOVERNMENT AUDITOR GENERAL	105,000,000.00	21,462,516.00	21,462,516.00	20.4%	83,537,484.00
014000300100	BORNO STATE AUDIT SERVICE COMMISSION	2,000,000.00	-	-	0.0%	2,000,000.00
014700000000	BORNO STATE CIVIL SERVICE COMMISSION	72,000,000.00	5,678,392.00	5,678,392.00	7.9%	66,321,608.00
014700100100	BORNO STATE CIVIL SERVICE COMMISSION	72,000,000.00	5,678,392.00	5,678,392.00	7.9%	66,321,608.00
014800000000	BORNO STATE INDEPENDENT ELECTORAL COMMISSION	22,708,000.00	576,000.00	576,000.00	2.5%	22,132,000.00
014800100100	BORNO STATE INDEPENDENT ELECTORAL COMMISSION	22,708,000.00	576,000.00	576,000.00	2.5%	22,132,000.00
014900000000	BORNO STATE LOCAL GOVERNMENT SERVICE COMMISSION	159,560,000.00	18,875,802.00	18,875,802.00	11.8%	140,684,198.00
014900100100	BORNO STATE LOCAL GOVERNMENT SERVICE COMMISSION	80,000,000.00	14,996,500.00	14,996,500.00	18.7%	65,003,500.00
014900200100	BORNO STATE LOCAL GOVERNMENT STAFF PENSIONS BOARD	79,560,000.00	3,879,302.00	3,879,302.00	4.9%	75,680,698.00
020000000000	ECONOMIC SECTOR	30,130,979,000.00	10,250,832,924.29	10,250,832,924.29	34.0%	19,880,146,075.71
021500000000	MINISTRY OF AGRICULTURE AND NATURAL RESOURCES	345,489,000.00	100,429,787.64	100,429,787.64	29.1%	245,059,212.36
021500100100	MINISTRY OF AGRICULTURE AND NATURAL RESOURCES	265,000,000.00	86,251,713.61	86,251,713.61	32.5%	178,748,286.39
021510200100	BORNO STATE AGRICULTURAL DEVELOPMENT PROGRAMME (BOSADP)	53,250,000.00	10,093,173.03	10,093,173.03	19.0%	43,156,826.97
021511000100	BORNO STATE FERTILIZER COMPANY	105,000.00	-	-	0.0%	105,000.00
021511100100	BORNO STATE AGRICULTURAL MECHANIZATION AUTHORITY	27,134,000.00	4,084,901.00	4,084,901.00	15.1%	23,049,099.00
026500000000	MINISTRY OF LIVESTOCK AND FISHERIES DEVELOPMENT	30,000,000.00	1,310,000.00	1,310,000.00	4.4%	28,690,000.00
026500100100	MINISTRY OF LIVESTOCK AND FISHERIES DEVELOPMENT	15,000,000.00	1,310,000.00	1,310,000.00	8.7%	13,690,000.00
026500200100	BORNO STATE LIVESTOCK MANAGEMENT AGENCY (BOLMA)	15,000,000.00	-	-	0.0%	15,000,000.00
02200000000	MINISTRY OF FINANCE AND ECONOMIC DEVELOPMENT	27,612,551,000.00	9,635,695,596.83	9,635,695,596.83	34.9%	17,976,855,403.17
022000100100	MINISTRY OF FINANCE AND ECONOMIC DEVELOPMENT	1,267,422,000.00	213,067,527.40	213,067,527.40	16.8%	1,054,354,472.60
022000200100	BORNO STATE DEBT MANAGEMENT OFFICE (DMO)	5,000,000.00	2,480,000.00	2,480,000.00	49.6%	2,520,000.00

Borno State Government Budget Performance Report 2025 Q1 - Personnel Expenditure by Administrative Classification

Code	Adminstrative Unit	2025 Original Budget	2025 Q1 Performance	2025 Performance Year to Date (Q1)	% Performance Year to Date against 2025 Original Budget	Balance (against Original Budget)
022000700100	BORNO STATE OFFICE OF THE ACCOUNTANT GENERAL (AGBOS)	26,000,000,000.00	9,398,176,061.99	9,398,176,061.99	36.1%	16,601,823,938.01
022000800100	BORNO STATE INTERNAL REVENUE SERVICE (BIRS)	340,129,000.00	21,972,007.44	21,972,007.44	6.5%	318,156,992.56
023800000000	MINISTRY OF BUDGET AND PLANNING	4,000,000.00	90,000.00	90,000.00	2.3%	3,910,000.00
023800200100	BORNO STATE BUREAU OF STATISTICS	4,000,000.00	90,000.00	90,000.00	2.3%	3,910,000.00
022200000000	MINISTRY OF TRADE, INVESTMENT AND TOURISM	380,823,000.00	84,357,751.97	84,357,751.97	22.2%	296,465,248.03
022200100100	MINISTRY OF TRADE, INVESTMENT AND TOURISM	63,679,000.00	10,073,869.50	10,073,869.50	15.8%	53,605,130.50
022201800100	BORNO INVESTMENT COMPANY LTD	76,928,000.00	24,444,845.00	24,444,845.00	31.8%	52,483,155.00
022205100100	BORNO STATE MINING COMPANY LIMITED	9,950,000.00	-	-	0.0%	9,950,000.00
022205200100	BORNO STATE HOTELS	12,731,000.00	2,786,542.00	2,786,542.00	21.9%	9,944,458.00
022205400100	BORNO MONDAY MARKET COMPANY LIMITED	162,885,000.00	35,149,194.59	35,149,194.59	21.6%	127,735,805.41
022205400200	BORNO KANO MOTOR PARK AND MARKET	1,800,000.00	235,678.00	235,678.00	13.1%	1,564,322.00
022205900100	BORNO STATE WIRE AND NAIL COMPANY	7,429,000.00	321,391.00	321,391.00	4.3%	7,107,609.00
022206000100	BORNO STATE NEITAL NIGERIA LIMITED	22,541,000.00	7,855,071.88	7,855,071.88	34.8%	14,685,928.12
022206100100	BORNO STATE SUPPLY COMPANY (BOSCO)	22,880,000.00	3,491,160.00	3,491,160.00	15.3%	19,388,840.00
022900000000	MINISTRY OF TRANSPORT AND ENERGY	629,302,000.00	94,973,359.12	94,973,359.12	15.1%	534,328,640.88
022900100100	MINISTRY OF TRANSPORT AND ENERGY	50,000,000.00	12,779,110.00	12,779,110.00	25.6%	37,220,890.00
022905300100	BORNO STATE EXPRESS TRANSPORT CORPORATION	196,824,000.00	41,909,626.12	41,909,626.12	21.3%	154,914,373.88
022905500100	BORNO STATE TRAFFIC MANAGEMENT AGENCY (BOTMA)	312,800,000.00	18,591,000.00	18,591,000.00	5.9%	294,209,000.00
022905700100	BORNO STATE RURAL ELECTRIFICATION BOARD (REB)	69,678,000.00	21,693,623.00	21,693,623.00	31.1%	47,984,377.00
023400000000	MINISTRY OF WORKS AND HOUSING	610,471,000.00	150,681,369.91	150,681,369.91	24.7%	459,789,630.09
023400100100	MINISTRY OF WORKS AND HOUSING	400,275,000.00	109,357,979.69	109,357,979.69	27.3%	290,917,020.31
023400400100	BORNO STATE ROAD MAINTENANCE AGENCY (BORMA)	125,500,000.00	33,736,746.00	33,736,746.00	26.9%	91,763,254.00
023400700100	BORNO STATE HOUSING CORPORATION	84,696,000.00	7,586,644.22	7,586,644.22	9.0%	77,109,355.78
025200000000	MINISTRY OF WATER RESOURCES	470,606,000.00	175,392,478.82	175,392,478.82	37.3%	295,213,521.18
025200100100	MINISTRY OF WATER RESOURCES	465,686,000.00	174,812,478.82	174,812,478.82	37.5%	290,873,521,18
025210300100	BORNO STATE RURAL WATER SUPPLY AND SANITATION AGENCY (RUWASSA)	4,920,000.00	580,000.00	580,000.00	11.8%	4,340,000.00
025600000000	MINISTRY OF RECONSTRUCTION, REHABILITATION AND RESETTLEMENT (MRRR)	47,737,000.00	7,902,580.00	7,902,580.00	16.6%	39,834,420.00
025600100100	MINISTRY OF RECONSTRUCTION, REHABILITATION AND RESETTLEMENT (MRRR)	47,737,000.00	7,902,580.00	7,902,580.00	16.6%	39,834,420.00
030000000000	LAW & JUSTICE SECTOR	1,983,793,000.00	327,253,385.16	327,253,385.16	16.5%	1,656,539,614.84
031800000000	BORNO STATE JUDICIAL SERVICE COMMISSION	1,048,333,000.00	277,871,277.60	277,871,277.60	26.5%	770,461,722.40
031801100100	BORNO STATE JUDICIAL SERVICE COMMISSION	60,457,000.00	23,457,389.98	23,457,389.98	38.8%	36,999,610.02
031805100100	BORNO STATE HIGH COURT OF JUSTICE	767,000,000.00	187,234,567.12	187,234,567.12	24.4%	579,765,432.88
031805300100	BORNO STATE SHARIA COURT OF APPEAL	70,000,000.00	27,824,567.18	27,824,567.18	39.7%	42,175,432.82
031805400100	BORNO STATE AREA COURT	150,876,000.00	39,354,753.32	39,354,753.32	26.1%	111.521.246.68
032600000000	MINISTRY OF JUSTICE	935,460,000.00	49,382,107.56	49,382,107.56	5.3%	886,077,892,44
032600100100	MINISTRY OF JUSTICE	915,360,000.00	47,616,873.56	47,616,873.56	5.2%	867,743,126.44
032600200100	BORNO STATE ADVISORY COUNCIL ON PREROGATIVE OF MERCY	20,100,000.00	1,765,234.00	1,765,234.00	8.8%	18,334,766.00
050000000000	SOCIAL SECTOR	28,472,289,000.00	5,020,610,932.17	5,020,610,932.17	17.6%	23,451,678,067.83
051400000000	MINISTRY OF WOMEN AFFAIRS AND SOCIAL DEVELOPMENT	76,318,000.00	15,776,306.84	15,776,306.84	20.7%	60,541,693.16
051400100100	MINISTRY OF WOMEN AFFAIRS AND SOCIAL DEVELOPMENT	76,318,000.00	15,776,306.84	15,776,306.84	20.7%	60,541,693.16
051700000000	MINISTRY OF EDUCATION, SCIENCE, TECHNOLOGY AND INNOVATION	10,382,324,000.00	2,826,637,123.99	2,826,637,123.99	27.2%	7,555,686,876.01
051700100100	MINISTRY OF EDUCATION, SCIENCE, TECHNOLOGY AND INNOVATION	309,474,000.00	83,252,394.33	83,252,394.33	26.9%	226,221,605.67
051700300100	BORNO STATE UNIVERSAL BASIC EDUCATION BOARD	81,675,000.00	32,843,544.00	32,843,544.00	40.2%	48,831,456.00
051700800100	BORNO STATE LIBRARY BOARD	46,826,000.00	13,000,752.00	13,000,752.00	27.8%	33,825,248.00
051701000100	BORNO STATE AGENCY FOR MASS LITERACY	135,089,000.00	46,482,177.64	46,482,177.64	34.4%	88,606,822.36
051705400100	BORNO STATE SECONDARY SCHOOLS EDUCATION BOARD	3,000,000,000.00	1,274,038,045.28	1,274,038,045.28	42.5%	1,725,961,954.72
051706500100	BORNO STATE EDUCATION TRUST FUND (ETF)	100,359,000.00	11,111,210.55	11,111,210.55	11.1%	89,247,789.45
051706600100	BORNO STATE ARABIC AND SANGAYA EDUCATION BOARD (BOSASEB)	5,485,000.00	345,876.00	345,876.00	6.3%	5,139,124.00

Borno State Government Budget Performance Report 2025 Q1 - Personnel Expenditure by Administrative Classification

Code	Adminstrative Unit	2025 Original Budget	2025 Q1 Performance	2025 Performance Year to Date (Q1)	% Performance Year to Date against 2025 Original Budget	Balance (against Original Budget)
051706700100	BORNO STATE RAMAT POLYTECHNIC MAIDUGURI	2,389,015,000.00	413,136,106.87	413,136,106.87	17.3%	1,975,878,893.13
051706900100	BORNO STATE COLLEGE OF EDUCATION WAKA - BIU	503,000,000.00	147,830,940.13	147,830,940.13	29.4%	355,169,059.87
051705500100	BORNO STATE UMAR IBN IBRAHIM EL-KANEMI COLLEGE OF EDUCATION SCIENCE AND TECHNILOG	589,867,000.00	166,861,163.64	166,861,163.64	28.3%	423,005,836.36
051705600100	BORNO STATE SIR KASHIM IBRAHIM UNIVERSITY (BSKIU)	1,935,075,000.00	313,370,901.99	313,370,901.99	16.2%	1,621,704,098.01
051705700100	BORNO STATE SCHOLARSHIPS BOARD	8,000,000.00	578,794.00	578,794.00	7.2%	7,421,206.00
051705800100	BORNO STATE INFORMATION AND COMMUNICATION TECHNOLOGY DEVELOPMENT AGENCY (BICTI	193,200,000.00	-	-	0.0%	193,200,000.00
051705900100	BORNO STATE ABBA ASHIGAR COLLEGE OF BUSINESS AND ADMINITRATIVE STUDIES KONDUGA	134,077,000.00	43,245,121.98	43,245,121.98	32.3%	90,831,878.02
051707400100	BORNO STATE MOHAMET LAWAN COLLEGE OF AGRICULTURE	307,315,000.00	89,278,182.55	89,278,182.55	29.1%	218,036,817.45
051707500100	BORNO STATE MOHAMMED GONI COLLEGE OF LEGAL & ISLAMIC STUDIES	643,867,000.00	191,261,913.03	191,261,913.03	29.7%	452,605,086.97
05210000000	MINISTRY OF HEALTH AND HUMAN SERVICES	15,662,310,000.00	1,775,293,744.46	1,775,293,744.46	11.3%	13,887,016,255.54
052100100100	MINISTRY OF HEALTH AND HUMAN SERVICES	703,749,000.00	181,045,283.21	181,045,283.21	25.7%	522,703,716.79
052100200100	BORNO STATE CONTRIBUTORY HEALTH CARE MANAGEMENT AGENCY	1,018,426,000.00	2,739,360.90	2,739,360.90	0.3%	1,015,686,639.10
052100300100	BORNO STATE PRIMARY HEALTHCARE DEVELOPMENT BOARD (BSPHCDB)	4,338,283,000.00	57,460,000.00	57,460,000.00	1.3%	4,280,823,000.00
052110200100	BORNO STATE HOSPITALS MANAGEMENT BOARD (HMB)	9,504,852,000.00	1,518,488,932.85	1,518,488,932.85	16.0%	7,986,363,067.15
052110400100	BORNO STATE COLLEGES OF NURSING SCIENCES	50,000,000.00	5,150,500.00	5,150,500.00	10.3%	44,849,500.00
052110600100	BORNO STATE COLLEGE OF HEALTH TECHNOLOGY	32,000,000.00	10,409,667.50	10,409,667.50	32.5%	21,590,332.50
052100900100	BORNO STATE DRUGS AND MEDICAL CONSUMABLES MANAGEMENT AGENCY (BODMA)	15,000,000.00	-	-	0.0%	15,000,000.00
05350000000	MINISTRY OF ENVIRONMENT	1,286,869,000.00	250,558,041.57	250,558,041.57	19.5%	1,036,310,958.43
053500100100	MINISTRY OF ENVIRONMENT	233,887,000.00	78,297,338.14	78,297,338.14	33.5%	155,589,661.86
053501600100	BORNO STATE ENVIRONMENTAL PROTECTION AGENCY (BOSEPA)	1,037,682,000.00	172,260,703.43	172,260,703.43	16.6%	865,421,296.57
053505500100	BORNO STATE AGENCY FOR GREAT GREEN WALL	15,300,000.00	-	-	0.0%	15,300,000.00
05390000000	MINISTRY OF YOUTH, SPORTS & POVERTY ALLEVIATION	956,625,000.00	130,858,774.00	130,858,774.00	13.7%	825,766,226.00
053900100100	MINISTRY OF YOUTH, SPORTS & POVERTY ALLEVIATION	794,328,000.00	115,752,080.00	115,752,080.00	14.6%	678,575,920.00
053905100100	BORNO STATE SPORTS COUNCIL	138,896,000.00	12,834,596.00	12,834,596.00	9.2%	126,061,404.00
053905400100	BORNO STATE EL-KANEMI WARRIORS FOOTBALL CLUB	7,201,000.00	2,272,098.00	2,272,098.00	31.6%	4,928,902.00
053905700100	BORNO STATE SOCIAL INVESTMENT MANAGEMENT PROGRAMME	16,200,000.00	-	-	0.0%	16,200,000.00
05510000000	MINISTRY FOR LOCAL GOVERNMENT AND EMIRATE AFFAIRS	32,843,000.00	5,733,045.31	5,733,045.31	17.5%	27,109,954.69
055100100100	MINISTRY FOR LOCAL GOVERNMENT AND EMIRATE AFFAIRS	32,843,000.00	5,733,045.31	5,733,045.31	17.5%	27,109,954.69
05640000000	MINISTRY OF RELIGIOUS AFFAIRS	75,000,000.00	15,753,896.00	15,753,896.00	21.0%	59,246,104.00
056400100100	MINISTRY OF RELIGIOUS AFFAIRS	70,000,000.00	14,797,153.00	14,797,153.00	21.1%	55,202,847.00
056400200100	BORNO STATE ISLAMIC PREACHING BOARD	5,000,000.00	956,743.00	956,743.00	19.1%	4,043,257.00

Table 6: Overhead Expenditure by Administrative Classification

Borno State Government Budget Performance Report 2025 Q1 - Overhead Expenditure by Administrative Classification

Code	Adminstrative Unit	2025 Original Budget	2025 Q1 Performance	2025 Performance Year to Date (Q1)	% Performance Year to Date against 2025 Original Budget	Balance (against Original Budget)
	Total Overhead Expenditure	150,897,550,000.00	11,152,411,864.60	11,152,411,864.60	<u>7.4%</u>	139,745,138,135.40
01000000000	ADMINISTRATION SECTOR	76,802,525,000.00	6,524,853,885.49	6,524,853,885.49	8.5%	70,277,671,114.51
011100000000	GOVERNOR'S OFFICE	30,019,796,000.00	4,366,598,215.95	4,366,598,215.95	14.5%	25,653,197,784.05
011100100100	GOVERNMENT HOUSE	21,287,500,000.00	3,416,749,712.00	3,416,749,712.00	16.1%	17,870,750,288.00
011100100200	DEPUTY GOVERNOR'S OFFICE	6,851,067,000.00	940,213,631.40	940,213,631.40	13.7%	5,910,853,368.60
011100800100	BORNO STATE EMERGENCY MANAGEMENT AGENCY (SEMA)	1,724,630,000.00	6,300,259.00	6,300,259.00	0.4%	1,718,329,741.00
011101000100	BORNO STATE BUREAU OF PUBLIC PROCUREMENT (BPP)	156,599,000.00	3,334,613.55	3,334,613.55	2.1%	153,264,386.45
016100000000	SECRETARY TO THE STATE GOVERNMENT (SSG)	24,893,972,000.00	837,350,176.16	837,350,176.16	3.4%	24,056,621,823.84
016100100100	SECRETARY TO THE STATE GOVERNMENT (SSG)	5,038,172,000.00	258,210,884.82	258,210,884.82	5.1%	4,779,961,115.18
016100500100	BORNO STATE URBAN PLANNING & DEVELOPMENT BOARD (BSUPDB)	158,045,000.00	-	-	0.0%	158,045,000.00
016100600100	BORNO GEOGRAPHIC INFORMATION SERVICE (BOGIS)	394,000,000.00	43,909,945.55	43,909,945.55	11.1%	350,090,054.45
016100700100	BORNO STATE AGENCY FOR THE COORDINATION OF SUSTAINABLE DEVELOPMENT AND HUMANITA	665,950,000.00	28,169,902.21	28,169,902.21	4.2%	637,780,097.79
016101000100	BORNO STATE GUIDANCE AND COUNSELLING BOARD	612,100,000.00	25,233,440.58	25,233,440.58	4.1%	586,866,559.42
016101100100	LAGOS LIAISON OFFICE	1,100,000.00	-	-	0.0%	1,100,000.00
016102100200	ABUJA LIAISON OFFICE	400,000,000.00	-	-	0.0%	400,000,000.00
016102100300	KADUNA LIAISON OFFICE	1,100,000.00	-	-	0.0%	1,100,000.00
016102100400	KANO LIAISON OFFICE	1,100,000.00	-	-	0.0%	1,100,000.00
016103300100	BORNO STATE AGENCY FOR THE CONTROL OF HIV/AIDS & MALARIA (BOSACAM)	1,500,000.00	-	-	0.0%	1,500,000.00
016103500100	BORNO STATE PENSIONS DEPARTMENT	25,000,000.00	310,134.40	310,134.40	1.2%	24,689,865.60
016103700100	BORNO STATE PILGRIMS WELFARE BOARD	2,657,350,000.00	32,001,075.84	32,001,075.84	1.2%	2,625,348,924.16
016110100100	BORNO STATE SECURITY TRUST FUND (STF)	14,800,000,000.00	447,837,045.22	447,837,045.22	3.0%	14,352,162,954.78
016100800100	BORNO STATE DEPARTMENT OF MONITORING & EVALUATION (M&E)	76,025,000.00	230,996.21	230,996.21	0.3%	75,794,003.79
016100900100	BORNO STATE DEPARTMENT OF FIGURE OF DEPARTMENT OF SPECIAL PROJECTS	62,530,000.00	1,446,751.33	1,446,751.33	2.3%	61,083,248.67
016200000000	MINISTRY OF INTER-GOVERNMENTAL AFFAIRS AND SPECIAL DUTIES	4,988,423,000.00	10,966,889.87	10,966,889.87	0.2%	4,977,456,110.13
016200100100	MINISTRY OF INTER-GOVERNMENTAL AFFAIRS AND SPECIAL DUTIES	4,903,123,000.00	10,966,889.87	10,966,889.87	0.2%	4,892,156,110.13
016213200101	BORNO STATE COMMUNITY & SOCIAL DEVELOPMENT AGENCY (BOCSDA)	85,300,000.00	-	-	0.0%	85,300,000.00
011200000000	BORNO STATE HOUSE ASSEMBLY	8,351,000,000.00	464,905,431.93	464,905,431.93	5.6%	7,886,094,568.07
011200300100	BORNO STATE HOUSE ASSEMBLY	8,151,000,000.00	462,964,150.67	462,964,150.67	5.7%	7,688,035,849.33
011200400100	BORNO STATE HOUSE OF ASSEMBLY SERVICE COMMISSION	200,000,000.00	1,941,281.26	1,941,281.26	1.0%	198,058,718.74
012300000000	MINISTRY OF INFORMATION AND INTERNAL SECURITY	6,014,450,000.00	481,653,380.83	481,653,380.83	8.0%	5,532,796,619.17
012300100100	MINISTRY OF INFORMATION AND INTERNAL SECURITY	5,845,450,000.00	480,163,890.04	480,163,890.04	8.2%	5,365,286,109.96
012300400100	BORNO RADIO TELEVISION CORPORATION (BRTV)	163,000,000.00	1,489,490.79	1,489,490.79	0.9%	161,510,509.21
012305700100	BORNO STATE COUNCIL FOR ARTS AND CULTURE	6,000,000.00	-	1,100,100.70	0.0%	6,000,000.00
012500000000	BORNO STATE LEGONCE FOR ARTS AND COLFORE BORNO STATE HEAD OF SERVICE (HOS)	1,151,236,000.00	163,927,301.51	163,927,301.51	14.2%	987,308,698.49
012500100100	BORNO STATE HEAD OF SERVICE (HOS)	1,131,236,000.00	162,447,078.01	162,447,078.01	14.4%	968,788,921.99
012500500100	BORNO STATE ESTABLISHMENT AND SERVICE MATTERS	20,000,000.00	1,480,223.50	1,480,223.50	7.4%	18,519,776.50
014000000000	BORNO STATE ESTABLISHENT AND SERVICE PATTERS	421,245,000.00	96,199,860.79	96,199,860.79	22.8%	325,045,139.21
014000100100	BORNO STATE OFFICE OF THE STATE AUDITOR GENERAL	100,000,000.00	1,680,072.63	1,680,072.63	1.7%	98,319,927.37
014000200100	BORNO STATE OFFICE OF THE LOCAL GOVERNMENT AUDITOR GENERAL	311,245,000.00	94,519,788.16	94,519,788.16	30.4%	216,725,211.84
014000300100	BORNO STATE AUDIT SERVICE COMMISSION	10,000,000.00	-	-	0.0%	10,000,000.00
014700000000	BORNO STATE AUDIT SERVICE COMMISSION	40,000,000.00	-	-	0.0%	40,000,000.00
014700100100	BORNO STATE CIVIL SERVICE COMMISSION	40,000,000.00	-		0.0%	40,000,000.00
014800000000	BORNO STATE UNE SERVICE COMMISSION	535,803,000.00	26,351,561.35	26,351,561.35	4.9%	509,451,438.65
014800100100	BORNO STATE INDEPENDENT ELECTORAL COMMISSION	535,803,000.00	26,351,561.35	26,351,561.35	4.9%	509,451,438.65
014800100100 014900000000	BORNO STATE INDEPENDENT ELECTORAL COMMISSION	386,600,000.00	76,901,067.10	76,901,067.10	4.9% 19.9%	309,698,932.90
014900100100	BORNO STATE LOCAL GOVERNMENT SERVICE COMMISSION	356,600,000.00	75,901,000.10	75,901,000.10	21.3%	280,698,999.90
014900200100	BORNO STATE LOCAL GOVERNMENT SERVICE COMMISSION	30,000,000.00	1,000,067.00	1,000,067.00	3.3%	28,999,933.00
020000000000	ECONOMIC SECTOR	35,338,704,000.00	2,674,282,261.06	2,674,282,261.06	7.6%	32,664,421,738.94
0215000000000	MINISTRY OF AGRICULTURE AND NATURAL RESOURCES	588,635,000.00	52,425,029.69	52,425,029.69	8.9%	536,209,970.31
021500100100	MINISTRY OF AGRICULTURE AND NATURAL RESOURCES	527,500,000.00	51,574,371.94	51,574,371.94	9.8%	475,925,628.06
021510200100	BORNO STATE AGRICULTURAL DEVELOPMENT PROGRAMME (BOSADP)	7,735,000.00	850,050.00	850,050.00	9.8%	6,884,950.00
021510200100	BORNO STATE AGRICULI URAL DEVELOPMENT PROGRAMME (BOSADP) BORNO STATE FERTILIZER COMPANY	1,500,000.00	100.00	100.00	0.0%	1,499,900.00
021511000100			507.75	507.75		
021511100100	BORNO STATE AGRICULTURAL MECHANIZATION AUTHORITY	51,900,000.00	507.75	507.75	0.0%	51,899,492.25

Borno State Government Budget Performance Report 2025 Q1 - Overhead Expenditure by Administrative Classification

Code	Adminstrative Unit	2025 Original Budget	2025 Q1 Performance	2025 Performance Year to Date (Q1)	% Performance Year to Date against 2025 Original Budget	Balance (against Original Budget)
026500000000	MINISTRY OF LIVESTOCK AND FISHERIES DEVELOPMENT	728,000,000.00	10,123,300.74	10,123,300.74	1.4%	717,876,699.26
026500100100	MINISTRY OF LIVESTOCK AND FISHERIES DEVELOPMENT	478,000,000.00	10,123,300.74	10,123,300.74	2.1%	467,876,699.26
026500200100	BORNO STATE LIVESTOCK MANAGEMENT AGENCY (BOLMA)	250,000,000.00	-	-	0.0%	250,000,000.00
022000000000	MINISTRY OF FINANCE AND ECONOMIC DEVELOPMENT	6,680,291,000.00	1,094,430,670.68	1,094,430,670.68	16.4%	5,585,860,329.32
022000100100	MINISTRY OF FINANCE AND ECONOMIC DEVELOPMENT	5,063,471,000.00	952,216,818.11	952,216,818.11	18.8%	4,111,254,181.89
022000200100	BORNO STATE DEBT MANAGEMENT OFFICE (DMO)	69,000,000.00	14,255,073.80	14,255,073.80	20.7%	54,744,926.20
022000700100	BORNO STATE OFFICE OF THE ACCOUNTANT GENERAL (AGBOS)	787,820,000.00	29,561,740.03	29,561,740.03	3.8%	758,258,259.97
022000800100	BORNO STATE INTERNAL REVENUE SERVICE (BIRS)	760,000,000.00	98,397,038.74	98,397,038.74	12.9%	661,602,961.26
023800000000	MINISTRY OF BUDGET AND PLANNING	13,945,050,000.00	561,131,596.98	561,131,596.98	4.0%	13,383,918,403.02
023800100100	MINISTRY OF BUDGET AND PLANNING	3,920,050,000.00	560,718,237.71	560,718,237.71	14.3%	3,359,331,762.29
023800200100	BORNO STATE BUREAU OF STATISTICS	25,000,000.00	413,359.27	413,359.27	1.7%	24,586,640.73
023800500100	SEVICE WIDE VOTE	10,000,000,000.00	-	-	0.0%	10,000,000,000.00
022200000000	MINISTRY OF TRADE, INVESTMENT AND TOURISM	1,337,497,000.00	54,098,911.43	54,098,911.43	4.0%	1,283,398,088.57
022200100100	MINISTRY OF TRADE, INVESTMENT AND TOURISM	793,230,000.00	41,286,280.27	41,286,280.27	5.2%	751,943,719.73
022201000100	BORNO STATE INVESTMENT PROMOTION AGENCY (BOSIPA)	206,000,000.00	-	-	0.0%	206,000,000.00
022201800100	BORNO INVESTMENT COMPANY LTD	18,500,000.00	-	-	0.0%	18,500,000.00
022205100100	BORNO STATE MINING COMPANY LIMITED	166,322,000.00	-	-	0.0%	166,322,000.00
022205200100	BORNO STATE HOTELS	9,035,000.00	-	-	0.0%	9,035,000.00
022205400100	BORNO MONDAY MARKET COMPANY LIMITED	64,820,000.00	12,582,025.16	12,582,025.16	19.4%	52,237,974.84
022205400200	BORNO KANO MOTOR PARK AND MARKET	35,000,000.00	-	-	0.0%	35,000,000.00
022205700100	BORNO STATE PLASTIC COMPANY (BOPLAS)	37,000,000.00	-	-	0.0%	37,000,000.00
022205900100	BORNO STATE WIRE AND NAIL COMPANY	800,000.00	50,115.50	50,115.50	6.3%	749,884.50
022206000100	BORNO STATE NEITAL NIGERIA LIMITED	6,000,000.00	100,365.25	100,365.25	1.7%	5,899,634.75
022206100100	BORNO STATE SUPPLY COMPANY (BOSCO)	790,000.00	80,125.25	80,125.25	10.1%	709,874.75
022900000000	MINISTRY OF TRANSPORT AND ENERGY	4,292,584,000.00	253,513,338.46	253,513,338.46	5.9%	4,039,070,661.54
022900100100	MINISTRY OF TRANSPORT AND ENERGY	2,923,540,000.00	183,734,041.78	183,734,041.78	6.3%	2,739,805,958.22
022905300100	BORNO STATE EXPRESS TRANSPORT CORPORATION	909,964,000.00	57,998,183.12	57,998,183.12	6.4%	851,965,816.88
022905500100	BORNO STATE TRAFFIC MANAGEMENT AGENCY (BOTMA)	226,530,000.00	11,072,632.38	11,072,632.38	4.9%	215,457,367.62
022905700100	BORNO STATE RURAL ELECTRIFICATION BOARD (REB)	232,550,000.00	708,481.18	708,481.18	0.3%	231,841,518.82
023400000000	MINISTRY OF WORKS AND HOUSING	3,986,410,000.00	61,277,270.67	61,277,270.67	1.5%	3,925,132,729.33
023400100100	MINISTRY OF WORKS AND HOUSING	1,194,600,000.00	30,010,278.04	30,010,278.04	2.5%	1,164,589,721.96
023400400100	BORNO STATE ROAD MAINTENANCE AGENCY (BORMA)	2,726,350,000.00	28,308,822.50	28,308,822.50	1.0%	2,698,041,177.50
023400700100	BORNO STATE HOUSING CORPORATION	65,460,000.00	2,958,170.13	2,958,170.13	4.5%	62,501,829.87
025200000000	MINISTRY OF WATER RESOURCES	3,344,037,000.00	549,821,862.66	549,821,862.66	16.4%	2,794,215,137.34
025200100100	MINISTRY OF WATER RESOURCES	3,212,010,000.00	549,433,391.27	549,433,391.27	17.1%	2,662,576,608.73
025210300100	BORNO STATE RURAL WATER SUPPLY AND SANITATION AGENCY (RUWASSA)	132,027,000.00	388,471.39	388,471.39	0.3%	131,638,528.61
02560000000	MINISTRY OF RECONSTRUCTION, REHABILITATION AND RESETTLEMENT (MRRR)	436,200,000.00	37,460,279.75	37,460,279.75	8.6%	398,739,720.25
025600100100	MINISTRY OF RECONSTRUCTION, REHABILITATION AND RESETTLEMENT (MRRR)	436,200,000.00	37,460,279.75	37,460,279.75	8.6%	398,739,720.25
03000000000	LAW & JUSTICE SECTOR	1,766,291,000.00	326,667,622.37	326,667,622.37	18.5%	1,439,623,377.63
03180000000	BORNO STATE JUDICIAL SERVICE COMMISSION	1,026,550,000.00	250,587,342.79	250,587,342.79	24.4%	775,962,657.21
031801100100	BORNO STATE JUDICIAL SERVICE COMMISSION	1,500,000.00	85,053.75	85,053.75	5.7%	1,414,946.25
031805100100	BORNO STATE HIGH COURT OF JUSTICE	900,000,000.00	250,502,289.04	250,502,289.04	27.8%	649,497,710.96
031805300100 031805400100	BORNO STATE SHARIA COURT OF APPEAL BORNO STATE AREA COURT	100,000,000.00	-	-	0.0%	100,000,000.00
		25,050,000.00 739,741,000.00	-	-		25,050,000.00
032600000000 032600100100	MINISTRY OF JUSTICE MINISTRY OF JUSTICE	739,741,000.00	76,080,279.58 75,879,399.84	76,080,279.58 75,879,399.84	10.3%	663,660,720.42
032600200100	BORNO STATE ADVISORY COUNCIL ON PREROGATIVE OF MERCY				10.4%	654,120,600.16
032600200100	BORNO STATE ADVISORY COUNCIL ON PREROGATIVE OF MERCY	1,900,000.00 7,841,000.00	100,126.14 100,753.60	100,126.14 100,753.60	5.3% 1.3%	<u>1,799,873.86</u> 7,740,246.40
050000000000	SOCIAL SECTOR	36,990,030,000.00	1,626,608,095.68	1,626,608,095.68	4.4%	35,363,421,904.32
051400000000	MINISTRY OF WOMEN AFFAIRS AND SOCIAL DEVELOPMENT	1,465,891,000.00	6,010,862.93	6,010,862.93	0.4%	1,459,880,137.07
051400100100	MINISTRY OF WOMEN AFFAIRS AND SOCIAL DEVELOPMENT	1,465,891,000.00			0.4%	
051400100100 051700000000	MINISTRY OF WOMEN AFFAIRS AND SOCIAL DEVELOPMENT MINISTRY OF EDUCATION, SCIENCE, TECHNOLOGY AND INNOVATION	8,980,430,000.00	6,010,862.93 921,508,565.20	6,010,862.93 921,508,565.20	0.4% 10.3%	1,459,880,137.07 8,058,921,434.80
051700100100	MINISTRY OF EDUCATION, SCIENCE, TECHNOLOGY AND INNOVATION	3,752,780,000.00	559,861,394.05	559,861,394.05	14.9%	3,192,918,605.95
051700300100	BORNO STATE UNIVERSAL BASIC EDUCATION BOARD	679,000,000.00	209,345,373.25	209,345,373.25	30.8%	469,654,626.75
051700300100	BORNO STATE UNIVERSAL BASIC EDUCATION BOARD BORNO STATE LIBRARY BOARD	4,000,000.00	203,343,373.25	203,343,373.25	0.0%	4,000,000.00
051700800100	BORNO STATE LIDRART BOARD BORNO STATE AGENCY FOR MASS LITERACY	25,000,000.00	- 85,165.38	85,165.38	0.3%	24,914,834.62
051701000100	BORNO STATE AGENCY FOR MASS LITERACT BORNO STATE NOMADIC EDUCATION BOARD	700,000.00	200,171.10	200,171.10	28.6%	499,828.90
		/00,000.00	200,1/1.10	200,1/1.10	20.070	720,020.90
051705400100	BORNO STATE SECONDARY SCHOOLS EDUCATION BOARD	549,000,000.00	22,893,616.33	22,893,616.33	4.2%	526,106,383.67

Borno State Government Budget Performance Report 2025 Q1 - Overhead Expenditure by Administrative Classification

Code	Adminstrative Unit	2025 Original Budget	2025 Q1 Performance	2025 Performance Year to Date (Q1)	% Performance Year to Date against 2025 Original Budget	Balance (against Original Budget)
051706600100	BORNO STATE ARABIC AND SANGAYA EDUCATION BOARD (BOSASEB)	285,617,000.00	2,830,772.72	2,830,772.72	1.0%	282,786,227.28
051706700100	BORNO STATE RAMAT POLYTECHNIC MAIDUGURI	510,000,000.00	23,869,589.45	23,869,589.45	4.7%	486,130,410.55
051706900100	BORNO STATE COLLEGE OF EDUCATION WAKA - BIU	94,568,000.00	26,488,883.44	26,488,883.44	28.0%	68,079,116.56
051705500100	BORNO STATE UMAR IBN IBRAHIM EL-KANEMI COLLEGE OF EDUCATION SCIENCE AND TECHNILOG	73,000,000.00	4,954,701.77	4,954,701.77	6.8%	68,045,298.23
051705600100	BORNO STATE SIR KASHIM IBRAHIM UNIVERSITY (BSKIU)	940,000,000.00	-	-	0.0%	940,000,000.00
051705700100	BORNO STATE SCHOLARSHIPS BOARD	431,624,000.00	27,478,796.38	27,478,796.38	6.4%	404,145,203.62
051705800100	BORNO STATE INFORMATION AND COMMUNICATION TECHNOLOGY DEVELOPMENT AGENCY (BICT	638,306,000.00	22,051,820.67	22,051,820.67	3.5%	616,254,179.33
051705900100	BORNO STATE ABBA ASHIGAR COLLEGE OF BUSINESS AND ADMINITRATIVE STUDIES KONDUGA	4,750,000.00	-	-	0.0%	4,750,000.00
051707400100	BORNO STATE MOHAMET LAWAN COLLEGE OF AGRICULTURE	44,670,000.00	12,479,041.94	12,479,041.94	27.9%	32,190,958.06
051707500100	BORNO STATE MOHAMMED GONI COLLEGE OF LEGAL & ISLAMIC STUDIES	25,815,000.00	1,616,610.60	1,616,610.60	6.3%	24,198,389.40
052100000000	MINISTRY OF HEALTH AND HUMAN SERVICES	9,327,478,000.00	309,664,980.40	309,664,980.40	3.3%	9,017,813,019.60
052100100100	MINISTRY OF HEALTH AND HUMAN SERVICES	1,537,300,000.00	110,560,976.18	110,560,976.18	7.2%	1,426,739,023.82
052100200100	BORNO STATE CONTRIBUTORY HEALTH CARE MANAGEMENT AGENCY	69,998,000.00	9,022,321.25	9,022,321.25	12.9%	60,975,678.75
052100300100	BORNO STATE PRIMARY HEALTHCARE DEVELOPMENT BOARD (BSPHCDB)	530,000,000.00	140,046,353.10	140,046,353.10	26.4%	389,953,646.90
052110200100	BORNO STATE HOSPITALS MANAGEMENT BOARD (HMB)	2,814,000,000.00	12,196,721.13	12,196,721.13	0.4%	2,801,803,278.87
052110400100	BORNO STATE COLLEGES OF NURSING SCIENCES	1,244,000,000.00	16,222,441.26	16,222,441.26	1.3%	1,227,777,558.74
052110600100	BORNO STATE COLLEGE OF HEALTH TECHNOLOGY	163,825,000.00	21,616,167.48	21,616,167.48	13.2%	142,208,832.52
052100800100	BORNO STATE UNIVERSITY TEACHING HOSPITAL (BSUTH)	670,005,000.00	-	-	0.0%	670,005,000.00
052100900100	BORNO STATE DRUGS AND MEDICAL CONSUMABLES MANAGEMENT AGENCY (BODMA)	2,298,350,000.00	-	-	0.0%	2,298,350,000.00
05350000000	MINISTRY OF ENVIRONMENT	1,312,248,000.00	27,358,078.99	27,358,078.99	2.1%	1,284,889,921.01
053500100100	MINISTRY OF ENVIRONMENT	410,000,000.00	6,373,524.50	6,373,524.50	1.6%	403,626,475.50
053501600100	BORNO STATE ENVIRONMENTAL PROTECTION AGENCY (BOSEPA)	523,808,000.00	20,984,554.49	20,984,554.49	4.0%	502,823,445.51
053505500100	BORNO STATE AGENCY FOR GREAT GREEN WALL	377,000,000.00	-	-	0.0%	377,000,000.00
053505600100	BORNO STATE AFORESTATION PROJECT	1,440,000.00	-	-	0.0%	1,440,000.00
05390000000	MINISTRY OF YOUTH, SPORTS & POVERTY ALLEVIATION	2,170,645,000.00	29,197,817.93	29,197,817.93	1.3%	2,141,447,182.07
053900100100	MINISTRY OF YOUTH, SPORTS & POVERTY ALLEVIATION	1,918,045,000.00	29,000,257.50	29,000,257.50	1.5%	1,889,044,742.50
053905100100	BORNO STATE SPORTS COUNCIL	1,900,000.00	50,224.30	50,224.30	2.6%	1,849,775.70
053905400100	BORNO STATE EL-KANEMI WARRIORS FOOTBALL CLUB	700,000.00	147,336.13	147,336.13	21.0%	552,663.87
053905700100	BORNO STATE SOCIAL INVESTMENT MANAGEMENT PROGRAMME	250,000,000.00	-	-	0.0%	250,000,000.00
05510000000	MINISTRY FOR LOCAL GOVERNMENT AND EMIRATE AFFAIRS	9,210,993,000.00	30,730,708.75	30,730,708.75	0.3%	9,180,262,291.25
055100100100	MINISTRY FOR LOCAL GOVERNMENT AND EMIRATE AFFAIRS	9,210,993,000.00	30,730,708.75	30,730,708.75	0.3%	9,180,262,291.25
05640000000	MINISTRY OF RELIGIOUS AFFAIRS	4,522,345,000.00	302,137,081.48	302,137,081.48	6.7%	4,220,207,918.52
056400100100	MINISTRY OF RELIGIOUS AFFAIRS	4,520,045,000.00	302,137,081.48	302,137,081.48	6.7%	4,217,907,918.52
056400200100	BORNO STATE ISLAMIC PREACHING BOARD	1,500,000.00	-	-	0.0%	1,500,000.00
056400300100	BORNO STATE COUNCIL OF ULAMAS	100,000.00	-	-	0.0%	100,000.00
056400400100	BORNO STATE ISLAMIC RESEARCH CENTER	700,000.00	-	-	0.0%	700,000.00

Table 7: Capital Expenditure by Administrative Classification

Borno State Government Budget Performance Report 2025 Q1 - Capital Expenditure by Administrative Classification

Code	Adminstrative Unit	2025 Original Budget	2025 Q1 Performance	2025 Performance Year to Date (Q1)	% Performance Year to Date against 2025 Original Budget	Balance (against Original Budget)
	Total Capital Expenditure	373,679,246,000.00	52,874,924,916.30	52,874,924,916.30	<u>14.1%</u>	320,804,321,083.70
01000000000	ADMINISTRATION SECTOR	46,008,621,000.00	2,844,179,453.32	2,844,179,453.32	6.2%	43,164,441,546.68
011100000000	GOVERNOR'S OFFICE	13,102,000,000.00	930,880,339.47	930,880,339.47	7.1%	12,171,119,660.53
011100100100	GOVERNMENT HOUSE	5,400,000,000.00	885,420,106.72	885,420,106.72	16.4%	4,514,579,893.28
011100100200	DEPUTY GOVERNOR'S OFFICE	111,000,000.00	-	-	0.0%	111,000,000.00
011100800100	BORNO STATE EMERGENCY MANAGEMENT AGENCY (SEMA)	7,500,000,000.00	45,460,232.75	45,460,232.75	0.6%	7,454,539,767.25
011101000100	BORNO STATE BUREAU OF PUBLIC PROCUREMENT (BPP)	91,000,000.00	-	-	0.0%	91,000,000.00
016100000000	SECRETARY TO THE STATE GOVERNMENT (SSG)	17,885,636,000.00	1,857,062,341.35	1,857,062,341.35	10.4%	16,028,573,658.65
016100100100	SECRETARY TO THE STATE GOVERNMENT (SSG)	5,838,350,000.00	20,965,112.50	20,965,112.50	0.4%	5,817,384,887.50
016100500100	BORNO STATE URBAN PLANNING & DEVELOPMENT BOARD (BSUPDB)	391,500,000.00	69,095,000.00	69,095,000.00	17.6%	322,405,000.00
016100600100	BORNO GEOGRAPHIC INFORMATION SERVICE (BOGIS)	3,585,500,000.00	286,112,734.05	286,112,734.05	8.0%	3,299,387,265.95
016100700100	BORNO STATE AGENCY FOR THE COORDINATION OF SUSTAINABLE DEVELOPMENT AND HUMANITA	393,000,000.00	21,458,250.00	21,458,250.00	5.5%	371,541,750.00
016101000100	BORNO STATE GUIDANCE AND COUNSELLING BOARD	70,000,000.00	-	-	0.0%	70,000,000.00
016103300100	BORNO STATE AGENCY FOR THE CONTROL OF HIV/AIDS & MALARIA (BOSACAM)	2,000,000.00	-	-	0.0%	2,000,000.00
016103500100	BORNO STATE PENSIONS DEPARTMENT	20,000,000.00	-	-	0.0%	20,000,000.00
016103700100	BORNO STATE PILGRIMS WELFARE BOARD	250,000,000.00	7,050,000.00	7,050,000.00	2.8%	242,950,000.00
016110100100	BORNO STATE SECURITY TRUST FUND (STF)	1,900,000,000.00	672,000,000.00	672,000,000.00	35.4%	1,228,000,000.00
016100800100	BORNO STATE DEPARTMENT OF MONITORING & EVALUATION (M&E)	464,000,000.00	24,568,501.25	24,568,501.25	5.3%	439,431,498.75
016100900100	BORNO STATE DEPARTMENT OF SPECIAL PROJECTS	4,971,286,000.00	755,812,743.55	755,812,743.55	15.2%	4,215,473,256.45
01620000000	MINISTRY OF INTER-GOVERNMENTAL AFFAIRS AND SPECIAL DUTIES	1,382,000,000.00	-	-	0.0%	1,382,000,000.00
016200100100	MINISTRY OF INTER-GOVERNMENTAL AFFAIRS AND SPECIAL DUTIES	819,000,000.00	-	-	0.0%	819,000,000.00
016213200101	BORNO STATE COMMUNITY & SOCIAL DEVELOPMENT AGENCY (BOCSDA)	563,000,000.00	-	-	0.0%	563,000,000.00
011200000000	BORNO STATE HOUSE ASSEMBLY	4,224,235,000.00	-	-	0.0%	4,224,235,000.00
011200300100	BORNO STATE HOUSE ASSEMBLY	4,130,000,000.00	-	-	0.0%	4,130,000,000.00
011200400100	BORNO STATE HOUSE OF ASSEMBLY SERVICE COMMISSION	94,235,000.00	-	-	0.0%	94,235,000.00
012300000000	MINISTRY OF INFORMATION AND INTERNAL SECURITY	8,762,100,000.00	50,245,972.50	50,245,972.50	0.6%	8,711,854,027.50
012300100100	MINISTRY OF INFORMATION AND INTERNAL SECURITY	4,040,000,000.00	50,245,972.50	50,245,972.50	1.2%	3,989,754,027.50
012300400100	BORNO RADIO TELEVISION CORPORATION (BRTV)	4,400,000,000.00	-	-	0.0%	4,400,000,000.00
012305700100	BORNO STATE COUNCIL FOR ARTS AND CULTURE	322,100,000.00	-	-	0.0%	322,100,000.00
012500000000	BORNO STATE HEAD OF SERVICE (HOS)	110,000,000.00	-	-	0.0%	110,000,000.00
012500100100	BORNO STATE HEAD OF SERVICE (HOS)	110,000,000.00	-	-	0.0%	110.000.000.00
01400000000	BORNO STATE OFFICE OF THE AUDITOR GENERAL	201,650,000.00	-	-	0.0%	201,650,000.00
014000100100	BORNO STATE OFFICE OF THE STATE AUDITOR GENERAL	87,000,000.00	-	-	0.0%	87,000,000.00
014000200100	BORNO STATE OFFICE OF THE LOCAL GOVERNMENT AUDITOR GENERAL	111,250,000.00	-	-	0.0%	111,250,000.00
014000300100	BORNO STATE AUDIT SERVICE COMMISSION	3,400,000.00	-	-	0.0%	3,400,000.00
014700000000	BORNO STATE CIVIL SERVICE COMMISSION	10,000,000.00	-	-	0.0%	10,000,000.00
014700100100	BORNO STATE CIVIL SERVICE COMMISSION	10,000,000.00	_	-	0.0%	10,000,000.00
014800000000	BORNO STATE INDEPENDENT ELECTORAL COMMISSION	240,000,000.00	1,000,000.00	1,000,000.00	0.4%	239,000,000.00
014800100100	BORNO STATE INDEPENDENT ELECTORAL COMMISSION	240,000,000.00	1,000,000.00	1,000,000.00	0.4%	239,000,000.00
014900000000	BORNO STATE LOCAL GOVERNMENT SERVICE COMMISSION	91,000,000.00	4,990,800.00	4,990,800.00	5.5%	86,009,200.00
014900100100	BORNO STATE LOCAL GOVERNMENT SERVICE COMMISSION	45,000,000.00	4,990,800.00	4,990,800.00	11.1%	40,009,200.00
014900200100	BORNO STATE LOCAL GOVERNMENT STAFF PENSIONS BOARD	46,000,000.00	1,550,000.00	1,550,000.00	0.0%	46,000,000.00
0200000000000	ECONOMIC SECTOR	150,660,995,000.00	37,517,570,863.83	37,517,570,863.83	24.9%	113,143,424,136.17
0215000000000	MINISTRY OF AGRICULTURE AND NATURAL RESOURCES	18,836,000,000.00	4,168,711,513.97	4,168,711,513.97	22.1%	14,667,288,486.03
021500100100	MINISTRY OF AGRICULTURE AND NATURAL RESOURCES	17,500,000,000.00	4,168,711,513.97	4,168,711,513.97	23.8%	13,331,288,486.03
021510200100	BORNO STATE AGRICULTURAL DEVELOPMENT PROGRAMME (BOSADP)	123,000,000.00	4,100,711,515.97	+,100,/11,515.9/	0.0%	123,000,000.00
021511100100	BORNO STATE AGRICULTURAL DEVELOPMENT PROGRAMME (BOSADP)	1,213,000,000.00			0.0%	1,213,000,000.00
026500000000	MINISTRY OF LIVESTOCK AND FISHERIES DEVELOPMENT	7,903,000,000.00	85,240,650.00	85,240,650.00	1.1%	7,817,759,350.00
026500100100	MINISTRY OF LIVESTOCK AND FISHERIES DEVELOPMENT	4,200,000,000.00	85,240,650.00	85,240,650.00	2.0%	4,114,759,350.00
026500100100	BORNO STATE LIVESTOCK MANAGEMENT AGENCY (BOLMA)	3,703,000,000.00	05,240,050.00	03,240,050.00	0.0%	3,703,000,000.00
026500200100 0220000000000	BORNO STATE LIVESTOCK MANAGEMENT AGENCY (BOLMA) MINISTRY OF FINANCE AND ECONOMIC DEVELOPMENT		-	152 215 200 00		
	IMINISI & TOF FINANCE AND ECONOMIC DEVELOPMENT	7,496,400,000.00	152,315,208.00	152,315,208.00	2.0%	7,344,084,792.00

Borno State Government Budget Performance Report 2025 Q1 - Capital Expenditure by Administrative Classification

Code	Adminstrative Unit	2025 Original Budget	2025 Q1 Performance	2025 Performance Year to Date (Q1)	% Performance Year to Date against 2025 Original Budget	Balance (against Original Budget)
022000200100	BORNO STATE DEBT MANAGEMENT OFFICE (DMO)	20,000,000.00	-	-	0.0%	20,000,000.00
022000700100	BORNO STATE OFFICE OF THE ACCOUNTANT GENERAL (AGBOS)	56,400,000.00	-	-	0.0%	56,400,000.00
022000800100	BORNO STATE INTERNAL REVENUE SERVICE (BIRS)	250,000,000.00	1,315,000.00	1,315,000.00	0.5%	248,685,000.00
023800000000	MINISTRY OF BUDGET AND PLANNING	2,222,500,000.00	-	-	0.0%	2,222,500,000.00
023800100100	MINISTRY OF BUDGET AND PLANNING	2,075,000,000.00	-	-	0.0%	2,075,000,000.00
023800200100	BORNO STATE BUREAU OF STATISTICS	147,500,000.00	-	-	0.0%	147,500,000.00
022200000000	MINISTRY OF TRADE, INVESTMENT AND TOURISM	16,633,100,000.00	900,030,361.25	900,030,361.25	5.4%	15,733,069,638.75
022200100100	MINISTRY OF TRADE, INVESTMENT AND TOURISM	14,500,000,000.00	900,030,361.25	900,030,361.25	6.2%	13,599,969,638.75
022201000100	BORNO STATE INVESTMENT PROMOTION AGENCY (BOSIPA)	759,000,000.00	-	-	0.0%	759,000,000.00
022201800100	BORNO INVESTMENT COMPANY LTD	133,000,000.00	-	-	0.0%	133,000,000.00
022205100100	BORNO STATE MINING COMPANY LIMITED	1,000,000,000.00	-	-	0.0%	1,000,000,000.00
022205200100	BORNO STATE HOTELS	180,000,000.00	-	-	0.0%	180,000,000.00
022205400100	BORNO MONDAY MARKET COMPANY LIMITED	6,000,000.00	-	-	0.0%	6,000,000.00
022205400200	BORNO KANO MOTOR PARK AND MARKET	14,100,000.00	-	-	0.0%	14,100,000.00
022205600100	BORNO MAIDUGURI INTERNATIONAL HOTEL	5,000,000.00	-	-	0.0%	5,000,000.00
022205700100	BORNO STATE PLASTIC COMPANY (BOPLAS)	20,000,000.00	-	-	0.0%	20,000,000.00
022205900100	BORNO STATE WIRE AND NAIL COMPANY	2,000,000.00	-	-	0.0%	2,000,000.00
022206000100	BORNO STATE NEITAL NIGERIA LIMITED	10,000,000.00	-	-	0.0%	10,000,000.00
022206100100	BORNO STATE SUPPLY COMPANY (BOSCO)	4,000,000.00	-	-	0.0%	4,000,000.00
022900000000	MINISTRY OF TRANSPORT AND ENERGY	13,449,760,000.00	3,140,591,885.07	3,140,591,885.07	23.4%	10,309,168,114.93
022900100100	MINISTRY OF TRANSPORT AND ENERGY	8,606,000,000.00	2,961,262,635.07	2,961,262,635.07	34.4%	5,644,737,364.93
022905300100	BORNO STATE EXPRESS TRANSPORT CORPORATION	890,000,000.00	12,320,000.00	12,320,000.00	1.4%	877,680,000.00
022905500100	BORNO STATE TRAFFIC MANAGEMENT AGENCY (BOTMA)	320,529,000.00	-	-	0.0%	320,529,000.00
022905700100	BORNO STATE RURAL ELECTRIFICATION BOARD (REB)	3,633,231,000.00	167,009,250.00	167,009,250.00	4.6%	3,466,221,750.00
023400000000	MINISTRY OF WORKS AND HOUSING	53,047,435,000.00	25,418,731,758.80	25,418,731,758.80	47.9%	27,628,703,241.20
023400100100	MINISTRY OF WORKS AND HOUSING	40,602,000,000.00	20,305,048,908.80	20,305,048,908.80	50.0%	20,296,951,091.20
023400400100	BORNO STATE ROAD MAINTENANCE AGENCY (BORMA)	12,145,435,000.00	5,113,682,850.00	5,113,682,850.00	42.1%	7,031,752,150.00
023400700100	BORNO STATE HOUSING CORPORATION	300,000,000.00	-	-	0.0%	300,000,000.00
025200000000	MINISTRY OF WATER RESOURCES	9,730,000,000.00	388,133,328.52	388,133,328.52	4.0%	9,341,866,671.48
025200100100	MINISTRY OF WATER RESOURCES	5,800,000,000.00	226,827,033.78	226,827,033.78	3.9%	5,573,172,966.22
025210300100	BORNO STATE RURAL WATER SUPPLY AND SANITATION AGENCY (RUWASSA)	3,930,000,000.00	161,306,294.74	161,306,294.74	4.1%	3,768,693,705.26
025600000000	MINISTRY OF RECONSTRUCTION, REHABILITATION AND RESETTLEMENT (MRRR)	21,342,800,000.00	3,263,816,158.22	3,263,816,158.22	15.3%	18,078,983,841.78
025600100100	MINISTRY OF RECONSTRUCTION, REHABILITATION AND RESETTLEMENT (MRRR)	21,342,800,000.00	3,263,816,158.22	3,263,816,158.22	15.3%	18,078,983,841.78
03000000000	LAW & JUSTICE SECTOR	1,867,200,000.00	183,413,401.05	183,413,401.05	9.8%	1,683,786,598.95
031800000000	BORNO STATE JUDICIAL SERVICE COMMISSION	23,400,000.00	-	-	0.0%	23,400,000.00
031805100100	BORNO STATE HIGH COURT OF JUSTICE	20,000,000.00	-	-	0.0%	20,000,000.00
031805300100	BORNO STATE SHARIA COURT OF APPEAL	3,400,000.00	-	-	0.0%	3,400,000.00
032600000000	MINISTRY OF JUSTICE	1,843,800,000.00	183,413,401.05	183,413,401.05	9.9%	1,660,386,598.95
032600100100	MINISTRY OF JUSTICE	1,837,000,000.00	183,413,401.05	183,413,401.05	10.0%	1,653,586,598.95
032600200100	BORNO STATE ADVISORY COUNCIL ON PREROGATIVE OF MERCY	3,400,000.00	-	-	0.0%	3,400,000.00
032600700100	BORNO STATE HIGHER ISLAMIC SCHOOL	3,400,000.00	-	-	0.0%	3,400,000.00
05000000000	SOCIAL SECTOR	175,142,430,000.00	12,329,761,198.10	12,329,761,198.10	7.0%	162,812,668,801.90
051400000000	MINISTRY OF WOMEN AFFAIRS AND SOCIAL DEVELOPMENT	8,134,900,000.00	499,478,350.00	499,478,350.00	6.1%	7,635,421,650.00
051400100100	MINISTRY OF WOMEN AFFAIRS AND SOCIAL DEVELOPMENT	8,134,900,000.00	499,478,350.00	499,478,350.00	6.1%	7,635,421,650.00
051700000000	MINISTRY OF EDUCATION, SCIENCE, TECHNOLOGY AND INNOVATION	55,247,425,000.00	3,234,745,172.14	3,234,745,172.14	5.9%	52,012,679,827.86
051700100100	MINISTRY OF EDUCATION, SCIENCE, TECHNOLOGY AND INNOVATION	15,850,000,000.00	1,436,359,141.06	1,436,359,141.06	9.1%	14,413,640,858.94
051700300100	BORNO STATE UNIVERSAL BASIC EDUCATION BOARD	11,000,000,000.00	91,842,080.09	91,842,080.09	0.8%	10,908,157,919.91
051700800100	BORNO STATE LIBRARY BOARD	20,000,000.00	-	-	0.0%	20,000,000.00
051701000100	BORNO STATE AGENCY FOR MASS LITERACY	50,000,000.00	-	-	0.0%	50,000,000.00

Borno State Government Budget Performance Report 2025 Q1 - Capital Expenditure by Administrative Classification

Code	Adminstrative Unit	2025 Original Budget	2025 Q1 Performance	2025 Performance Year to Date (Q1)	% Performance Year to Date against 2025 Original Budget	Balance (against Original Budget)
051701100100	BORNO STATE NOMADIC EDUCATION BOARD	3,400,000.00	-	-	0.0%	3,400,000.00
051705400100	BORNO STATE SECONDARY SCHOOLS EDUCATION BOARD	500,000,000.00	-	-	0.0%	500,000,000.00
051706500100	BORNO STATE EDUCATION TRUST FUND (ETF)	2,536,000,000.00	248,076,224.00	248,076,224.00	9.8%	2,287,923,776.00
051706600100	BORNO STATE ARABIC AND SANGAYA EDUCATION BOARD (BOSASEB)	1,237,650,000.00	173,743,292.00	173,743,292.00	14.0%	1,063,906,708.00
051706700100	BORNO STATE RAMAT POLYTECHNIC MAIDUGURI	1,720,000,000.00	538,507,841.28	538,507,841.28	31.3%	1,181,492,158.72
051706900100	BORNO STATE COLLEGE OF EDUCATION WAKA - BIU	1,475,829,000.00	-	-	0.0%	1,475,829,000.00
051705500100	BORNO STATE UMAR IBN IBRAHIM EL-KANEMI COLLEGE OF EDUCATION SCIENCE AND TECHNILOG	1,282,600,000.00	-	-	0.0%	1,282,600,000.00
051705600100	BORNO STATE SIR KASHIM IBRAHIM UNIVERSITY (BSKIU)	3,450,000,000.00	366,110,684.12	366,110,684.12	10.6%	3,083,889,315.88
051705700100	BORNO STATE SCHOLARSHIPS BOARD	9,382,165,000.00	239,706,284.59	239,706,284.59	2.6%	9,142,458,715.41
051705800100	BORNO STATE INFORMATION AND COMMUNICATION TECHNOLOGY DEVELOPMENT AGENCY (BICT	2,973,781,000.00	-	-	0.0%	2,973,781,000.00
051705900100	BORNO STATE ABBA ASHIGAR COLLEGE OF BUSINESS AND ADMINITRATIVE STUDIES KONDUGA	1,051,000,000.00	-	-	0.0%	1,051,000,000.00
051707400100	BORNO STATE MOHAMET LAWAN COLLEGE OF AGRICULTURE	1,613,000,000.00	140,399,625.00	140,399,625.00	8.7%	1,472,600,375.00
051707500100	BORNO STATE MOHAMMED GONI COLLEGE OF LEGAL & ISLAMIC STUDIES	1,102,000,000.00	-	-	0.0%	1,102,000,000.00
052100000000	MINISTRY OF HEALTH AND HUMAN SERVICES	67,191,559,000.00	5,957,300,814.66	5,957,300,814.66	8.9%	61,234,258,185.34
052100100100	MINISTRY OF HEALTH AND HUMAN SERVICES	23,127,625,000.00	3,512,745,422.04	3,512,745,422.04	15.2%	19,614,879,577.96
052100200100	BORNO STATE CONTRIBUTORY HEALTH CARE MANAGEMENT AGENCY	1,296,248,000.00	220,456,525.88	220,456,525.88	17.0%	1,075,791,474.12
052100300100	BORNO STATE PRIMARY HEALTHCARE DEVELOPMENT BOARD (BSPHCDB)	8,746,997,000.00	730,880,029.86	730,880,029.86	8.4%	8,016,116,970.14
052110200100	BORNO STATE HOSPITALS MANAGEMENT BOARD (HMB)	10,564,293,000.00	125,130,000.00	125,130,000.00	1.2%	10,439,163,000.00
052110400100	BORNO STATE COLLEGES OF NURSING SCIENCES	590,000,000.00	7,455,100.00	7,455,100.00	1.3%	582,544,900.00
052110600100	BORNO STATE COLLEGE OF HEALTH TECHNOLOGY	125,500,000.00	6,351,500.00	6,351,500.00	5.1%	119,148,500.00
052100800100	BORNO STATE UNIVERSITY TEACHING HOSPITAL (BSUTH)	22,554,571,000.00	1,354,282,236.88	1,354,282,236.88	6.0%	21,200,288,763.12
052100900100	BORNO STATE DRUGS AND MEDICAL CONSUMABLES MANAGEMENT AGENCY (BODMA)	186,325,000.00	-	-	0.0%	186,325,000.00
05350000000	MINISTRY OF ENVIRONMENT	19,827,731,000.00	127,916,657.30	127,916,657.30	0.6%	19,699,814,342.70
053500100100	MINISTRY OF ENVIRONMENT	18,070,391,000.00	85,524,000.00	85,524,000.00	0.5%	17,984,867,000.00
053501600100	BORNO STATE ENVIRONMENTAL PROTECTION AGENCY (BOSEPA)	217,340,000.00	-	-	0.0%	217,340,000.00
053505500100	BORNO STATE AGENCY FOR GREAT GREEN WALL	1,500,000,000.00	42,392,657.30	42,392,657.30	2.8%	1,457,607,342.70
053505600100	BORNO STATE AFORESTATION PROJECT	20,000,000.00	-	-	0.0%	20,000,000.00
053505900100	BORNO STATE WATER-SHED MANAGEMENT AGENCY	20,000,000.00	-	-	0.0%	20,000,000.00
05390000000	MINISTRY OF YOUTH, SPORTS & POVERTY ALLEVIATION	13,880,000,000.00	1,605,572,700.00	1,605,572,700.00	11.6%	12,274,427,300.00
053900100100	MINISTRY OF YOUTH, SPORTS & POVERTY ALLEVIATION	6,770,000,000.00	1,605,572,700.00	1,605,572,700.00	23.7%	5,164,427,300.00
053905100100	BORNO STATE SPORTS COUNCIL	10,000,000.00	-	-	0.0%	10,000,000.00
053905700100	BORNO STATE SOCIAL INVESTMENT MANAGEMENT PROGRAMME	7,100,000,000.00	-	-	0.0%	7,100,000,000.00
05510000000	MINISTRY FOR LOCAL GOVERNMENT AND EMIRATE AFFAIRS	6,729,015,000.00	-	-	0.0%	6,729,015,000.00
055100100100	MINISTRY FOR LOCAL GOVERNMENT AND EMIRATE AFFAIRS	6,729,015,000.00	-	-	0.0%	6,729,015,000.00
05640000000	MINISTRY OF RELIGIOUS AFFAIRS	4,131,800,000.00	904,747,504.00	904,747,504.00	21.9%	3,227,052,496.00
056400100100	MINISTRY OF RELIGIOUS AFFAIRS	4,120,000,000.00	904,747,504.00	904,747,504.00	22.0%	3,215,252,496.00
056400200100	BORNO STATE ISLAMIC PREACHING BOARD	5,000,000.00	-	-	0.0%	5,000,000.00
056400300100	BORNO STATE COUNCIL OF ULAMAS	3,400,000.00	-	-	0.0%	3,400,000.00
056400400100	BORNO STATE ISLAMIC RESEARCH CENTER	3,400,000.00	-	-	0.0%	3,400,000.00

Table 8: Other Expenditure by Administrative Classification

Borno State Government Budget Performance Report 2025 Q1 - Other Expenditure by Administrative Classification

Code	Adminstrative Unit	2025 Original Budget	2025 Q1 Performance	2025 Performance Year to Date (Q1)	% Performance Year to Date against 2025 Original Budget	Balance (against Original Budget)
	Total Other Expenditure	23,415,630,000.00	2,950,037,584.39	<i>2,950,037,584.39</i>	<u>12.6%</u>	20,465,592,415.62
01000000000	ADMINISTRATION SECTOR	2,605,000,000.00	20,000,000.00	20,000,000.00	0.8%	2,585,000,000.00
011100000000	GOVERNOR'S OFFICE	605,000,000.00	10,000,000.00	10,000,000.00	1.7%	595,000,000.00
011100100100	GOVERNMENT HOUSE	600,000,000.00	10,000,000.00	10,000,000.00	1.7%	590,000,000.00
011100100200	DEPUTY GOVERNOR'S OFFICE	5,000,000.00	-	-	0.0%	5,000,000.00
01620000000	MINISTRY OF INTER-GOVERNMENTAL AFFAIRS AND SPECIAL DUTIES	2,000,000,000.00	10,000,000.00	10,000,000.00	0.5%	1,990,000,000.00
016200100100	MINISTRY OF INTER-GOVERNMENTAL AFFAIRS AND SPECIAL DUTIES	2,000,000,000.00	10,000,000.00	10,000,000.00	0.5%	1,990,000,000.00
02000000000	ECONOMIC SECTOR	20,800,380,000.00	2,930,037,584.39	2,930,037,584.39	14.1%	17,870,342,415.62
02200000000	MINISTRY OF FINANCE AND ECONOMIC DEVELOPMENT	20,500,000,000.00	2,929,967,584.39	2,929,967,584.39	14.3%	17,570,032,415.62
022000100100	MINISTRY OF FINANCE AND ECONOMIC DEVELOPMENT	20,500,000,000.00	2,929,967,584.39	2,929,967,584.39	14.3%	17,570,032,415.62
022200000000	MINISTRY OF TRADE, INVESTMENT AND TOURISM	15,500,000.00	-	-	0.0%	15,500,000.00
022200100100	MINISTRY OF TRADE, INVESTMENT AND TOURISM	10,000,000.00	-	-	0.0%	10,000,000.00
022201800100	BORNO INVESTMENT COMPANY LTD	5,500,000.00	-	-	0.0%	5,500,000.00
02290000000	MINISTRY OF TRANSPORT AND ENERGY	1,500,000.00	70,000.00	70,000.00	4.7%	1,430,000.00
022905300100	BORNO STATE EXPRESS TRANSPORT CORPORATION	1,500,000.00	70,000.00	70,000.00	4.7%	1,430,000.00
02520000000	MINISTRY OF WATER RESOURCES	83,380,000.00	-	-	0.0%	83,380,000.00
025210300100	BORNO STATE RURAL WATER SUPPLY AND SANITATION AGENCY (RUWASSA)	83,380,000.00	-	-	0.0%	83,380,000.00
02560000000	MINISTRY OF RECONSTRUCTION, REHABILITATION AND RESETTLEMENT (MRRR)	200,000,000.00	-	-	0.0%	200,000,000.00
025600100100	MINISTRY OF RECONSTRUCTION, REHABILITATION AND RESETTLEMENT (MRRR)	200,000,000.00	-	-	0.0%	200,000,000.00
05000000000	SOCIAL SECTOR	10,250,000.00	-	-	0.0%	10,250,000.00
05170000000	MINISTRY OF EDUCATION, SCIENCE, TECHNOLOGY AND INNOVATION	10,250,000.00	-	-	0.0%	10,250,000.00
051705700100	BORNO STATE SCHOLARSHIPS BOARD	10,000,000.00	-	-	0.0%	10,000,000.00
051705900100	BORNO STATE ABBA ASHIGAR COLLEGE OF BUSINESS AND ADMINITRATIVE STUDIES KONDUGA	250,000.00	-	-	0.0%	250,000.00

2.D Expenditure by Economic Classification

Table 9: Total Expenditure by Economic Classification

Code	Economic	2025 Original Budget	2025 Q1 Performance	2025 Performance Year to Date (Q1)	% Performance Year to Date against 2025 Original Budget	Balance (against Original Budget)
	Total Expenditure	615,857,950,000.00	83,414,396,181.71	83,414,396,181.71	13.5%	532,443,553,818.29
2	EXPENDITURES	<u>615,857,950,000.00</u>	<u>83,414,396,181.71</u>	<u>83,414,396,181.71</u>	<u>13.5%</u>	<u>532,443,553,818.29</u>
21	PERSONNEL COST	<u> </u>	<u>16,437,021,816.43</u>	<u>16,437,021,816.43</u>	<u>24.2%</u>	<u>51,428,502,183.57</u>
2101	SALARY	33,416,165,000.00	6,649,993,175.52	6,649,993,175.52	19.9%	26,766,171,824.48
210101	SALARIES AND WAGES	33,416,165,000.00	6,649,993,175.52	6,649,993,175.52	19.9%	26,766,171,824.48
21010101	SALARY	32,916,165,000.00	6,513,100,830.40	6,513,100,830.40	19.8%	26,403,064,169.60
21010103	CONSOLIDATED REVENUE FUND CHARGE- SALARIES	500,000,000.00	136,892,345.12	136,892,345.12	27.4%	363,107,654.88
2102	ALLOWANCES AND SOCIAL CONTRIBUTION	9,342,009,000.00	384,787,083.98	384,787,083.98	4.1%	8,957,221,916.02
210201	ALLOWANCES	7,340,341,000.00	384,508,090.98	384,508,090.98	5.2%	6,955,832,909.02
21020101	NON REGULAR ALLOWANCES	6,637,171,000.00	373,708,090.98	373,708,090.98	5.6%	6,263,462,909.02
21020102	OUTFIT ALLOWANCE	52,400,000.00	-	-	0.0%	52,400,000.00
21020104	FURNITURE ALLOWANCE	350,770,000.00	-	-	0.0%	350,770,000.00
21020105	NYSC ACTIVITIES & ALLOWANCE	300,000,000.00	10,800,000.00	10,800,000.00	3.6%	289,200,000.00
210202	SOCIAL CONTRIBUTIONS	2,001,668,000.00	278,993.00	278,993.00	0.0%	2,001,389,007.00
21020201	NHIS CONTRIBUTION	1,000,000,000.00	-	-	0.0%	1,000,000,000.00
21020202	CONTRIBUTORY PENSION	1,000,608,000.00	-	-	0.0%	1,000,608,000.00
21020203	GROUP LIFE INSURANCE	1,060,000.00	278,993.00	278,993.00	26.3%	781,007.00
2103	SOCIAL BENEFITS	25,107,350,000.00	9,402,241,556.93	9,402,241,556.93	37.4%	15,705,108,443.07
210301	SOCIAL BENEFITS	25,107,350,000.00	9,402,241,556.93	9,402,241,556.93	37.4%	15,705,108,443.07
21030101	GRATUITY	10,000,000,000.00	6,773,885,089.10	6,773,885,089.10	67.7%	3,226,114,910.90
21030102	PENSION	14,107,350,000.00	2,428,356,467.83	2,428,356,467.83	17.2%	11,678,993,532.17
21030103	DEATH BENEFITS	1,000,000,000.00	200,000,000.00	200,000,000.00	20.0%	800,000,000.00
22	OTHER RECURRENT COSTS	<u>174,313,180,000.00</u>	<u>14,102,449,448.98</u>	<u>14,102,449,448.98</u>	<u>8.1%</u>	<u>160,210,730,551.02</u>
2202	OVERHEAD COST	150,897,550,000.00	11,152,411,864.60	11,152,411,864.60	7.4%	139,745,138,135.40
220201	TRAVEL & TRANSPORT - GENERAL	21,558,175,000.00	1,442,943,681.97	1,442,943,681.97	6.7%	20,115,231,318.03
22020101	LOCAL TRAVEL & TRANSPORT: TRAINING	5,266,942,000.00	241,566,860.25	241,566,860.25	4.6%	5,025,375,139.75
22020102	LOCAL TRAVEL & TRANSPORT: OTHERS	7,511,572,000.00	760,468,550.00	760,468,550.00	10.1%	6,751,103,450.00
22020103	INTERNATIONAL TRAVEL & TRANSPORT: TRAINING	2,226,736,000.00	61,133,643.00	61,133,643.00	2.7%	2,165,602,357.00
22020104	INTERNATIONAL TRAVEL & TRANSPORT: OTHERS	6,552,925,000.00	379,774,628.72	379,774,628.72	5.8%	6,173,150,371.28
220202	UTILITIES - GENERAL	2,227,589,000.00	149,740,588.79	149,740,588.79	6.7%	2,077,848,411.21
22020201	ELECTRICITY CHARGES	1,867,089,000.00	138,129,479.79	138,129,479.79	7.4%	1,728,959,520.21
22020202	TELEPHONE CHARGES	7,104,000.00	540,125.00	540,125.00	7.6%	6,563,875.00
22020203	INTERNET ACCESS CHARGES	171,734,000.00	6,891,700.00	6,891,700.00	4.0%	164,842,300.00
22020204	SATELLITE BROADCASTING ACCESS CHARGES	125,242,000.00	2,577,200.00	2,577,200.00	2.1%	122,664,800.00
22020205	WATER RATES	11,770,000.00	-	-	0.0%	11,770,000.00
22020206	SEWERAGE CHARGES	7,400,000.00	859,000.00	859,000.00	11.6%	6,541,000.00
22020208	SOFTWARE CHARGES/ LICENSE RENEWAL	37,250,000.00	743,084.00	743,084.00	2.0%	36,506,916.00
220203	MATERIALS & SUPPLIES - GENERAL	10,976,346,000.00	857,644,596.25	857,644,596.25	7.8%	10,118,701,403.75
22020301	OFFICE STATIONERIES / COMPUTER CONSUMABLES	1,672,126,000.00	122,353,075.00	122,353,075.00	7.3%	1,549,772,925.00
22020302	BOOKS	230,602,000.00	1,807,700.00	1,807,700.00	0.8%	228,794,300.00
22020303	NEWSPAPERS	16,850,000.00	52,000.00	52,000.00	0.3%	16,798,000.00
22020304	MAGAZINES & PERIODICALS	18,915,000.00	7,020,000.00	7,020,000.00	37.1%	11,895,000.00
22020305	PRINTING OF NON SECURITY DOCUMENTS	799,038,000.00	56,635,760.00	56,635,760.00	7.1%	742,402,240.00
22020306	PRINTING OF SECURITY DOCUMENTS	524,708,000.00	22,866,350.00	22,866,350.00	4.4%	501,841,650.00
22020307	DRUGS/LABORATORY/MEDICAL SUPPLIES	2,841,600,000.00	798,000.00	798,000.00	0.0%	2,840,802,000.00
22020308	FIELD & CAMPING MATERIALS SUPPLIES	85,000.00	-	-	0.0%	85,000.00
22020309	UNIFORMS & OTHER CLOTHING	382,565,000.00	16,800,200.00	16,800,200.00	4.4%	365,764,800.00
22020310	TEACHING AIDS / INSTRUCTION MATERIALS	1,545,120,000.00	8,711,511.25	8,711,511.25	0.6%	1,536,408,488.75
22020311	FOOD STUFF / CATERING MATERIALS SUPPLIES	2,944,737,000.00	620,600,000.00	620,600,000.00	21.1%	2,324,137,000.00
220204	MAINTENANCE SERVICES - GENERAL	8,825,820,000.00	306,815,126.25	306,815,126.25	3.5%	8,519,004,873.75
22020401	MAINTENANCE OF MOTOR VEHICLE / TRANSPORT EQUIPMENT	2,818,366,000.00	75,712,775.00	75,712,775.00	2.7%	2,742,653,225.00

Code Economic 2025 Q1 Perform 22020402 MAINTENANCE OF OFFICE FURNITURE 559,942,000.00 45,043,7 22020403 MAINTENANCE OF OFFICE BUILDING / RESIDENTIAL QTRS 1,338,470,000.00 104,307,5 22020404 MAINTENANCE OF OFFICE / TEQUIPMENTS 399,954,000.00 105,573,8 22020405 MAINTENANCE OF PLANTS/GENERATORS 626,335,000.00 32,182,5 22020410 MAINTENANCE OF STREET LIGHTINGS 200,000,000.00 21,611,2 22020411 MAINTENANCE OF COMMUNICATION EQUIPMENTS 11,300,000.00 3,700,0 22020413 MINOR ROAD MAINTENANCE 5572,223,000.00 12,650,000.00 13,683,5 22020501 LOCAL TRAINING 4,784,351,000.00 225,452,8 2202050 11,187,872,000.00 4,325,3 22020502 OTHER SERVICES 60,745,784 40,738,021,000.00 225,452,8 22020503 LOCAL TRAINING 4,784,351,000.00 225,452,8 22020504 OTHER SERVICES 17,7850,000.00 4,325,32 2202060 OTHER SERVICES 177,850,000.00 2,859,438,72 22	Year to Date (Q1) 86.25 45,043,786.25 00.00 104,307,500.00 15.00 10,573,815.00 50.00 32,182,550.00	7.8% 2.6%	Original Budget) 514,898,213.75
22020403 MAINTENANCE OF OFFICE BUILDING / RESIDENTIAL QTRS 1,338,470,000.00 104,307,5 22020404 MAINTENANCE OF OFFICE / IT EQUIPMENTS 399,954,000.00 105,73,8 22020405 MAINTENANCE OF PLANTS/GENERATORS 626,355,000.00 32,182,5 22020406 OTHER MAINTENANCE OF STREET LIGHTINGS 220,000,000.00 220,000,000.00 22020411 MAINTENANCE OF COMMUNICATION EQUIPMENTS 117,300,000.00 37,700,0 22020412 MAINTENANCE OF COMMUNICATION EQUIPMENTS 117,300,000.00 37,700,0 22020413 MINNOR ROAD MAINTENANCE 5,972,223,000.00 37,700,0 22020413 MINOR ROAD MAINTENANCE 5,972,223,000.00 229,778,14 2202051 LCCAL TRAINING 1,187,877,000.00 4,325,32 2202060 OTHER SERVICES - GENERAL 40,738,021,000.00 2,859,438,72 22020601 SECURITY SERVICES 7,211,988,000.00 22,459,85 22020602 OFHER SERVICES 60,738,243,000.00 2,459,85,600.00 22020603 RESIDENTIAL RENT 171,88,000.00 2,545,986,62 22020604 SECURITY VORE (INCLUDIN	00.00 104,307,500.00 15.00 10,573,815.00 50.00 32,182,550.00	7.8% 2.6%	
22020404 MAINTENANCE OF OFRICE / IT EQUIPMENTS 399,954,000.00 10,573,8 22020405 MAINTENANCE OF PLANTS/GENERATORS 626,355,000.00 32,182,7 22020406 OTHER MAINTENANCE SERVICES 250,533,000.00 22,161,2 22020410 MAINTENANCE OF STREET LIGHTINGS 200,000,000.00 22020411 22020411 MAINTENANCE OF COMMUNICATION EQUIPMENTS 117,300,000.00 22020411 22020412 MAINTENANCE OF COMMUNICATION EQUIPMENTS 117,300,000.00 22020412 22020413 MINOR ROAD MAINTENANCE 5,572,223,000.00 227,78,14 22020501 LOCAL TRAINING 6ENERAL 5,572,223,000.00 228,752,8 22020502 INTERNATIONAL TRAINING 4,784,351,000.00 228,752,8 22020601 SECURITY SERVICES 7,211,988,000.00 6,855,5 22020602 OFFICE RENT 177,850,000.00 22,859,438,72 22020603 RESIDENTIAL RENT 251,328,000.00 25,459,86,6 22020604 SECURITY VOTE (INCLUDING OPERATIONS) 226,352,000.00 3,253,42 2202070 CONSULTING & PROFESSIONAL SERVICES - GEN	15.00 10,573,815.00 50.00 32,182,550.00	2.6%	4 00 1 100 -000
22020405 MAINTENANCE OF PLANTS/GENERATORS 626,355,000.00 32,182,5 22020406 OTHER MAINTENANCE SERVICES 220,533,000.00 21,611,2 22020410 MAINTENANCE OF STREET LIGHTINGS 200,000,000.00 22020411 MAINTENANCE OF COMMUNICATION EQUIPMENTS 117,300,000.00 3,700,00 22020412 MAINTENANCE OF COMMUNICATION EQUIPMENTS 12,500,000.00 3,700,00 22020413 MINOR ROAD MAINTENANCE 2,502,400,000.00 13,683,5 220205 TRAINING - GENERAL 5,972,223,000.00 229,778,14 22020502 INTERNATIONAL TRAINING 4,784,351,000.00 225,452,8 22020502 INTERNATIONAL TRAINING 4,784,351,000.00 225,452,8 22020502 INTERNATIONAL TRAINING 1,87,872,000.00 4,325,3 22020601 SECURITY SERVICES 7,211,988,000.00 302,745,8 22020602 OFFICE RENT 217,850,000.00 2,545,98,6 22020604 SECURITY OTE (INCLUDING OPERATIONS) 23,282,900.00 3,878,8 22020605 CLEANING & FUNGESTONAL SERVICES - GENERAL 2,362,352,00000 3,878,8<	50.00 32,182,550.00		1,234,162,500.00
22020406 OTHER MAINTENANCE SERVICES 250,533,000.00 21,611,2 22020410 MAINTENANCE OF STREET LIGHTINGS 200,000,000.00 22020411 MAINTENANCE OF COMMUNICATION EQUIPMENTS 117,300,000.00 22020412 MAINTENANCE OF COMMUNICATION EQUIPMENTS 117,300,000.00 22020413 MINOR ROAD MAINTENANCE 2,502,400,000.00 13,683,57 220205 TRAINING 6,872,272,3000.00 229,778,14 22020501 LOCAL TRAINING 4,784,351,000.00 225,452,8 22020502 INTERNATIONAL TRAINING 1,187,872,000.00 4,325,32 22020601 SECURITY SERVICES 7,211,988,000.00 302,745,8 22020601 SECURITY SERVICES 7,211,988,000.00 302,745,8 22020603 RESIDENTIAL RENT 251,328,000.00 254,55,98 22020604 SECURITY VOTE (INCLUDING OPERATIONS) 32,829,000,000 2,545,988,62 22020702 CONSULTING & PROFESSIONAL SERVICES - GENERAL 2,362,352,000.00 3,878,8 22020702 INFORMATION SERVICES 93,800,000 1,093,000.00 1,93,534,2 22020			389,380,185.00
22020406 OTHER MAINTENANCE SERVICES 250,533,000.00 21,611,21 22020410 MAINTENANCE OF STREET LIGHTINGS 200,000,000.00 22020411 MAINTENANCE OF COMMUNICATION EQUIPMENTS 117,300,000.00 22020412 MAINTENANCE OF COMMUNICATION EQUIPMENTS 112,500,000.00 3,700,00 22020413 MINOR ROAD MAINTENANCE 2,502,400,000.00 13,683,5 220205 TRAINING GENERAL 5972,223,000.00 229,778,14 22020501 LOCAL TRAINING 4,784,351,000.00 225,452,8 22020502 INTERNATIONAL TRAINING 4,784,351,000.00 228,452,8 22020503 INTERNATIONAL TRAINING 4,784,351,000.00 228,452,8 22020504 OTHER SERVICES 640,738,021,000.00 28,554,48,72 22020605 SECURITY SERVICES 7,211,988,000.00 302,745,8 22020604 SECURITY VOTE (INCLUDING OPERATIONS) 32,829,000,000.00 2,545,988,61 22020605 CLEANING & PROFESSIONAL SERVICES - GENERAL 2,362,352,000.00 367,81,8 22020702 INFORMATION TECHNOLOGY CONSULTING 379,798,000.00 1,93,80,200.00		5.1%	594,172,450.00
22020411 MAINTENANCE OF COMMUNICATION EQUIPMENTS 117,300,000.00 22020412 MAINTENANCE OF MARKETS/PUBLIC PLACES 12,500,000.00 3,700,0 22020413 MINOR ROAD MAINTENANCE 2,502,400,000.00 13,683,57 220205 TRAINING - GENERAL 5,972,223,000.00 225,452,8 22020501 LOCAL TRAINING 4,784,351,000.00 4,325,31 22020602 INTERNATIONAL TRAINING 11,17,870,000.00 4,325,33 22020603 INTERNATIONAL TRAINING 11,17,850,000.00 22,859,438,72 22020601 SECURITY SERVICES GENERAL 40,738,021,000.00 302,745,8 22020602 OFFICE RENT 17,7850,000.00 6,855,55 22020603 RESIDENTIAL RENT 22020604 SECURITY VOTE (INCLUDING OPERATIONS) 32,829,000,000 2,545,988,6 22020050 CLEANING & PROFESSIONAL SERVICES - GENERAL 2,362,352,000.00 3,878,8 22020701 FINANCIAL CONSULTING 17,19,490,000.00 193,63,534,2 22020702 INFORMATION TECHNOLOGY CONSULTING 379,798,600.00 1,093,00 22020703 LEGAL SERVICES		8.6%	228,921,800.00
22020411 MAINTENANCE OF COMMUNICATION EQUIPMENTS 117,300,000.00 22020412 MAINTENANCE OF MARKETS/PUBLIC PLACES 12,500,000.00 3,700,0 22020413 MINOR ROAD MAINTENANCE 2,502,400,000.00 13,683,57 220205 TRAINING - GENERAL 5,972,223,000.00 225,452,8 22020501 LOCAL TRAINING 4,784,351,000.00 4,325,31 22020602 INTERNATIONAL TRAINING 11,17,870,000.00 4,325,33 22020603 INTERNATIONAL TRAINING 11,17,850,000.00 22,859,438,72 22020601 SECURITY SERVICES GENERAL 40,738,021,000.00 302,745,8 22020602 OFFICE RENT 17,7850,000.00 6,855,55 22020603 RESIDENTIAL RENT 22020604 SECURITY VOTE (INCLUDING OPERATIONS) 32,829,000,000 2,545,988,6 22020050 CLEANING & PROFESSIONAL SERVICES - GENERAL 2,362,352,000.00 3,878,8 22020701 FINANCIAL CONSULTING 17,19,490,000.00 193,63,534,2 22020702 INFORMATION TECHNOLOGY CONSULTING 379,798,600.00 1,093,00 22020703 LEGAL SERVICES		0.0%	200,000,000.00
22020412 MAINTENANCE OF MARKETS/PUBLIC PLACES 12,500,000.00 3,700,00 22020413 MINOR ROAD MAINTENANCE 2,502,400,000.00 13,683,51 220205 TRAINING GENERAL 5,972,223,000.00 229,778,14 2202050 INTERNATIONAL TRAINING 1,187,872,000.00 225,73 2202060 OTHER SERVICES 40,738,021,000.00 2,859,438,72 22020601 SECURITY SERVICES 7,211,988,000.00 302,745,8 22020602 OFFICE RENT 177,850,000.00 6,855,51 22020603 RESIDENTIAL RENT 23,282,000,000.00 2,545,958,66 22020604 SECURITY VOTE (INCLIDING OPERATIONS) 32,829,000,000.00 2,545,958,66 22020605 CLEANING & FUMIGATION SERVICES 267,855,000.00 3,878,89 22020701 FINANCIAL CONSULTING & PROFESSIONAL SERVICES - GENERAL 2,362,352,000.00 1,613,57 22020702 INFORMATION TECHNOLOGY CONSULTING 171,940,000.00 1,623,53 22020704 ENGINEERING SERVICES 93,800,000 1,625,50 22020704 ENGINEERING SERVICES 113,8077,000.00 14		0.0%	117,300,000.00
22020413 MINOR ROAD MAINTENANCÉ 2,502,400,000.00 13,683,51 220205 TRAINING - GENERAL 5,972,223,000.00 229,778,14 22020501 LOCAL TRAINING 4,784,351,000.00 225,452,8 22020502 INTERNATIONAL TRAINING 1,187,872,000.00 4,255,3 2202060 OTHER SERVICES - GENERAL 40,738,021,000.00 2,859,438,72 22020601 SECURITY SERVICES - GENERAL 40,738,021,000.00 302,745,8 22020602 OFFICE RENT 7,211,988,000.00 302,745,8 22020603 RESIDENTIAL RENT 251,328,000.00 264,855,000.00 22020604 SECURITY VOTE (INCLUDING OPERATIONS) 32,829,000.00 2,454,598,66 22020605 CLEANING & FUMIGATION SERVICES - GENERAL 2,67,855,000.00 3,878,89 2202070 CONSULTING & PROFESSIONAL SERVICES - GENERAL 2,362,352,000.00 956,745,78 22020702 INFORMATION TECHNOLOGY CONSULTING 1,719,940,000.00 923,534,2 22020702 INFORMATION TECHNOLOGY CONSULTING 13,077,000.00 11,615,5 22020704 ENGINEERING SERVICES 93,800,00	00.00 3,700,000.00	29.6%	8,800,000.00
220205 TRAINING - GENERAL 5,972,223,000.00 229,778,14 22020501 LOCAL TRAINING 4,784,351,000.00 225,452,8 22020502 INTERNATIONAL TRAINING 1,187,872,000.00 4,325,33 22020502 OTHER SERVICES - GENERAL 40,738,021,000.00 2,859,438,72 22020601 SECURITY SERVICES 7,211,988,000.00 302,745,8 22020602 OFFICE RENT 177,850,000.00 6,855,5 22020603 RESIDENTIAL RENT 251,328,000.00 2 22020604 SECURITY VOTE (INCLUDING OPERATIONS) 32,829,000,000.00 2,878,88 22020605 CLEANING & RUMIGATION SERVICES GENERAL 2,362,352,000.00 3,878,8 22020702 CONSULTING & PROFESSIONAL SERVICES - GENERAL 2,362,352,000.00 1,93,07 22020702 INFORMATION TECHNOLOGY CONSULTING 1,719,940,000.00 223,534,27 22020703 LEGAL SERVICES 93,800,000.00 14,625,33 22020704 ENGINEERING SERVICES 93,800,000.00 14,625,33 22020705 ARCHITECTURAL SERVICES 11,200,000.00 26,627,72 </td <td></td> <td>0.5%</td> <td>2,488,716,500.00</td>		0.5%	2,488,716,500.00
22020501 LOCAL TRAINING 4,784,351,000.00 225,452,8 22020502 INTERNATIONAL TRAINING 1,187,872,000.00 4,325,33 220206 OTHER SERVICES - GENERAL 40,738,021,000.00 2,859,438,72 22020601 SECURITY SERVICES 7,211,988,000.00 302,745 22020602 OFFICE RENT 177,850,000.00 6,855,51 22020603 RESIDENTIAL RENT 251,328,000.00 2,454,558,60 22020605 CLEANING & FUMIGATION SERVICES 267,855,000.00 3,878,88 2202070 CONSULTING & PROFESSIONAL SERVICES - GENERAL 2,362,352,000.00 923,534,2 22020701 FINANCIAL CONSULTING 1,719,940,000.00 11,093,00 22020702 INFORMATION TECHNOLOGY CONSULTING 379,798,000.00 11,093,00 22020703 LEGAL SERVICES 93,800,000.00 14,625,33 22020704 ENGINEERING SERVICES 93,800,000.00 14,625,37 22020705 ARCHITECTURAL SERVICES 93,800,000.00 14,625,37 22020705 ARCHITECTURAL SERVICES 93,800,000.00 14,625,37 <td< td=""><td></td><td>3.8%</td><td>5,742,444,850.25</td></td<>		3.8%	5,742,444,850.25
22020502 INTERNATIONAL TRAINING 1,187,872,000.00 4,325,33 2202066 OTHER SERVICES - GENERAL 40,738,021,000.00 2,859,438,72 22020601 SECURITY SERVICES 7,211,988,000.00 302,745,8 22020602 OFFICE RENT 177,850,000.00 6,855, 22020603 RESIDENTIAL RENT 251,328,000.00 2,545,958,6 22020604 SECURITY VOTE (INCLUDING OPERATIONS) 32,829,000,000.00 2,545,958,6 22020605 CLEANING & FUMIGATION SERVICES 267,855,000.00 3,878,8 22020707 CONSULTING & PROFESSIONAL SERVICES - GENERAL 2,362,352,000.00 956,745,78 22020702 INFORMATION TECHNOLOGY CONSULTING 11,719,940,000.00 11,615,37 22020702 INFORMATION SERVICES 93,800,000.00 14,625,3 22020704 ENGINEERING SERVICES 93,800,000.00 14,625,37 22020705 ARCHITECTURAL SERVICES 93,800,000.00 14,625,37 22020706 SURVEYING SERVICES 113,077,000.00 11,625,37 22020705 ARCHITECTURAL SERVICES 93,800,000.00 56,627,77		4.7%	4,558,898,150.25
220206 OTHER SERVICES - GENERAL 40,738,021,000.00 2,859,438,72 22020601 SECURITY SERVICES 7,211,988,000.00 302,745,8 22020602 OFFICE RENT 177,850,000.00 6,855,59 22020603 RESIDENTIAL RENT 2251,328,000.00 22020604 22020604 SECURITY VOTE (INCLUDING OPERATIONS) 32,829,000,000.00 2,545,958,60 22020605 CLEANING & FUMIGATION SERVICES 267,355,000.00 3,878,8 22020707 CONSULTING & PROFESSIONAL SERVICES - GENERAL 2,362,352,000.00 956,7478,78 22020702 INFORMATION TECHNOLOGY CONSULTING 117,19,940,000.00 923,534,2 22020702 INFORMATION TECHNOLOGY CONSULTING 379,798,000.00 11,615,53 22020704 ENGINEERING SERVICES 93,800,000.00 14,615,53 22020705 ARCHITECTURAL SERVICES 93,800,000 26,600,00 22020706 SURVEYING SERVICES 93,800,000 14,625,77 22020706 SURVEYING SERVICES 93,800,000 26,600,75,000.00 22020706 SURVEYING SERVICES 92,622,453,000.00 26,600,9			1,183,546,700.00
22020601 SECURITY SERVICES 7,211,988,000.00 302,745,8 22020602 OFFICE RENT 177,850,000.00 6,855,5 22020603 RESIDENTIAL RENT 251,328,000.00 2,545,958,6 22020604 SECURITY VOTE (INCLUDING OPERATIONS) 32,829,000,000.00 2,545,958,6 22020605 CLEANING & FUMIGATION SERVICES 267,855,000.00 3,878,8 22020701 FINANCIAL CONSULTING 2,362,352,000.00 956,745,78 22020702 INFORMATION TECHNOLOGY CONSULTING 379,798,000.00 1,093,00 22020703 LEGAL SERVICES 113,077,000.00 11,615,5 22020704 ENGINEERING SERVICES 93,800,000.00 14,625,33 22020705 ARCHITECTURAL SERVICES 93,800,000.00 14,625,33 22020706 SURVEYING SERVICES 113,007,000.00 14,625,33 22020708 MEDICAL CONSULTING 28,715,000.00 250,00 22020708 MEDICAL CONSULTING 28,715,000.00 5,627,72 22020801 MOTOR VEHICLE FUEL COST 2,624,633,000.00 340,347,02 22020802		7.0%	37,878,582,276.43
22020602 OFFICE RENT 177,850,000.00 6,855,51 22020603 RESIDENTIAL RENT 251,328,000.00 22020604 22020604 SECURITY VOTE (INCLUDING OPERATIONS) 32,829,000,000.00 2,545,958,61 22020605 CLEANING & FUMIGATION SERVICES 267,855,000.00 3,878,88 2202070 CONSULTING & PROFESSIONAL SERVICES - GENERAL 2,362,352,000.00 923,534,2 22020701 FINANCIAL CONSULTING 1,719,940,000.00 923,534,2 22020702 INFORMATION TECHNOLOGY CONSULTING 379,798,000.00 11,093,00 22020703 LEGAL SERVICES 93,800,000.00 14,625,33 22020704 ENGINEERING SERVICES 93,800,000.00 14,625,33 22020705 ARCHITECTURAL SERVICES 93,800,000.00 14,625,33 22020706 SURVEYING SERVICES 11,200,000.00 5,627,72 22020708 MEDICAL CONSULTING 28,715,000.00 28,717,789 22020708 MEDICAL CONSULTING 2,622,453,000.00 340,347,02 22020801 MOTOR VEHICLE FUEL COST 2,622,453,000.00 340,347,02 <t< td=""><td></td><td>4.2%</td><td>6,909,242,182.30</td></t<>		4.2%	6,909,242,182.30
22020603 RESIDENTIAL RENT 251,328,000.00 22020604 SECURITY VOTE (INCLUDING OPERATIONS) 32,829,000,000.00 2,545,958,6 22020605 CLEANING & FUMIGATION SERVICES 267,855,000.00 3,878,8 220207 CONSULTING & PROFESSIONAL SERVICES - GENERAL 2,362,352,000.00 956,745,78 22020701 FINANCIAL CONSULTING 1,719,940,000.00 923,534,2 22020702 INFORMATION TECHNOLOGY CONSULTING 379,798,000.00 1,093,00 22020703 LEGAL SERVICES 113,077,000.00 11,615,53 22020704 ENGINEERING SERVICES 93,800,000.00 14,625,33 22020705 ARCHITECTURAL SERVICES 15,822,000.00 256,00 22020706 SURVEYING SERVICES 15,822,000.00 256,00 22020706 SURVEYING SERVICES 11,200,000.00 5,627,72 22020708 MEDICAL CONSULTING 28,715,000.00 28,715,789 22020801 MOTOR VEHICLE FUEL COST 2,622,453,000.00 340,347,02 22020802 OTHER TRANSPORT EQUIPMENT FUEL COST 248,644,000.00 787,33 2		3.9%	
22020604 SECURITY VOTE (INCLUDING OPERATIONS) 32,829,000,000.00 2,545,958,60 22020605 CLEANING & FUMIGATION SERVICES 267,855,000.00 3,878,80 22020701 FINANCIAL CONSULTING & PROFESSIONAL SERVICES - GENERAL 2,362,352,000.00 956,745,78 22020701 FINANCIAL CONSULTING 1,719,940,000.00 923,534,2 22020702 INFORMATION TECHNOLOGY CONSULTING 379,798,000.00 1,093,00 22020703 LEGAL SERVICES 93,800,000.00 14,615,51 22020704 ENGINEERING SERVICES 93,800,000.00 14,615,51 22020705 ARCHITECTURAL SERVICES 93,800,000.00 14,625,72 22020706 SURVEYING SERVICES 11,200,000.00 5,627,72 22020708 MEDICAL CONSULTING 28,715,000.00 26,620,975,000.00 22020708 MEDICAL CONSULTING 28,715,000.00 11,64,377,89 22020801 MOTOR VEHICLE FUEL COST 2,622,453,000.00 340,347,0 22020802 OTHER TRANSPORT EQUIPMENT FUEL COST 248,644,000.00 787,3 22020803 PLANT / GENERATOR FUEL COST 5,729,878,000.	00.00 6,855,500.00		170,994,500.00
22020605 CLEANING & FUMIGATION SERVICES 267,855,000.00 3,878,8 220207 CONSULTING & PROFESSIONAL SERVICES - GENERAL 2,362,352,000.00 956,745,78 22020701 FINANCIAL CONSULTING 1,719,940,000.00 923,534,2 22020702 INFORMATION TECHNOLOGY CONSULTING 379,798,000.00 1,039,797,000.00 22020703 LEGAL SERVICES 113,077,000.00 11,615,51 22020704 ENGINEERING SERVICES 93,800,000.00 14,625,32 22020705 ARCHITECTURAL SERVICES 93,800,000.00 5,627,72 22020706 SURVEYING SERVICES 11,200,000.00 5,627,72 22020708 MEDICAL CONSULTING 28,715,000.00 28,01,72 22020708 MEDICAL CONSULTING 28,715,000.00 1,64,377,89 22020801 MOTOR VEHICLE FUEL COST 2,622,453,000.00 340,347,0 22020802 OTHER TRANSPORT EQUIPMENT FUEL COST 248,644,000.00 78,73 22020803 PLANT / GENERATOR FUEL COST 5,729,878,000.00 823,243,1 220209 FINANCIAL CHARGES - GENERAL 86,296,000.00 32,326,31 <td></td> <td>0.0%</td> <td>251,328,000.00</td>		0.0%	251,328,000.00
220207 CONSULTING & PROFESSIONAL SERVICES - GENERAL 2,362,352,000.00 956,745,78 22020701 FINANCIAL CONSULTING 1,719,940,000.00 923,534,2 22020702 INFORMATION TECHNOLOGY CONSULTING 379,798,000.00 1,093,00 22020703 LEGAL SERVICES 113,077,000.00 11,615,037 22020704 ENGINEERING SERVICES 93,800,000.00 14,625,33 22020705 ARCHITECTURAL SERVICES 93,800,000.00 256,00 22020706 SURVEYING SERVICES 11,200,000.00 256,00 22020708 MEDICAL CONSULTING 28,715,000.00 28,717,789 22020801 MOTOR VEHICLE FUEL COST 2,622,453,000.00 340,347,02 22020802 OTHER TRANSPORT EQUIPMENT FUEL COST 246,644,000.00 787,33 22020803 PLANT / GENERATOR FUEL COST 5,729,878,000.00 823,243,43 220209 FINANCIAL CHARGES - GENERAL 86,0296,000.00 32,243,43		7.8%	30,283,041,394.13
22020701 FINANCIAL CONSULTING 1,719,940,000.00 923,534,2 22020702 INFORMATION TECHNOLOGY CONSULTING 379,798,000.00 1,093,00 22020703 LEGAL SERVICES 113,077,000.00 11,615,53 22020704 ENGINEERING SERVICES 93,800,000.00 14,625,33 22020705 ARCHITECTURAL SERVICES 93,800,000.00 256,00 22020706 SURVEYING SERVICES 15,822,000.00 256,00 22020706 SURVEYING SERVICES 11,200,000.00 5,627,72 22020708 MEDICAL CONSULTING 28,715,000.00 26,622,453,000.00 22020805 FUEL & LUBRICANTS - GENERAL 8,600,975,000.00 1,164,377,89 22020802 OTHER TRANSPORT EQUIPMENT FUEL COST 2,622,453,000.00 340,347,02 22020802 OTHER TRANSPORT EQUIPMENT FUEL COST 248,644,000.00 787,33 22020803 PLANT / GENERATOR FUEL COST 5,729,878,000.00 823,243,43 220209 FINANCIAL CHARGES - GENERAL 86,296,000.00 32,250,31		1.4%	263,976,200.00
22020702 INFORMATION TECHNOLOGY CONSULTING 379,798,000.00 1,093,0 22020703 LEGAL SERVICES 113,077,000.00 11,615,5 22020704 ENGINEERING SERVICES 93,800,000.00 14,625,3 22020705 ARCHITECTURAL SERVICES 93,800,000.00 14,625,3 22020706 SURVEYING SERVICES 11,200,000.00 250,00 22020708 MEDICAL CONSULTING 28,715,000.00 5,627,77 22020708 FUEL & LUBRICANTS - GENERAL 8,600,975,000.00 1,164,377,89 22020801 MOTOR VEHICLE FUEL COST 2,622,453,000.00 340,347,0 22020802 OTHER TRANSPORT EQUIPMENT FUEL COST 248,644,000.00 787,37 22020803 PLANT / GENERATOR FUEL COST 5,729,878,000.00 823,243,1 22020804 PLANT / GENERATOR FUEL COST 5,729,878,000.00 823,243,2 22020803 PLANT / GENERATOR FUEL COST 5,729,878,000.00 823,243,2 220209 FINANCIAL CHARGES - GENERAL 86,296,000.00 3,250,31		40.5%	1,405,606,217.05
22020703 LEGAL SERVICES 113,077,000.00 11,615,5 22020704 ENGINEERING SERVICES 93,800,000.00 14,625,3 22020705 ARCHITECTURAL SERVICES 93,800,000.00 250,00 22020706 SURVEYING SERVICES 11,200,000.00 5,627,72 22020708 MEDICAL CONSULTING 28,715,000.00 28,715,000.00 22020801 MOTOR VEHICLE FUEL COST 2,622,453,000.00 340,347,02 22020802 OTHER TRANSPORT EQUIPMENT FUEL COST 248,644,000.00 787,33 22020903 PLANT / GENERATOR FUEL COST 5,729,878,000.00 823,243,1 2202090 FINANCIAL CHARGES - GENERAL 86,296,000.00 32,250,31		53.7%	796,405,789.55
22020704 ENGINEERING SERVICES 93,800,000.00 14,625,33 22020705 ARCHITECTURAL SERVICES 15,822,000.00 250,00 22020706 SURVEYING SERVICES 11,200,000.00 5,627,72 22020708 MEDICAL CONSULTING 28,715,000.00 28,715,000.00 22020801 MOTOR VEHICLE FUEL COST 2,622,453,000.00 340,347,02 22020802 OTHER TRANSPORT EQUIPMENT FUEL COST 246,644,000.00 787,33 22020803 PLANT / GENERATOR FUEL COST 5,729,878,000.00 823,243,2 2202090 FINANCIAL CHARGES - GENERAL 86,296,000.00 323,250,31		0.3%	378,705,000.00
22020705 ARCHITECTURAL SERVICES 15,822,000.00 250,00 22020706 SURVEYING SERVICES 11,200,000.00 5,627,72 22020708 MEDICAL CONSULTING 28,715,000.00 28,715,000.00 220208 FUEL & LUBRICANTS - GENERAL 8,600,975,000.00 1,164,377,89 22020801 MOTOR VEHICLE FUEL COST 2,622,453,000.00 340,347,02 22020802 OTHER TRANSPORT EQUIPMENT FUEL COST 248,644,000.00 787,33 22020803 PLANT / GENERATOR FUEL COST 5,729,878,000.00 823,243,4 220209 FINANCIAL CHARGES - GENERAL 86,296,000.00 32,250,31	00.00 11,615,500.00	10.3%	101,461,500.00
22020706 SURVEYING SERVICES 11,200,000.00 5,627,72 22020708 MEDICAL CONSULTING 28,715,000.00 28,715,000.00 2202080 FUEL & LUBRICANTS - GENERAL 8,600,975,000.00 1,164,377,89 22020801 MOTOR VEHICLE FUEL COST 2,622,453,000.00 340,347,00 22020802 OTHER TRANSPORT EQUIPMENT FUEL COST 248,644,000.00 787,33 22020803 PLANT / GENERATOR FUEL COST 5,729,878,000.00 823,243,47 2202090 FINANCIAL CHARGES - GENERAL 86,296,000.00 3,250,31	22.50 14,625,322.50	15.6%	79,174,677.50
22020708 MEDICAL CONSULTING 28,715,000.00 220208 FUEL & LUBRICANTS - GENERAL 8,600,975,000.00 1,164,377,89 22020801 MOTOR VEHICLE FUEL COST 2,622,453,000.00 340,347,0 22020802 OTHER TRANSPORT EQUIPMENT FUEL COST 248,644,000.00 787,3 22020803 PLANT / GENERATOR FUEL COST 5,729,878,000.00 823,243,44 220209 FINANCIAL CHARGES - GENERAL 86,296,000.00 3,250,31	00.00 250,000.00	1.6%	15,572,000.00
220208 FUEL & LUBRICANTS - GENERAL 8,600,975,000.00 1,164,377,89 22020801 MOTOR VEHICLE FUEL COST 2,622,453,000.00 340,347,0 22020802 OTHER TRANSPORT EQUIPMENT FUEL COST 248,644,000.00 787,3 22020803 PLANT / GENERATOR FUEL COST 5,729,878,000.00 823,243,4 220209 FINANCIAL CHARGES - GENERAL 86,296,000.00 3,250,31	50.00 5,627,750.00	50.2%	5,572,250.00
22020801 MOTOR VEHICLE FUEL COST 2,622,453,000.00 340,347,0 22020802 OTHER TRANSPORT EQUIPMENT FUEL COST 248,644,000.00 787,3 22020803 PLANT / GENERATOR FUEL COST 5,729,878,000.00 823,243,4 220209 FINANCIAL CHARGES - GENERAL 86,296,000.00 3,250,31		0.0%	28,715,000.00
22020801 MOTOR VEHICLE FUEL COST 2,622,453,000.00 340,347,0 22020802 OTHER TRANSPORT EQUIPMENT FUEL COST 248,644,000.00 787,3 22020803 PLANT / GENERATOR FUEL COST 5,729,878,000.00 823,243,4 220209 FINANCIAL CHARGES - GENERAL 86,296,000.00 3,250,31	1.00 1,164,377,891.00	13.5%	7,436,597,109.00
22020802 OTHER TRANSPORT EQUIPMENT FUEL COST 248,644,000.00 787,3 22020803 PLANT / GENERATOR FUEL COST 5,729,878,000.00 823,243,4 220209 FINANCIAL CHARGES - GENERAL 86,296,000.00 3,250,31		13.0%	2,282,105,959.00
22020803 PLANT / GENERATOR FUEL COST 5,729,878,000.00 823,243,4 220209 FINANCIAL CHARGES - GENERAL 86,296,000.00 3,250,31			247,856,625.00
220209 FINANCIAL CHARGES - GENERAL 86,296,000.00 3,250,31			4,906,634,525.00
		3.8%	83,045,689.40
		5.4%	56,545,689.40
22020902 INSURANCE PREMIUM 26,500,000.00	10.00 5,250,510.00	0.0%	26,500,000.00
		6.4%	46,368,075,986.53
22021001 REFRESHMENT & MEALS 1,745,857,000.00 193,324,4		11.1%	1,552,532,533.60
22021002 HONORARIUM & SITTING ALLOWANCE 12,762,739,000.00 532,961,4		4.2%	12,229,777,576.58
22021003 PUBLICITY & ADVERTISEMENTS 1,338,535,000.00 109,051,1		8.1%	1,229,483,840.00
22021004 MEDICAL EXPENSES-LOCAL 1,491,489,000.00 196,203,50		13.2%	1,295,285,411.00
22021006 POSTAGES & COURIER SERVICES 39,993,000.00 593,60		1.5%	39,399,350.00
22021007 WELFARE PACKAGES 20,479,129,000.00 2,074,715,72		10.1%	18,404,413,275.35
22021008 SUBSCRIPTION TO PROFESSIONAL BODIES 215,232,000.00 856,00	00.00 856,000.00	0.4%	214,376,000.00
22021009 SPORTING ACTIVITIES 11,300,000.00		0.0%	11,300,000.00
22021010 DIRECT TEACHING & LABORATORY COST 2,800,000.00		0.0%	2,800,000.00
22021019 MEDICAL EXPENSES-INTERNATIONAL 641,605,000.00 45,000,00	00.00 45,000,000.00	7.0%	596,605,000.00
22021020 FOREIGN SCHOLARSHIP SCHEME EXPENSES 450,480,000.00		0.0%	450,480,000.00
22021022 SPECIAL DAYS/CELEBRATIONS 370,594,000.00 28,971,0	00.00 28,971,000.00	7.8%	341,623,000.00
22021023 CONTINGENCIES RESERVE 10,000,000,000 00		0.0%	10,000,000,000.00
2203 LOANS AND ADVANCES 13,250,000.00 70,00	70,000.00	0.5%	13,180,000.00
220301 STAFF LOANS & ADVANCES 13,250,000.00 70,00		0.5%	13,180,000.00
22030101 MOTOR CYCLE ADVANCES 11,500,000.00		0.0%	11,500,000.00
	00.00 70,000.00	4.7%	1,430,000.00
22030102 DEFURISHING ADVANCES 50,000.00	, ,,,,,,,,,,,,,,,,,,,,,,,,,,,,,,,,,,,,,	0.0%	50,000.00
22030107 FURNISHING ADVANCES 50,000.00 22030107 FURNISHING ADVANCES 100,000.00		0.0%	100,000.00
22030107 FORNISTING ADVANCES 100,000.00 22030108 HOUSING LOANS 100,000.00		0.0%	100,000.00
		0.6%	3,378,380,000.00
220401 LOCAL GRANTS AND CONTRIBUTIONS 3,398,380,000.00 20,000,00	0.00 20,000,000.00	0.6%	3,378,380,000.00
22040103 GRANT TO LOCAL GOVERNMENTS -CURRENT 105,000,000.00		0.0%	105,000,000.00 10,000,000.00
Image: 22040105 GRANTS TO GOVERNMENT OWNED COMPANIES - CURRENT 10,000,000.00		0.0%	

Code	Economic	2025 Original Budget	2025 Q1 Performance	2025 Performance Year to Date (Q1)	% Performance Year to Date against 2025 Original Budget	Balance (against Original Budget)
22040109	GRANTS TO COMMUNITIES/NGOs	3,283,380,000.00	20,000,000.00	20,000,000.00	0.6%	3,263,380,000.00
2206	PUBLIC DEBT CHARGES	20,004,000,000.00	2,929,967,584.39	2,929,967,584.39	14.6%	17,074,032,415.62
220601	FOREIGN INTEREST / DISCOUNT	2,181,098,000.00	289,765,342.12	289,765,342.12	13.3%	1,891,332,657.88
22060102	FOREIGN INTEREST /DISCOUNT - LONG TERM BORROWINGS	2,181,098,000.00	289,765,342.12	289,765,342.12	13.3%	1,891,332,657.88
220602	DOMESTIC INTEREST / DISCOUNT	5,676,649,000.00	682,134,527.37	682,134,527.37	12.0%	4,994,514,472.63
22060201	DOMESTIC INTEREST / DISCOUNT - SHORT TERM BORROWINGS	4,671,137,000.00	213,057,707.44	213,057,707.44	4.6%	4,458,079,292.56
22060202	DOMESTIC INTEREST / DISCOUNT - LONG TERM BORROWINGS	1,005,512,000.00	469,076,819.93	469,076,819.93	46.7%	536,435,180.07
220603	FOREIGN PRINCIPAL	7,030,147,000.00	443,657,849.35	443,657,849.35	6.3%	6,586,489,150.66
22060302	FOREIGN PRINCIPAL - LONG TERM BORROWINGS	7,030,147,000.00	443,657,849.35	443,657,849.35	6.3%	6,586,489,150.66
220604	DOMESTIC PRINCIPAI	5,116,106,000.00	1,514,409,865.55	1,514,409,865.55	29.6%	3,601,696,134.45
22060401	DOMESTIC PRINCIPAL - SHORT TERM BORROWINGS	4,607,126,000.00	1,357,533,322.55	1,357,533,322.55	29.5%	3,249,592,677.45
22060402	DOMESTIC PRINCIPAL - LONG TERM BORROWINGS	508,980,000.00	156,876,543.00	156,876,543.00	30.8%	352,103,457.00
23	CAPITAL EXPENDITURE	<u></u>	<u>52,874,924,916.30</u>	52,874,924,916.30	<u>14.1%</u>	320,804,321,083.70
2301	FIXED ASSETS PURCHASED	74,063,649,000.00	7,611,209,221.80	7,611,209,221.80	10.3%	66,452,439,778.20
230101	PURCHASE OF FIXED ASSETS - GENERAL	74,063,649,000.00	7,611,209,221.80	7,611,209,221.80	10.3%	66,452,439,778.20
23010101	PURCHASE / ACQUISITION OF LAND	3,930,000,000.00	223,062,734.05	223,062,734.05	5.7%	3,706,937,265.95
23010101	PURCHASE OF OFFICE BUILDINGS	15,500,000.00	223,002,734.03	-	0.0%	15,500,000.00
23010102	PURCHASE OF RESIDENTIAL BUILDINGS	58,000,000.00	-		0.0%	58,000,000.00
23010103	PURCHASE OF RESIDENTIAL BUILDINGS		-	-	0.0%	
		217,500,000.00	-	-		217,500,000.00
23010105	PURCHASE OF MOTOR VEHICLES	10,425,281,000.00	151,000,208.00	151,000,208.00	1.4%	10,274,280,792.00
23010106	PURCHASE OF VANS	155,000,000.00	-	-	0.0%	155,000,000.00
23010107	PURCHASE OF TRUCKS	2,460,000,000.00	1,702,500,000.00	1,702,500,000.00	69.2%	757,500,000.00
23010108	PURCHASE OF BUSES	2,044,500,000.00	968,358,000.00	968,358,000.00	47.4%	1,076,142,000.00
23010112	PURCHASE OF OFFICE FURNITURE AND FITTINGS	8,330,748,000.00	84,371,000.00	84,371,000.00	1.0%	8,246,377,000.00
23010113	PURCHASE OF COMPUTERS	872,838,000.00	2,152,000.00	2,152,000.00	0.2%	870,686,000.00
23010114	PURCHASE OF COMPUTER PRINTERS	219,268,000.00	3,715,000.00	3,715,000.00	1.7%	215,553,000.00
23010115	PURCHASE OF PHOTOCOPYING MACHINES	235,288,000.00	500,500.00	500,500.00	0.2%	234,787,500.00
23010116	PURCHASE OF TYPEWRITERS	5,000,000.00	-	-	0.0%	5,000,000.00
23010117	PURCHASE OF SHREDDING MACHINES	11,455,000.00	-	-	0.0%	11,455,000.00
23010118	PURCHASE OF SCANNERS	62,124,000.00	-	-	0.0%	62,124,000.00
23010119	PURCHASE OF POWER GENERATING SET	3,370,959,000.00	249,893,500.00	249,893,500.00	7.4%	3,121,065,500.00
23010120	PURCHASE OFCANTEEN / KITCHEN EQUIPMENT	56,250,000.00	-	-	0.0%	56,250,000.00
23010121	PURCHASE OF RESIDENTIAL FURNITURE	100,000,000.00	-	-	0.0%	100,000,000.00
23010122	PURCHASE OF HEALTH / MEDICAL EQUIPMENT	13,359,321,000.00	-	-	0.0%	13,359,321,000.00
23010123	PURCHASE OF FIRE FIGHTING EQUIPMENT	407,000,000.00	-	-	0.0%	407,000,000.00
23010124	PURCHASE OF TEACHING / LEARNING AID EQUIPMENT	1,089,787,000.00	-	-	0.0%	1,089,787,000.00
23010125	PURCHASE OF LIBRARY BOOKS & EQUIPMENT	379,869,000.00	-	-	0.0%	379,869,000.00
23010126	PURCHASE OF SPORTING / GAMING EQUIPMENT	73,370,000.00	-	-	0.0%	73,370,000.00
23010127	PURCHASE OF AGRICULTURAL EQUIPMENT	1,544,000,000.00	-	-	0.0%	1,544,000,000.00
23010127	PURCHASE OF SECURITY EQUIPMENT	1,922,878,000.00	672,000,000.00	672,000,000.00	34.9%	1,250,878,000.00
23010128	PURCHASE OF INDUSTRIAL EQUIPMENT	5,894,800,000.00	25,446,685.97	25,446,685.97	0.4%	5,869,353,314.03
23010129	PURCHASE OF RECREATIONAL FACILITIES	67,117,000.00	23,770,003.37	23,440,003.37	0.0%	67,117,000.00
23010130	PURCHASES OF SURVEYING EQUIPMENT	141,050,000.00		-	0.0%	141,050,000.00
23010133	PURCHASES OF SORVEYING EQUIPMENT	4,992,000,000.00	3,524,668,593.78	3,524,668,593.78	70.6%	1,467,331,406.22
23010139	PURCHASE OF REAVED OF PLAINTS & MACHINERIES PURCHASE OF SCHOOL FURNITURE, FITTINGS & EQUIPMENT	1,520,416,000.00			0.2%	1,467,531,406.22
23010140	PURCHASE OF SCHOOL FURNITURE, FITTINGS & EQUIPMENT		3,541,000.00	3,541,000.00	0.2%	
		7,273,000,000.00				7,273,000,000.00
23010142	PURCHASE OF DISASTER RELIEF MATERIALS & SUPPLIES	539,330,000.00	-	-	0.0%	539,330,000.00
23010143	PURCHASE OF SHARES & INVESTMENTS GENERAL	190,000,000.00	-	-	0.0%	190,000,000.00
23010146	PURCHASE OF LIVESTOCK EQUIPMENT	900,000,000.00	-	-	0.0%	900,000,000.00
23010147	PURCHASE OF LIVESTOCK-INPUTS	1,200,000,000.00	-	-	0.0%	1,200,000,000.00
2302	CONSTRUCTION / PROVISION	157,052,034,000.00	30,048,210,020.40	30,048,210,020.40	19.1%	127,003,823,979.60
230201	CONSTRUCTION / PROVISION OF FIXED ASSETS - GENERAL	157,052,034,000.00	30,048,210,020.40	30,048,210,020.40	19.1%	127,003,823,979.60
23020101	CONSTRUCTION / PROVISION OF OFFICE BUILDINGS	11,939,228,000.00	877,172,859.47	877,172,859.47	7.3%	11,062,055,140.53
23020102	CONSTRUCTION / PROVISION OF RESIDENTIAL BUILDINGS	5,134,484,000.00	1,009,100,896.79	1,009,100,896.79	19.7%	4,125,383,103.21
23020103	CONSTRUCTION / PROVISION OF ELECTRICITY	3,570,481,000.00	1,120,467,908.00	1,120,467,908.00	31.4%	2,450,013,092.00

Code	Economic	2025 Original Budget	2025 Q1 Performance	2025 Performance Year to Date (Q1)	% Performance Year to Date against 2025 Original Budget	Balance (against Original Budget)
23020104	CONSTRUCTION / PROVISION OF HOUSING	9,378,000,000.00	-	-	0.0%	9,378,000,000.00
23020105	CONSTRUCTION / PROVISION OF WATER FACILITIES	4,318,625,000.00	163,765,639.14	163,765,639.14	3.8%	4,154,859,360.86
23020106	CONSTRUCTION / PROVISION OF HOSPITALS / HEALTH CENTRES	26,364,175,000.00	4,848,907,658.92	4,848,907,658.92	18.4%	21,515,267,341.08
23020107	CONSTRUCTION / PROVISION OF PUBLIC SCHOOLS	13,300,565,000.00	1,180,456,294.87	1,180,456,294.87	8.9%	12,120,108,705.13
23020111	CONSTRUCTION / PROVISION OF LIBRARIES	493,970,000.00	-	-	0.0%	493,970,000.00
23020112	CONSTRUCTION / PROVISION OF SPORTING FACILITIES	415,187,000.00	-	-	0.0%	415,187,000.00
23020113	CONSTRUCTION / PROVISION OF AGRICULTURAL FACILITIES	566,675,000.00	-	-	0.0%	566,675,000.00
23020114	CONSTRUCTION / PROVISION OF ROADS	24,089,247,000.00	14,741,258,157.17	14,741,258,157.17	61.2% 0.0%	9,347,988,842.83
23020116 23020118	CONSTRUCTION / PROVISION OF WATER-WAYS CONSTRUCTION / PROVISION OF INFRASTRUCTURE	105,650,000.00 47,446,205,000.00	5,467,925,530.21	5,467,925,530.21	11.5%	105,650,000.00 41,978,279,469.79
23020118	CONSTRUCTION / PROVISION OF INFRASTRUCTORE	42,190,000.00	5,407,925,530.21	5,467,925,530.21	0.0%	42,190,000.00
23020119	CONSTRUCTION OF BOUNDARY PILLARS/ RIGHT OF WAYS	100,000,000.00	-		0.0%	100,000,000.00
23020122	CONSTRUCTION OF TRAFFIC /STREET LIGHTS	1,300,000,000.00	571,201,227.07	571,201,227.07	43.9%	728,798,772.93
23020123	CONSTRUCTION OF MARKETS/PARKS	1,308,000,000.00	5/1,201,227.07	5/1,201,227.07	0.0%	1,308,000,000.00
23020124	CONSTRUCTION/PROVISION OF CEMETERIES	225,000,000.00	18,360,000.00	18,360,000.00	8.2%	206,640,000.00
23020120	CONSTRUCTION OF ICT INFRASTRUCTURES	3,454,352,000.00	49,593,848.76	49,593,848.76	1.4%	3,404,758,151.24
23020127	CONSTRUCTION / PROVISION OF LIVESTOCK FACILITIES	3,500,000,000.00			0.0%	3,500,000,000.00
2303	REHABILITATION / REPAIRS	45,658,242,000.00	5,833,712,299.07	5,833,712,299.07	12.8%	39,824,529,700.93
230301	REHABILITATION / REPAIRS OF FIXED ASSETS - GENERAL	45,658,242,000.00	5,833,712,299.07	5,833,712,299.07	12.8%	39,824,529,700.93
23030101	REHABILITATION / REPAIRS OF RESIDENTIAL BUILDING	2,440,000,000.00	545,462,041.28	545,462,041.28	22.4%	1,894,537,958.72
23030102	REHABILITATION / REPAIRS - ELECTRICITY	2,006,000,000.00	169,464,350.00	169,464,350.00	8.4%	1,836,535,650.00
23030103	REHABILITATION / REPAIRS - HOUSING	1,000,000.00	-	-	0.0%	1,000,000.00
23030104	REHABILITATION / REPAIRS - WATER FACILITIES	1,632,900,000.00	159,991,185.08	159,991,185.08	9.8%	1,472,908,814.92
23030105	REHABILITATION / REPAIRS - HOSPITAL / HEALTH CENTRES	15,816,893,000.00	125,130,000.00	125,130,000.00	0.8%	15,691,763,000.00
23030106	REHABILITATION / REPAIRS - PUBLIC SCHOOLS	3,475,010,000.00	199,207,829.60	199,207,829.60	5.7%	3,275,802,170.40
23030109	REHABILITATION / REPAIRS - FIRE FIGHTING STATIONS	150,000,000.00	-	-	0.0%	150,000,000.00
23030110	REHABILITATION / REPAIRS - LIBRARIES	123,550,000.00	_	-	0.0%	123,550,000.00
23030111	REHABILITATION / REPAIRS - SPORTING FACILITIES	300,000,000.00	-	-	0.0%	300,000,000.00
23030112	REHABILITATION / REPAIRS - AGRICICULTURAL FACILITIES	645,000,000.00	-	-	0.0%	645,000,000.00
23030113	REHABILITATION / REPAIRS - ROADS	4,956,188,000.00	3,286,933,110.30	3,286,933,110.30	66.3%	1,669,254,889.70
23030115	REHABILITATION / REPAIRS - WATER-WAY	280,000,000.00	-	-	0.0%	280,000,000.00
23030118	REHABILITATION / REPAIRS - RECREATIONAL FACILITIES	222,050,000.00	-	-	0.0%	222,050,000.00
23030121	REHABILITATION / REPAIRS OF OFFICE BUILDINGS	2,197,075,000.00	27,424,256.00	27,424,256.00	1.2%	2,169,650,744.00
23030122	REHABILITATION/REPAIRS OF BOUNDARIES	5,000,000.00	-	· · ·	0.0%	5,000,000.00
23030123	REHABILITATION/REPAIRS- TRAFFIC /STREET LIGHTS	200,000,000.00	184,557,500.00	184,557,500.00	92.3%	15,442,500.00
23030124	REHABILITATION/REPAIRS- MARKETS/PARKS	50,000,000.00	-	-	0.0%	50,000,000.00
23030125	REHABILITATION/REPAIRS- POWER GENERATING PLANTS	86,576,000.00	-	-	0.0%	86,576,000.00
23030127	REHABILITATION/REPAIRS- ICT INFRASTRUCTURES	164,000,000.00	-	-	0.0%	164,000,000.00
23030128	REHABILITATION/REPAIRS OF INFRASTRUCTURES	10,607,000,000.00	1,135,542,026.81	1,135,542,026.81	10.7%	9,471,457,973.19
23030129	REPAIRS OF EQUIPMENT AND MACHINERIES	300,000,000.00	-	-	0.0%	300,000,000.00
2304	PRESERVATION OF THE ENVIRONMENT	18,020,605,000.00	87,916,657.30	87,916,657.30	0.5%	17,932,688,342.70
230401	PRESERVATION OF THE ENVIRONMENT - GENERAL	18,020,605,000.00	87,916,657.30	87,916,657.30	0.5%	17,932,688,342.70
23040101	TREE PLANTING	711,579,000.00	42,392,657.30	42,392,657.30	6.0%	669,186,342.70
23040102	EROSION & FLOOD CONTROL	15,209,391,000.00	-	-	0.0%	15,209,391,000.00
23040103	WILDLIFE CONSERVATION	484,635,000.00	15,074,000.00	15,074,000.00	3.1%	469,561,000.00
23040104	INDUSTRIAL POLLUTION PREVENTION & CONTROL	150,000,000.00	945,000.00	945,000.00	0.6%	149,055,000.00
23040105	WATER POLLUTION PREVENTION & CONTROL	150,000,000.00	-	-	0.0%	150,000,000.00
23040106	CLIMATE CHANGE MANAGEMENT & CONTROL	1,315,000,000.00	29,505,000.00	29,505,000.00	2.2%	1,285,495,000.00
2305	OTHER CAPITAL PROJECTS	78,884,716,000.00	9,293,876,717.73	9,293,876,717.73	11.8%	69,590,839,282.27
230501	ACQUISITION OF NON TANGIBLE ASSETS	78,884,716,000.00	9,293,876,717.73	9,293,876,717.73	11.8%	69,590,839,282.27
23050101	RESEARCH AND DEVELOPMENT	1,102,630,000.00	26,427,580.00	26,427,580.00	2.4%	1,076,202,420.00
23050102 23050103	COMPUTER SOFTWARE ACQUISITION MONITORING AND EVALUATION	575,097,000.00	21,265,700.00 102,064,161.51	21,265,700.00 102,064,161.51	3.7% 2.8%	553,831,300.00 3,563,431,838.49
23050103	ANNIVERSARIES/CELEBRATIONS	3,665,496,000.00				
23050104	LOGISTICS SUPPORT & WELFARE INTERVENTION - GENERAL	3,506,427,000.00 8,085,000,000.00	936,224,079.00 15,152,734.96	936,224,079.00 15,152,734.96	26.7% 0.2%	2,570,202,921.00 8,069,847,265.04
23050128	LIVELIHOOD SUPPORT TO HOUSEHOLDS & VULNERABLE PEOPLE	29,349,204,000.00	2,524,587,904.96	2,524,587,904.96	8.6%	26,824,616,095.04
23050129	HUMAN CAPITAL DEVELOPMENT & SCHOLARSHIPS	29,349,204,000.00	2,524,587,904.96	698,475,098.43	4.4%	15,220,339,901.57
23050130	ADVOCACY & SOCIAL RE-ORIENTATION PROGRAMMES	1,463,000,000.00	698,475,098.43	698,475,098.43	4.4%	1,463,000,000.00
23050131	AGRICULTURAL PRODUCTION & VALUE CHAIN PROGRAMMES	1,463,000,000.00	4,153,558,779.01	4,153,558,779.01	40.5%	6,096,441,220.99
23050132	LIVESTOCK & RESERVE MANAGEMENT - GENERAL/RUGA	1,040,000,000.00	4,153,558,779.01 85,240,650.00	4,153,558,779.01 85,240,650.00	40.5%	954,759,350.00
23050136	Human Health Intervention Programme	2,626,047,000.00	730,880,029.86	730,880,029.86	27.8%	1,895,166,970.14

2.E Expenditure by Functional Classification

Table 10: Total Expenditure by Functional Classification

Code	Function	2025 Original Budget	2025 Q1 Performance	2025 Performance Year to Date (Q1)	% Performance Year to Date against 2025 Original Budget	Balance (against Original Budget)
	Total Expenditure	615,857,950,000.00	83,414,396,181.71	83,414,396,181.71	<u>13.5%</u>	532,443,553,818.29
701	GENERAL PUBLIC SERVICES	133,545,512,000.00	12,772,457,994.77	12,772,457,994.77	9.6%	120,773,054,005.24
7011	EXECUTIVE AND LEGISLATIVE ORGANS, FINANCIAL AND FISCAL AFFAIRS, EXTERNAL A	64,335,615,000.00	7,545,545,842.34	7,545,545,842.34	11.7%	56,790,069,157.66
70111	EXECUTIVE AND LEGISLATIVE ORGANS	47,286,878,000.00	5,907,601,329.83	5,907,601,329.83	12.5%	41,379,276,670.17
70112	FINANCIAL AND FISCAL AFFAIRS	17,048,737,000.00	1,637,944,512.51	1,637,944,512.51	9.6%	15,410,792,487.49
7013	GENERAL SERVICES	42,164,570,000.00	1,486,862,438.01	1,486,862,438.01	3.5%	40,677,707,561.99
70131	GENERAL PERSONNEL SERVICES	3,364,426,000.00	359,903,182.34	359,903,182.34	10.7%	3,004,522,817.66
70132	OVERALL PLANNING AND STATISTICAL SERVICES	7,247,500,000.00	613,549,749.19	613,549,749.19	8.5%	6,633,950,250.81
70133	OTHER GENERAL SERVICES	31,552,644,000.00	513,409,506.48	513,409,506.48	1.6%	31,039,234,493.52
7016	GENERAL PUBLIC SERVICES N.E.C.	5,847,327,000.00	785,827,056.23	785,827,056.23	13.4%	5,061,499,943.77
70161	GENERAL PUBLIC SERVICES N.E.C.	5,847,327,000.00	785,827,056.23	785,827,056.23	13.4%	5,061,499,943.77
7017	PUBLIC DEBT TRANSACTIONS	20,093,000,000.00	2,944,222,658.19	2,944,222,658.19	14.7%	17,148,777,341.82
70171	PUBLIC DEBT TRANSACTIONS	20,093,000,000.00	2,944,222,658.19	2,944,222,658.19	14.7%	17,148,777,341.82
7018	TRANSFERS OFA GENERAL CHARACTER BETWEEN DIFFERENT LEVELS OF GOVERNMENT	1,105,000,000.00	10,000,000.00	10,000,000.00	0.9%	1,095,000,000.00
70181	TRANSFERS OF A GENERAL CHARACTER BETWEEN DIFFERENT LEVELS OF GOVERNMENT	1,105,000,000.00	10,000,000.00	10,000,000.00	0.9%	1,095,000,000.00
703	PUBLIC ORDER AND SAFETY	22,757,284,000.00	1,961,186,453.80	1,961,186,453.80	8.6%	20,796,097,546.20
7033	LAW COURTS	5,617,284,000.00	837,334,408.58	837,334,408.58	14.9%	4,779,949,591.42
70331	LAW COURTS	5,617,284,000.00	837,334,408.58	837,334,408.58	14.9%	4,779,949,591.42
7036	PUBLIC ORDER AND SAFETY N.E.C.	17,140,000,000.00	1,123,852,045.22	1,123,852,045.22	6.6%	16,016,147,954.78
70361	PUBLIC ORDER AND SAFETY N.E.C.	17,140,000,000.00	1,123,852,045.22	1,123,852,045.22	6.6%	16,016,147,954.78
704	ECONOMIC AFFAIRS	128,627,302,000.00	34,655,158,453.80	34,655,158,453.80	26.9%	93,972,143,546.20
7041	GENERAL ECONOMIC, COMMERCIAL, AND LABOUR AFFAIRS	16,690,177,000.00	986,856,588.90	986,856,588.90	5.9%	15,703,320,411.10
70411	GENERAL ECONOMIC AND COMMERCIALAFFAIRS	16,690,177,000.00	986,856,588.90	986,856,588.90	5.9%	15,703,320,411.10
7042	AGRICULTURE, FORESTRY, FISHING, AND HUNTING	30,344,864,000.00	4,460,632,939.34	4,460,632,939.34	14.7%	25,884,231,060.66
70421	AGRICULTURE	19,770,124,000.00	4,321,566,331.30	4,321,566,331.30	21.9%	15,448,557,668.70
70422	FORESTRY	1,913,740,000.00	42,392,657.30	42,392,657.30	2.2%	1,871,347,342.70
70423	FISHING AND HUNTING	8,661,000,000.00	96,673,950.74	96,673,950.74	1.1%	8,564,326,049.26
7043	FUEL AND ENERGY	3,935,459,000.00	189,411,354.18	189,411,354.18	4.8%	3,746,047,645.82
70435	ELECTRICITY	3,935,459,000.00	189,411,354.18	189,411,354.18	4.8%	3,746,047,645.82
7044	MINING, MANUFACTURING, AND CONSTRUCTION	1,176,272,000.00	-	-	0.0%	1,176,272,000.00
70441	MINING OF MINERAL RESOURCES OTHER THAN MINERAL FUELS	1,176,272,000.00	-	-	0.0%	1,176,272,000.00
7045	TRANSPORT	71,631,847,000.00	28,919,882,813.50	28,919,882,813.50	40.4%	42,711,964,186.50
70451	ROAD TRANSPORT	71,631,847,000.00	28,919,882,813.50	28,919,882,813.50	40.4%	42,711,964,186.50
7046	COMMUNICATION	3,805,287,000.00	22,051,820.67	22,051,820.67	0.6%	3,783,235,179.33
70461	COMMUNICATION	3,805,287,000.00	22,051,820.67	22,051,820.67	0.6%	3,783,235,179.33
7047	OTHER INDUSTRIES	1,043,396,000.00	76,322,937.21	76,322,937.21	7.3%	967,073,062.79
70471	DISTRIBUTIVE TRADE, STORAGE AND WAREHOUSING	284,605,000.00	47,966,897.75	47,966,897.75	16.9%	236,638,102.25
70472	HOTELS AND RESTUARANTS	206,766,000.00	2,786,542.00	2,786,542.00	1.3%	203,979,458.00
70474	MULTIPURPOSE DEVELOPMENT PROJECTS	552,025,000.00	25,569,497.46	25,569,497.46	4.6%	526,455,502.54
705	ENVIRONMENTAL PROTECTION	20,513,108,000.00	363,440,120.56	363,440,120.56	1.8%	20,149,667,879.44
7051	WASTE MANAGEMENT	1,778,830,000.00	193,245,257.92	193,245,257.92	10.9%	1,585,584,742.08
70511	WASTE MANAGEMENT	1,778,830,000.00	193,245,257.92	193,245,257.92	10.9%	1,585,584,742.08
7056	ENVIRONMENTAL PROTECTION N.E.C.	18,734,278,000.00	170,194,862.64	170,194,862.64	0.9%	18,564,083,137.36
70561	ENVIRONMENTAL PROTECTION N.E.C.	18,734,278,000.00	170,194,862.64	170,194,862.64	0.9%	18,564,083,137.36
706	HOUSING AND COMMUNITY AMMENITIES	56.813.562.000.00	4,913,446,058.03	4,913,446,058.03	8.6%	51,900,115,941,97
7061	HOUSING DEVELOPMENT	26,633,143,000.00	3,694,539,633.97	3,694,539,633.97	13.9%	22,938,603,366.03
70611	HOUSING DEVELOPMENT	26,633,143,000.00	3,694,539,633.97	3,694,539,633.97	13.9%	22,938,603,366.03
7062	COMMUNITY DEVELOPMENT	15,972,851,000.00	36,463,754.06	36,463,754.06	0.2%	15,936,387,245.94
70621	COMMUNITY DEVELOPMENT	15,972,851,000.00	36,463,754.06	36,463,754.06		15,936,387,245.94

Code	Function	2025 Original Budget	2025 Q1 Performance	2025 Performance Year to Date (Q1)	% Performance Year to Date against 2025 Original Budget	Balance (against Original Budget)
7063	WATER SUPPLY	13,628,023,000.00	1,113,347,670.00	1,113,347,670.00	8.2%	12,514,675,330.00
70631	WATER SUPPLY	13,628,023,000.00	1,113,347,670.00	1,113,347,670.00	8.2%	12,514,675,330.00
7066	HOUSING AND COMMUNITY AMENITIES N.E.C.	579,545,000.00	69,095,000.00	69,095,000.00	11.9%	510,450,000.00
70661	HOUSING AND COMMUNITY AMENITIES N.E.C.	579,545,000.00	69,095,000.00	69,095,000.00	11.9%	510,450,000.00
707	HEALTH	90,980,482,000.00	7,975,054,163.28	7,975,054,163.28	8.8%	83,005,427,836.72
7071	MEDICAL PRODUCTS, APPLIANCES, AND EQUIPMENT	2,499,675,000.00	-	-	0.0%	2,499,675,000.00
70711	PHARMACEUTICAL PRODUCTS	2,499,675,000.00	-	-	0.0%	2,499,675,000.00
7073	HOSPITAL SERVICES	47,857,721,000.00	3,010,097,890.86	3,010,097,890.86	6.3%	44,847,623,109.14
70731	GENERAL HOSPITAL SERVICES	24,633,145,000.00	1,655,815,653.98	1,655,815,653.98	6.7%	22,977,329,346.02
70732	SPECIALIZED HOSPITAL SERVICES	23,224,576,000.00	1,354,282,236.88	1,354,282,236.88	5.8%	21,870,293,763.12
7074	PUBLIC HEALTH SERVICES	18,414,412,000.00	1,178,724,590.99	1,178,724,590.99	6.4%	17,235,687,409.01
70741	PUBLIC HEALTH SERVICES	18,414,412,000.00	1,178,724,590.99	1,178,724,590.99	6.4%	17,235,687,409.01
7076	HEALTH N.E.C.	22,208,674,000.00	3,786,231,681.43	3,786,231,681.43	17.0%	18,422,442,318.57
70761	HEALTH N.E.C.	22,208,674,000.00	3,786,231,681.43	3,786,231,681.43	17.0%	18,422,442,318.57
708	RECREATION, CULTURE AND RELIGION	27,719,611,000.00	2,002,407,054.23	2,002,407,054.23	7.2%	25,717,203,945.77
7081	RECREATIONAL AND SPORTING SERVICES	158,697,000.00	15,304,254.43	15,304,254.43	9.6%	143,392,745.57
70811	RECREATIONAL AND SPORTING SERVICES	158,697,000.00	15,304,254.43	15,304,254.43	9.6%	143,392,745.57
7082	CULTURAL SERVICES	328,100,000.00	-	-	0.0%	328,100,000.00
70821	CULTURAL SERVICES	328,100,000.00	-	-	0.0%	328,100,000.00
7083	BROADCASTING AND PUBLISHING SERVICES	15,440,450,000.00	722,445,256.48	722,445,256.48	4.7%	14,718,004,743.52
70831	BROADCASTING AND PUBLISHING SERVICES	15,440,450,000.00	722,445,256.48	722,445,256.48	4.7%	14,718,004,743.52
7084	RELIGIOUS AND OTHER COMMUNITY SERVICES	11,788,264,000.00	1,264,657,543.32	1,264,657,543.32	10.7%	10,523,606,456.68
70841	RELIGIOUS AND OTHER COMMUNITY SERVICES	11,788,264,000.00	1,264,657,543.32	1,264,657,543.32	10.7%	10,523,606,456.68
7085	R & D RECREATION, CULTURE AND RELIGION	4,100,000.00	-	-	0.0%	4,100,000.00
70851	R & D RECREATION, CULTURE AND RELIGION	4,100,000.00	-	-	0.0%	4,100,000.00
709	EDUCATION	73,020,467,000.00	7,028,044,416.90	7,028,044,416.90	9.6%	65,992,422,583.10
7091	PRE-PRIMARY AND PRIMARY EDUCATION	11,764,775,000.00	334,231,168.44	334,231,168.44	2.8%	11,430,543,831.56
70912	PRIMARY EDUCATION	11,764,775,000.00	334,231,168.44	334,231,168.44	2.8%	11,430,543,831.56
7092	SECONDARY EDUCATION	4,049,000,000.00	1,296,931,661.61	1,296,931,661.61	32.0%	2,752,068,338.39
70922	UPPER-SECONDARY EDUCATION	4,049,000,000.00	1,296,931,661.61	1,296,931,661.61	32.0%	2,752,068,338.39
7094	TERTIARY EDUCATION	31,926,812,000.00	2,814,380,559.00	2,814,380,559.00	8.8%	29,112,431,441.00
70941	FIRST STAGE OF TERTIARY EDUCATION	11,150,933,000.00	891,621,560.32	891,621,560.32	8.0%	10,259,311,439.68
70942	SECOND STAGE OF TERTIARY EDUCATION	20,775,879,000.00	1,922,758,998.68	1,922,758,998.68	9.3%	18,853,120,001.32
7095	EDUCATION NOT DEFINABLE BY LEVEL	1,738,841,000.00	223,487,283.74	223,487,283.74	12.9%	1,515,353,716.26
70951	EDUCATION NOT DEFINABLE BY LEVEL	1,738,841,000.00	223,487,283.74	223,487,283.74	12.9%	1,515,353,716.26
7097	R & D EDUCATION	70,826,000.00	13,000,752.00	13,000,752.00	18.4%	57,825,248.00
70971	R & D EDUCATION	70,826,000.00	13,000,752.00	13,000,752.00	18.4%	57,825,248.00
7098	EDUCATION N.E.C.	23,470,213,000.00	2,346,012,992.11	2,346,012,992.11	10.0%	21,124,200,007.89
70981	EDUCATION N.E.C	23,470,213,000.00	2,346,012,992.11	2,346,012,992.11	10.0%	21,124,200,007.89
710	SOCIAL PROTECTION	61,880,622,000.00	11,743,201,466.35	11,743,201,466.35	19.0%	50,137,420,533.65
7102	OLD AGE	24,262,950,000.00	9,207,521,060.33	9,207,521,060.33	37.9%	15,055,428,939.67
71021	OLD AGE	24,262,950,000.00	9,207,521,060.33	9,207,521,060.33	37.9%	15,055,428,939.67
7103	SURVIVORS	1,001,060,000.00	200,278,993.00	200,278,993.00	20.0%	800,781,007.00
71031	SURVIVORS	1,001,060,000.00	200,278,993.00	200,278,993.00	20.0%	800,781,007.00
7104	FAMILY AND CHILDREN	9,677,109,000,00	521,265,519,77	521,265,519,77	5.4%	9,155,843,480.23
71041	FAMILY AND CHILDREN	9,677,109,000,00	521,265,519.77	521,265,519.77	5.4%	9,155,843,480.23
71011	UNEMPLOYMENT	9,482,373,000.00	1,750,325,037.50	1,750,325,037.50	18.5%	7,732,047,962.50
71051	UNEMPLOYMENT	9,482,373,000.00	1,750,325,037.50	1,750,325,037.50	18.5%	7,732,047,962.50
71051	SOCIAL EXCLUSSION N.E.C	7,366,200,000.00	-	-	0.0%	7,366,200,000.00
71071	SOCIAL EXCLUSION N.E.C.	7,366,200,000.00	-	-	0.0%	7,366,200,000.00
7109	SOCIAL PROTECTION N.E.C.	10,090,930,000.00	63,810,855.75	63,810,855.75	0.6%	10,027,119,144.25
71091	SOCIAL PROTECTION N.E.C.	10,090,930,000.00	63,810,855.75	63,810,855.75	0.6%	10,027,119,144.25

Table 11: Personnel Expenditure by Functional Classification

Borno State Government Budget Performance Report 2025 Q1 - Personnel Expenditure by Functional Classification

Code	Function	2025 Original Budget	2025 Q1 Performance	2025 Performance Year to Date (Q1)	% Performance Year to Date against 2025 Original Budget	Balance (against Original Budget)
	Total Personnel Expenditure	67,865,524,000.00	16,437,021,816.43	16,437,021,816.43	24.2%	51,428,502,183.57
701	GENERAL PUBLIC SERVICES	7,281,525,000.00	813,354,940.51	813,354,940.51	11.2%	6,468,170,059.49
7011	EXECUTIVE AND LEGISLATIVE ORGANS, FINANCIAL AND FISCAL AFFAIRS, EXTERNAL A	3,107,862,000.00	501,507,575.88	501,507,575.88	16.1%	2,606,354,424.12
70111	EXECUTIVE AND LEGISLATIVE ORGANS	1,256,311,000.00	192,253,729.04	192,253,729.04	15.3%	1,064,057,270.96
70112	FINANCIAL AND FISCAL AFFAIRS	1,851,551,000.00	309,253,846.84	309,253,846.84	16.7%	1,542,297,153.16
7013 70131	GENERAL SERVICES	4,135,955,000.00	310,631,364.63	310,631,364.63	7.5%	3,825,323,635.37
70131	GENERAL PERSONNEL SERVICES OVERALL PLANNING AND STATISTICAL SERVICES	1,343,955,000.00 21,000,000.00	113,142,799.47 2,790,000.00	113,142,799.47 2,790,000.00	8.4% 13.3%	1,230,812,200.53 18,210,000.00
70132	OVERALL PLANNING AND STATISTICAL SERVICES	2,771,000,000.00			7.0%	2,576,301,434.84
7016	GENERAL PUBLIC SERVICES N.E.C.	37,708,000.00	194,698,565.16 1,216,000.00	194,698,565.16 1,216,000.00	3.2%	36,492,000.00
70161	GENERAL PUBLIC SERVICES N.E.C.	37,708,000.00	1,216,000.00	1,216,000.00	3.2%	36,492,000.00
70101	PUBLIC ORDER AND SAFETY	2,023,793,000.00	331,268,385.16	331,268,385.16	16.4%	1,692,524,614.84
7033	LAW COURTS	1,983,793,000.00	327,253,385.16	327,253,385.16	16.5%	1,656,539,614.84
70331	LAW COURTS	1,983,793,000.00	327,253,385.16	327,253,385.16	16.5%	1,656,539,614.84
7036	PUBLIC ORDER AND SAFETY N.E.C.	40,000,000.00	4,015,000.00	4,015,000.00	10.0%	35,985,000.00
70361	PUBLIC ORDER AND SAFETY N.E.C.	40,000,000.00	4,015,000.00	4,015,000.00	10.0%	35,985,000.00
704	ECONOMIC AFFAIRS	2,126,789,000.00	424,058,628.42	424,058,628.42	19.9%	1,702,730,371.58
7041	GENERAL ECONOMIC, COMMERCIAL, AND LABOUR AFFAIRS	188,357,000.00	45,309,341.38	45,309,341.38	24.1%	143,047,658.62
70411	GENERAL ECONOMIC AND COMMERCIALAFFAIRS	188,357,000.00	45,309,341.38	45,309,341.38	24.1%	143,047,658.62
7042	AGRICULTURE, FORESTRY, FISHING, AND HUNTING	390,789,000.00	101,739,787.64	101,739,787.64	26.0%	289,049,212.36
70421	AGRICULTURE	345,489,000.00	100,429,787.64	100,429,787.64	29.1%	245,059,212.36
70422	FORESTRY	15,300,000.00	-	-	0.0%	15,300,000.00
70423	FISHING AND HUNTING	30,000,000.00	1,310,000.00	1,310,000.00	4.4%	28,690,000.00
7043	FUEL AND ENERGY	69,678,000.00	21,693,623.00	21,693,623.00	31.1%	47,984,377.00
70435	ELECTRICITY	69,678,000.00	21,693,623.00	21,693,623.00	31.1%	47,984,377.00
7044	MINING, MANUFACTURING, AND CONSTRUCTION	9,950,000.00	-	-	0.0%	9,950,000.00
70441	MINING OF MINERAL RESOURCES OTHER THAN MINERAL FUELS	9,950,000.00	-	-	0.0%	9,950,000.00
7045	TRANSPORT	1,085,399,000.00	216,374,461.81	216,374,461.81	19.9%	869,024,538.19
70451	ROAD TRANSPORT	1,085,399,000.00	216,374,461.81	216,374,461.81	19.9%	869,024,538.19
7046	COMMUNICATION	193,200,000.00	-	-	0.0%	193,200,000.00
70461	COMMUNICATION	193,200,000.00	-	-	0.0%	193,200,000.00
7047	OTHER INDUSTRIES	189,416,000.00	38,941,414.59	38,941,414.59	20.6%	150,474,585.41
70471	DISTRIBUTIVE TRADE, STORAGE AND WAREHOUSING	164,685,000.00	35,384,872.59	35,384,872.59	21.5%	129,300,127.41
70472	HOTELS AND RESTUARANTS	12,731,000.00	2,786,542.00	2,786,542.00	21.9%	9,944,458.00
70474	MULTIPURPOSE DEVELOPMENT PROJECTS	12,000,000.00	770,000.00	770,000.00	6.4%	11,230,000.00
705	ENVIRONMENTAL PROTECTION	1,271,569,000.00	250,558,041.57	250,558,041.57	19.7%	1,021,010,958.43
7051	WASTE MANAGEMENT WASTE MANAGEMENT	1,037,682,000.00	172,260,703.43	172,260,703.43	16.6%	865,421,296.57
70511 7056	ENVIRONMENTAL PROTECTION N.E.C.	1,037,682,000.00 233,887,000.00	172,260,703.43	172,260,703.43	16.6% 33.5%	865,421,296.57 155,589,661.86
70561	ENVIRONMENTAL PROTECTION N.E.C.	233,887,000.00	78,297,338.14 78,297,338.14	78,297,338.14 78,297,338.14	33.5%	155,589,661.86
706	HOUSING AND COMMUNITY AMMENITIES	842,632,000.00	241,407,870.40	241,407,870.40	28.6%	601,224,129.60
7061	HOUSING DEVELOPMENT	309,183,000.00	60,282,346.27	60,282,346.27	19.5%	248,900,653.73
70611	HOUSING DEVELOPMENT	309,183,000.00	60,282,346.27	60,282,346.27	19.5%	248,900,653.73
7062	COMMUNITY DEVELOPMENT	32,843,000.00	5,733,045.31	5,733,045.31	17.5%	27,109,954.69
70621	COMMUNITY DEVELOPMENT	32,843,000.00	5,733,045.31	5,733,045.31	17.5%	27,109,954.69
7063	WATER SUPPLY	470,606,000.00	175,392,478.82	175,392,478.82	37.3%	295,213,521.18
70631	WATER SUPPLY	470,606,000.00	175,392,478.82	175,392,478.82	37.3%	295,213,521.18
7066	HOUSING AND COMMUNITY AMENITIES N.E.C.	30,000,000.00	-	-	0.0%	30,000,000.00
70661	HOUSING AND COMMUNITY AMENITIES N.E.C.	30,000,000.00	-	-	0.0%	30,000,000.00
707	HEALTH	16,581,270,000.00	1,759,733,576.96	1,759,733,576.96	10.6%	14,821,536,423.04
7071	MEDICAL PRODUCTS, APPLIANCES, AND EQUIPMENT	15,000,000.00	-	-	0.0%	15,000,000.00
70711	PHARMACEUTICAL PRODUCTS	15,000,000.00	-	-	0.0%	15,000,000.00
7073	HOSPITAL SERVICES	9,504,852,000.00	1,518,488,932.85	1,518,488,932.85	16.0%	7,986,363,067.15
70731	GENERAL HOSPITAL SERVICES	9,504,852,000.00	1,518,488,932.85	1,518,488,932.85	16.0%	7,986,363,067.15
7074	PUBLIC HEALTH SERVICES	6,357,669,000.00	60,199,360.90	60,199,360.90	0.9%	6,297,469,639.10
70741	PUBLIC HEALTH SERVICES	6,357,669,000.00	60,199,360.90	60,199,360.90	0.9%	6,297,469,639.10
7076	HEALTH N.E.C.	703,749,000.00	181,045,283.21	181,045,283.21	25.7%	522,703,716.79
70761	HEALTH N.E.C.	703,749,000.00	181,045,283.21	181,045,283.21	25.7%	522,703,716.79
708	RECREATION, CULTURE AND RELIGION	1,368,966,000.00	224,374,479.15	224,374,479.15	16.4%	1,144,591,520.85
7081	RECREATIONAL AND SPORTING SERVICES	146,097,000.00	15,106,694.00	15,106,694.00	10.3%	130,990,306.00
70811	RECREATIONAL AND SPORTING SERVICES	146,097,000.00	15,106,694.00	15,106,694.00	10.3%	130,990,306.00
7083	BROADCASTING AND PUBLISHING SERVICES	992,000,000.00	190,545,903.15	190,545,903.15	19.2%	801,454,096.85
70831	BROADCASTING AND PUBLISHING SERVICES	992,000,000.00	190,545,903.15	190,545,903.15	19.2%	801,454,096.85
				190,545,903.15 18,721,882.00 18,721,882.00	19.2% 8.1% 8.1%	801,454,096.85 212,147,118.00 212,147,118.00

Borno State Government Budget Performance Report 2025 Q1 - Personnel Expenditure by Functional Classification

Code	Function	2025 Original Budget	2025 Q1 Performance	2025 Performance Year to Date (Q1)	% Performance Year to Date against 2025 Original Budget	Balance (against Original Budget)
709	EDUCATION	10,271,124,000.00	2,842,197,291.49	2,842,197,291.49	27.7%	7,428,926,708.51
7091	PRE-PRIMARY AND PRIMARY EDUCATION	81,675,000.00	32,843,544.00	32,843,544.00	40.2%	48,831,456.00
70912	PRIMARY EDUCATION	81,675,000.00	32,843,544.00	32,843,544.00	40.2%	48,831,456.00
7092	SECONDARY EDUCATION	3,000,000,000.00	1,274,038,045.28	1,274,038,045.28	42.5%	1,725,961,954.72
70922	UPPER-SECONDARY EDUCATION	3,000,000,000.00	1,274,038,045.28	1,274,038,045.28	42.5%	1,725,961,954.72
7094	TERTIARY EDUCATION	6,592,216,000.00	1,381,123,291.69	1,381,123,291.69	21.0%	5,211,092,708.31
70941	FIRST STAGE OF TERTIARY EDUCATION	2,260,126,000.00	654,037,488.83	654,037,488.83	28.9%	1,606,088,511.17
70942	SECOND STAGE OF TERTIARY EDUCATION	4,332,090,000.00	727,085,802.86	727,085,802.86	16.8%	3,605,004,197.14
7095	EDUCATION NOT DEFINABLE BY LEVEL	140,574,000.00	46,828,053.64	46,828,053.64	33.3%	93,745,946.36
70951	EDUCATION NOT DEFINABLE BY LEVEL	140,574,000.00	46,828,053.64	46,828,053.64	33.3%	93,745,946.36
7097	R & D EDUCATION	46,826,000.00	13,000,752.00	13,000,752.00	27.8%	33,825,248.00
70971	R & D EDUCATION	46,826,000.00	13,000,752.00	13,000,752.00	27.8%	33,825,248.00
7098	EDUCATION N.E.C.	409,833,000.00	94,363,604.88	94,363,604.88	23.0%	315,469,395.12
70981	EDUCATION N.E.C	409,833,000.00	94,363,604.88	94,363,604.88	23.0%	315,469,395.12
710	SOCIAL PROTECTION	26,097,856,000.00	9,550,068,602.77	9,550,068,602.77	36.6%	16,547,787,397.23
7102	OLD AGE	24,141,950,000.00	9,206,210,858.93	9,206,210,858.93	38.1%	14,935,739,141.07
71021	OLD AGE	24,141,950,000.00	9,206,210,858.93	9,206,210,858.93	38.1%	14,935,739,141.07
7103	SURVIVORS	1,001,060,000.00	200,278,993.00	200,278,993.00	20.0%	800,781,007.00
71031	SURVIVORS	1,001,060,000.00	200,278,993.00	200,278,993.00	20.0%	800,781,007.00
7104	FAMILY AND CHILDREN	76,318,000.00	15,776,306.84	15,776,306.84	20.7%	60,541,693.16
71041	FAMILY AND CHILDREN	76,318,000.00	15,776,306.84	15,776,306.84	20.7%	60,541,693.16
7105	UNEMPLOYMENT	794,328,000.00	115,752,080.00	115,752,080.00	14.6%	678,575,920.00
71051	UNEMPLOYMENT	794,328,000.00	115,752,080.00	115,752,080.00	14.6%	678,575,920.00
7107	SOCIAL EXCLUSSION N.E.C	16,200,000.00	-	•	0.0%	16,200,000.00
71071	SOCIAL EXCLUSION N.E.C.	16,200,000.00	-	-	0.0%	16,200,000.00
7109	SOCIAL PROTECTION N.E.C.	68,000,000.00	12,050,364.00	12,050,364.00	17.7%	55,949,636.00
71091	SOCIAL PROTECTION N.E.C.	68,000,000.00	12,050,364.00	12,050,364.00	17.7%	55,949,636.00

Table 12: Overhead Expenditure by Functional Classification

Borno State Government Budget Performance Report 2025 Q1 - Overhead Expenditure by Functional Classification

Code	Function	2025 Original Budget	2025 Q1 Performance	2025 Performance Year to Date (Q1)	% Performance Year to Date against 2025 Original Budget	Balance (against Original Budget)
	Total Overhead Expenditure	150,897,550,000.00	11,152,411,864.60	11,152,411,864.60	<u>7.4%</u>	139,745,138,135.40
701	GENERAL PUBLIC SERVICES	71,461,566,000.00	7,167,173,249.10	7,167,173,249.10	10.0%	64,294,392,750.90
7011	EXECUTIVE AND LEGISLATIVE ORGANS, FINANCIAL AND FISCAL AFFAIRS, EXTERNAL A	43,312,103,000.00	5,996,302,951.74	5,996,302,951.74	13.8%	37,315,800,048.26
70111	EXECUTIVE AND LEGISLATIVE ORGANS	36,289,567,000.00	4,819,927,494.07	4,819,927,494.07	13.3%	31,469,639,505.93
70112	FINANCIAL AND FISCAL AFFAIRS	7,022,536,000.00	1,176,375,457.67	1,176,375,457.67	16.8%	5,846,160,542.33
7013	GENERAL SERVICES	27,482,130,000.00	1,128,816,910.88	1,128,816,910.88	4.1%	26,353,313,089.12
70131	GENERAL PERSONNEL SERVICES	1,757,836,000.00	241,769,582.87	241,769,582.87	13.8%	1,516,066,417.13
70132	OVERALL PLANNING AND STATISTICAL SERVICES	4,611,000,000.00	589,301,499.19	589,301,499.19	12.8%	4,021,698,500.81
70133 7016	OTHER GENERAL SERVICES	21,113,294,000.00	297,745,828.82	297,745,828.82	1.4%	20,815,548,171.18
70161	GENERAL PUBLIC SERVICES N.E.C. GENERAL PUBLIC SERVICES N.E.C.	598,333,000.00	27,798,312.68	27,798,312.68	4.6%	570,534,687.32
70181	PUBLIC DEBT TRANSACTIONS	598,333,000.00	27,798,312.68	27,798,312.68	4.6%	570,534,687.32
70171	PUBLIC DEBT TRANSACTIONS	69,000,000.00 69,000,000.00	14,255,073.80 14,255,073.80	14,255,073.80 14,255,073.80	20.7% 20.7%	54,744,926.20 54,744,926.20
70171	PUBLIC ORDER AND SAFETY	16,566,291,000.00	774,504,667.59	774,504,667.59	4.7%	15,791,786,332.41
7033	LAW COURTS	1,766,291,000.00	326,667,622.37	326,667,622.37	18.5%	1,439,623,377.63
70331	LAW COURTS	1,766,291,000.00	326,667,622.37	326,667,622.37	18.5%	1,439,623,377.63
7036	PUBLIC ORDER AND SAFETY N.E.C.	14,800,000,000.00	447,837,045.22	447,837,045.22	3.0%	14,352,162,954.78
70361	PUBLIC ORDER AND SAFETY N.E.C.	14,800,000,000.00	447,837,045.22	447,837,045.22	3.0%	14,352,162,954.78
704	ECONOMIC AFFAIRS	11,960,437,000.00	450,762,497.74	450,762,497.74	3.8%	11,509,674,502.26
7041	GENERAL ECONOMIC, COMMERCIAL, AND LABOUR AFFAIRS	1,062,320,000.00	41,516,886.27	41,516,886.27	3.9%	1,020,803,113.73
70411	GENERAL ECONOMIC AND COMMERCIALAFFAIRS	1,062,320,000.00	41,516,886.27	41,516,886.27	3.9%	1,020,803,113.73
7042	AGRICULTURE, FORESTRY, FISHING, AND HUNTING	1,695,075,000.00	62,548,330.43	62,548,330.43	3.7%	1,632,526,669.57
70421	AGRICULTURE	588,635,000.00	52,425,029.69	52,425,029.69	8.9%	536,209,970.31
70422	FORESTRY	378,440,000.00	52,425,025.05	52,425,025.05	0.0%	378,440,000.00
70423	FISHING AND HUNTING	728,000,000.00	10,123,300.74	10,123,300.74	1.4%	717,876,699.26
7043	FUEL AND ENERGY	232,550,000.00	708,481.18	708,481.18	0.3%	231,841,518.82
70435	ELECTRICITY	232,550,000.00	708,481.18	708.481.18		231.841.518.82
7044	MINING, MANUFACTURING, AND CONSTRUCTION	166,322,000.00	, 00, 101.10	,00,101.10	0.0%	166,322,000.00
70441	MINING OF MINERAL RESOURCES OTHER THAN MINERAL FUELS	166,322,000.00	-	-	0.0%	166,322,000.00
7045	TRANSPORT	7,980,984,000.00	311,123,957.82	311,123,957.82	3.9%	7,669,860,042.18
70451	ROAD TRANSPORT	7,980,984,000.00	311,123,957.82	311,123,957.82	3.9%	7,669,860,042.18
7046	COMMUNICATION	638,306,000.00	22,051,820.67	22,051,820.67	3.5%	616,254,179.33
70461	COMMUNICATION	638,306,000,00	22,051,820.67	22,051,820,67	3.5%	616.254.179.33
7047	OTHER INDUSTRIES	184,880,000.00	12,813,021.37	12,813,021.37	6.9%	172,066,978.63
70471	DISTRIBUTIVE TRADE, STORAGE AND WAREHOUSING	99,820,000.00	12,582,025.16	12,582,025.16	12.6%	87,237,974.84
70472	HOTELS AND RESTUARANTS	9,035,000.00	-	-	0.0%	9,035,000.00
70474	MULTIPURPOSE DEVELOPMENT PROJECTS	76,025,000.00	230,996.21	230,996,21	0.3%	75,794,003.79
705	ENVIRONMENTAL PROTECTION	933,808,000.00	27,358,078.99	27,358,078.99	2.9%	906,449,921.01
7051	WASTE MANAGEMENT	523,808,000.00	20,984,554.49	20,984,554.49	4.0%	502,823,445.51
70511	WASTE MANAGEMENT	523,808,000.00	20,984,554.49	20,984,554.49	4.0%	502,823,445.51
7056	ENVIRONMENTAL PROTECTION N.E.C.	410,000,000.00	6,373,524.50	6,373,524.50	1.6%	403,626,475.50
70561	ENVIRONMENTAL PROTECTION N.E.C.	410,000,000.00	6,373,524.50	6,373,524.50	1.6%	403,626,475.50
706	HOUSING AND COMMUNITY AMMENITIES	13,608,735,000.00	664,880,966.84	664,880,966.84	4.9%	12,943,854,033.16
7061	HOUSING DEVELOPMENT	895,660,000.00	84,328,395.43	84,328,395.43	9.4%	811,331,604.57
70611	HOUSING DEVELOPMENT	895,660,000.00	84,328,395.43	84,328,395.43	9.4%	811,331,604.57
7062	COMMUNITY DEVELOPMENT	9,210,993,000.00	30,730,708.75	30,730,708.75	0.3%	9,180,262,291.25
70621	COMMUNITY DEVELOPMENT	9,210,993,000.00	30,730,708.75	30,730,708.75	0.3%	9,180,262,291.25
7063	WATER SUPPLY	3,344,037,000.00	549,821,862.66	549,821,862.66	16.4%	2,794,215,137.34
70631	WATER SUPPLY	3,344,037,000.00	549,821,862.66	549,821,862.66	16.4%	2,794,215,137.34
7066	HOUSING AND COMMUNITY AMENITIES N.E.C.	158,045,000.00	-	-	0.0%	158,045,000.00
70661	HOUSING AND COMMUNITY AMENITIES N.E.C.	158,045,000.00	-	-	0.0%	158,045,000.00
707	HEALTH	7,921,153,000.00	271,826,371.66	271,826,371.66	3.4%	7,649,326,628.34
7071	MEDICAL PRODUCTS, APPLIANCES, AND EQUIPMENT	2,298,350,000.00	-	-	0.0%	2,298,350,000.00
70711	PHARMACEUTICAL PRODUCTS	2,298,350,000.00	-		0.0%	2,298,350,000.00
7073	HOSPITAL SERVICES	3,484,005,000.00	12,196,721.13	12,196,721.13	0.4%	3,471,808,278.87
70731	GENERAL HOSPITAL SERVICES	2,814,000,000.00	12,196,721.13	12,196,721.13	0.4%	2,801,803,278.87
70732	SPECIALIZED HOSPITAL SERVICES	670,005,000.00	-	-	0.0%	670,005,000.00
7074	PUBLIC HEALTH SERVICES	601,498,000.00	149,068,674.35	149,068,674.35	24.8%	452,429,325.65
70741	PUBLIC HEALTH SERVICES	601,498,000.00	149,068,674.35	149,068,674.35	24.8%	452,429,325.65
7076	HEALTH N.E.C.	1,537,300,000.00	110,560,976.18	110,560,976.18	7.2%	1,426,739,023.82
70761	HEALTH N.E.C.	1,537,300,000.00	110,560,976.18	110,560,976.18	7.2%	1,426,739,023.82
708	RECREATION, CULTURE AND RELIGION	13,196,745,000.00	815,989,098.58	815,989,098.58	6.2%	12,380,755,901.42
7081	RECREATIONAL AND SPORTING SERVICES	2,600,000.00	197,560.43	197,560.43	7.6%	2,402,439.57
70811	RECREATIONAL AND SPORTING SERVICES	2,600,000.00	197,560.43	197,560.43	7.6%	2,402,439.57

Borno State Government Budget Performance Report 2025 Q1 - Overhead Expenditure by Functional Classification

Code	Function	2025 Original Budget	2025 Q1 Performance	2025 Performance Year to Date (Q1)	% Performance Year to Date against 2025 Original Budget	Balance (against Original Budget)
7082	CULTURAL SERVICES	6,000,000.00	-	-	0.0%	6,000,000.00
70821	CULTURAL SERVICES	6,000,000.00	-	-	0.0%	6,000,000.00
7083	BROADCASTING AND PUBLISHING SERVICES	6,008,450,000.00	481,653,380.83	481,653,380.83	8.0%	5,526,796,619.17
70831	BROADCASTING AND PUBLISHING SERVICES	6,008,450,000.00	481,653,380.83	481,653,380.83	8.0%	5,526,796,619.17
7084	RELIGIOUS AND OTHER COMMUNITY SERVICES	7,178,995,000.00	334,138,157.32	334,138,157.32	4.7%	6,844,856,842.68
70841	RELIGIOUS AND OTHER COMMUNITY SERVICES	7,178,995,000.00	334,138,157.32	334,138,157.32	4.7%	6,844,856,842.68
7085	R & D RECREATION, CULTURE AND RELIGION	700,000.00	-	-	0.0%	700,000.00
70851	R & D RECREATION, CULTURE AND RELIGION	700,000.00	-	-	0.0%	700,000.00
709	EDUCATION	9,749,949,000.00	937,295,353.27	937,295,353.27	9.6%	8,812,653,646.73
7091	PRE-PRIMARY AND PRIMARY EDUCATION	679,700,000.00	209,545,544.35	209,545,544.35	30.8%	470,154,455.65
70912	PRIMARY EDUCATION	679,700,000.00	209,545,544.35	209,545,544.35	30.8%	470,154,455.65
7092	SECONDARY EDUCATION	549,000,000.00	22,893,616.33	22,893,616.33	4.2%	526,106,383.67
70922	UPPER-SECONDARY EDUCATION	549,000,000.00	22,893,616.33	22,893,616.33	4.2%	526,106,383.67
7094	TERTIARY EDUCATION	3,532,252,000.00	134,726,232.32	134,726,232.32	3.8%	3,397,525,767.68
70941	FIRST STAGE OF TERTIARY EDUCATION	1,650,628,000.00	83,377,846.49	83,377,846.49	5.1%	1,567,250,153.51
70942	SECOND STAGE OF TERTIARY EDUCATION	1,881,624,000.00	51,348,385.83	51,348,385.83	2.7%	1,830,275,614.17
7095	EDUCATION NOT DEFINABLE BY LEVEL	310,617,000.00	2,915,938.10	2,915,938.10	0.9%	307,701,061.90
70951	EDUCATION NOT DEFINABLE BY LEVEL	310,617,000.00	2,915,938.10	2,915,938.10	0.9%	307,701,061.90
7097	R & D EDUCATION	4,000,000.00	-	•	0.0%	4,000,000.00
70971	R & D EDUCATION	4,000,000.00	-	-	0.0%	4,000,000.00
7098	EDUCATION N.E.C.	4,674,380,000.00	567,214,022.17	567,214,022.17	12.1%	4,107,165,977.83
70981	EDUCATION N.E.C	4,674,380,000.00	567,214,022.17	567,214,022.17	12.1%	4,107,165,977.83
710	SOCIAL PROTECTION	5,498,866,000.00	42,621,580.83	42,621,580.83	0.8%	5,456,244,419.17
7102	OLD AGE	55,000,000.00	1,310,201.40	1,310,201.40	2.4%	53,689,798.60
71021	OLD AGE	55,000,000.00	1,310,201.40	1,310,201.40	2.4%	53,689,798.60
7104	FAMILY AND CHILDREN	1,465,891,000.00	6,010,862.93	6,010,862.93	0.4%	1,459,880,137.07
71041	FAMILY AND CHILDREN	1,465,891,000.00	6,010,862.93	6,010,862.93	0.4%	1,459,880,137.07
7105	UNEMPLOYMENT	1,918,045,000.00	29,000,257.50	29,000,257.50	1.5%	1,889,044,742.50
71051	UNEMPLOYMENT	1,918,045,000.00	29,000,257.50	29,000,257.50	1.5%	1,889,044,742.50
7107	SOCIAL EXCLUSSION N.E.C	250,000,000.00	-	•	0.0%	250,000,000.00
71071	SOCIAL EXCLUSION N.E.C.	250,000,000.00	-	-	0.0%	250,000,000.00
7109	SOCIAL PROTECTION N.E.C.	1,809,930,000.00	6,300,259.00	6,300,259.00	0.3%	1,803,629,741.00
71091	SOCIAL PROTECTION N.E.C.	1,809,930,000.00	6,300,259.00	6,300,259.00	0.3%	1,803,629,741.00

Table 13: Capital Expenditure by Functional Classification

Code	Function	2025 Original Budget	2025 Q1 Performance	2025 Performance Year to Date (Q1)	% Performance Year to Date against 2025 Original Budget	Balance (against Original Budget)
	Total Capital Expenditure	373,679,246,000.00	52,874,924,916.30	52,874,924,916.30	<u>14.1%</u>	320,804,321,083.70
701	GENERAL PUBLIC SERVICES	31,693,421,000.00	1,841,962,220.77	1,841,962,220.77	5.8%	29,851,458,779.23
7011	EXECUTIVE AND LEGISLATIVE ORGANS, FINANCIAL AND FISCAL AFFAIRS, EXTERNAL A	16,915,650,000.00	1,037,735,314.72	1,037,735,314.72	6.1%	15,877,914,685.28
70111	EXECUTIVE AND LEGISLATIVE ORGANS	9,241,000,000.00	885,420,106.72	885,420,106.72	9.6%	8,355,579,893.28
70112	FINANCIAL AND FISCAL AFFAIRS	7,674,650,000.00	152,315,208.00	152,315,208.00	2.0%	7,522,334,792.00
7013	GENERAL SERVICES	9,546,485,000.00	47,414,162.50	47,414,162.50	0.5%	9,499,070,837.50
70131	GENERAL PERSONNEL SERVICES	262,635,000.00	4,990,800.00	4,990,800.00	1.9%	257,644,200.00
70132	OVERALL PLANNING AND STATISTICAL SERVICES	2,615,500,000.00	21,458,250.00	21,458,250.00	0.8%	2,594,041,750.00
70133	OTHER GENERAL SERVICES	6,668,350,000.00	20,965,112.50	20,965,112.50	0.3%	6,647,384,887.50
7016	GENERAL PUBLIC SERVICES N.E.C.	5,211,286,000.00	756,812,743.55	756,812,743.55	14.5%	4,454,473,256.45
70161	GENERAL PUBLIC SERVICES N.E.C.	5,211,286,000.00	756,812,743.55	756,812,743.55	14.5%	4,454,473,256.45
7017	PUBLIC DEBT TRANSACTIONS	20,000,000.00	-	-	0.0%	20,000,000.00
70171	PUBLIC DEBT TRANSACTIONS	20,000,000.00	-	-	0.0%	20,000,000.00
703	PUBLIC ORDER AND SAFETY	4,167,200,000.00	855,413,401.05	855,413,401.05	20.5%	3,311,786,598.95
7033	LAW COURTS	1,867,200,000.00	183,413,401.05	183,413,401.05	9.8%	1,683,786,598.95
70331	LAW COURTS	1,867,200,000.00	183,413,401.05	183,413,401.05	9.8%	1,683,786,598.95
7036	PUBLIC ORDER AND SAFETY N.E.C.	2,300,000,000.00	672,000,000.00	672,000,000.00	29.2%	1,628,000,000.00
70361	PUBLIC ORDER AND SAFETY N.E.C.	2,300,000,000.00	672,000,000.00	672,000,000.00	29.2%	1.628.000.000.00
704	ECONOMIC AFFAIRS	114,527,076,000.00	33,780,267,327.64	33,780,267,327.64	29.5%	80,746,808,672.36
7041	GENERAL ECONOMIC, COMMERCIAL, AND LABOUR AFFAIRS	15,428,000,000.00	900,030,361.25	900,030,361.25	5.8%	14,527,969,638.75
70411	GENERAL ECONOMIC AND COMMERCIALAFFAIRS	15,428,000,000.00	900,030,361.25	900,030,361.25	5.8%	14,527,969,638.75
70411 7042	AGRICULTURE, FORESTRY, FISHING, AND HUNTING	28,259,000,000.00			15.2%	23,962,655,178.73
7042	AGRICULTURE	18,836,000,000.00	4,296,344,821.27	4,296,344,821.27	22.1%	
70421	FORESTRY		4,168,711,513.97	4,168,711,513.97		14,667,288,486.03
70422		1,520,000,000.00	42,392,657.30	42,392,657.30	2.8%	1,477,607,342.70
	FISHING AND HUNTING	7,903,000,000.00	85,240,650.00	85,240,650.00	1.1%	7,817,759,350.00
7043		3,633,231,000.00	167,009,250.00	167,009,250.00	4.6%	3,466,221,750.00
70435	ELECTRICITY	3,633,231,000.00	167,009,250.00	167,009,250.00	4.6%	3,466,221,750.00
7044	MINING, MANUFACTURING, AND CONSTRUCTION	1,000,000,000.00	-	-	0.0%	1,000,000,000.00
70441	MINING OF MINERAL RESOURCES OTHER THAN MINERAL FUELS	1,000,000,000.00	-	-	0.0%	1,000,000,000.00
7045	TRANSPORT	62,563,964,000.00	28,392,314,393.87	28,392,314,393.87	45.4%	34,171,649,606.13
70451	ROAD TRANSPORT	62,563,964,000.00	28,392,314,393.87	28,392,314,393.87	45.4%	34,171,649,606.13
7046	COMMUNICATION	2,973,781,000.00	-	-	0.0%	2,973,781,000.00
70461	COMMUNICATION	2,973,781,000.00	-	-	0.0%	2,973,781,000.00
7047	OTHER INDUSTRIES	669,100,000.00	24,568,501.25	24,568,501.25	3.7%	644,531,498.75
70471	DISTRIBUTIVE TRADE, STORAGE AND WAREHOUSING	20,100,000.00	-	-	0.0%	20,100,000.00
70472	HOTELS AND RESTUARANTS	185,000,000.00	-	-	0.0%	185,000,000.00
70474	MULTIPURPOSE DEVELOPMENT PROJECTS	464,000,000.00	24,568,501.25	24,568,501.25	5.3%	439,431,498.75
705	ENVIRONMENTAL PROTECTION	18,307,731,000.00	85,524,000.00	85,524,000.00	0.5%	18,222,207,000.00
7051	WASTE MANAGEMENT	217,340,000.00	-	-	0.0%	217,340,000.00
70511	WASTE MANAGEMENT	217,340,000.00	-	-	0.0%	217,340,000.00
7056	ENVIRONMENTAL PROTECTION N.E.C.	18,090,391,000.00	85,524,000.00	85,524,000.00	0.5%	18,004,867,000.00
70561	ENVIRONMENTAL PROTECTION N.E.C.	18,090,391,000.00	85,524,000.00	85,524,000.00	0.5%	18,004,867,000.00
706	HOUSING AND COMMUNITY AMMENITIES	42,078,815,000.00	4,007,157,220.79	4,007,157,220.79	9.5%	38,071,657,779.21
7061	HOUSING DEVELOPMENT	25,228,300,000.00	3,549,928,892.27	3,549,928,892.27	14.1%	21,678,371,107.73
70611	HOUSING DEVELOPMENT	25,228,300,000.00	3,549,928,892.27	3,549,928,892.27	14.1%	21,678,371,107.73
7062	COMMUNITY DEVELOPMENT	6,729,015,000.00	-	-	0.0%	6,729,015,000.00
70621	COMMUNITY DEVELOPMENT	6,729,015,000.00	-	-	0.0%	6,729,015,000.00
7063	WATER SUPPLY	9,730,000,000.00	388,133,328.52	388,133,328.52	4.0%	9,341,866,671.48
70631	WATER SUPPLY	9,730,000,000.00	388,133,328.52	388,133,328.52	4.0%	9,341,866,671.48
7066	HOUSING AND COMMUNITY AMENITIES N.E.C.	391,500,000.00	69,095,000.00	69,095,000.00	17.6%	322,405,000.00
70661	HOUSING AND COMMUNITY AMENITIES N.E.C.	391,500,000.00	69,095,000.00	69,095,000.00	17.6%	322,405,000.00
707	HEALTH	66,478,059,000.00	5,943,494,214.66	5,943,494,214.66	8.9%	60,534,564,785.34
7071	MEDICAL PRODUCTS, APPLIANCES, AND EQUIPMENT	186,325,000.00	3,343,434,214.00	3,343,434,214.00	0.0%	186,325,000.00
70711	PHARMACEUTICAL PRODUCTS	186,325,000.00		-	0.0%	186,325,000.00
		100,323,000.00	-	-		
		24 060 064 000 00	1 470 412 226 00	1 470 413 336 00		
7073 70731	HOSPITAL SERVICES GENERAL HOSPITAL SERVICES	34,868,864,000.00 12,314,293,000.00	1,479,412,236.88 125,130,000.00	1,479,412,236.88 125,130,000.00	4.2% 1.0%	33,389,451,763.12 12,189,163,000.00

Code	Function	2025 Original Budget	2025 Q1 Performance	2025 Performance Year to Date (Q1)	% Performance Year to Date against 2025 Original Budget	Balance (against Original Budget)
7074	PUBLIC HEALTH SERVICES	11,455,245,000.00	969,456,555.74	969,456,555.74	8.5%	10,485,788,444.26
70741	PUBLIC HEALTH SERVICES	11,455,245,000.00	969,456,555.74	969,456,555.74	8.5%	10,485,788,444.26
7076	HEALTH N.E.C.	19,967,625,000.00	3,494,625,422.04	3,494,625,422.04	17.5%	16,472,999,577.96
70761	HEALTH N.E.C.	19,967,625,000.00	3,494,625,422.04	3,494,625,422.04	17.5%	16,472,999,577.96
708	RECREATION, CULTURE AND RELIGION	13,153,900,000.00	962,043,476.50	962,043,476.50	7.3%	12,191,856,523.50
7081	RECREATIONAL AND SPORTING SERVICES	10,000,000.00	-	-	0.0%	10,000,000.00
70811	RECREATIONAL AND SPORTING SERVICES	10,000,000.00	-	-	0.0%	10,000,000.00
7082	CULTURAL SERVICES	322,100,000.00	-	-	0.0%	322,100,000.00
70821	CULTURAL SERVICES	322,100,000.00	-	-	0.0%	322,100,000.00
7083	BROADCASTING AND PUBLISHING SERVICES	8,440,000,000.00	50,245,972.50	50,245,972.50	0.6%	8,389,754,027.50
70831	BROADCASTING AND PUBLISHING SERVICES	8,440,000,000.00	50,245,972.50	50,245,972.50	0.6%	8,389,754,027.50
7084	RELIGIOUS AND OTHER COMMUNITY SERVICES	4,378,400,000.00	911,797,504.00	911,797,504.00	20.8%	3,466,602,496.00
70841	RELIGIOUS AND OTHER COMMUNITY SERVICES	4,378,400,000.00	911,797,504.00	911,797,504.00	20.8%	3,466,602,496.00
7085	R & D RECREATION, CULTURE AND RELIGION	3,400,000.00	-		0.0%	3,400,000.00
70851	R & D RECREATION, CULTURE AND RELIGION	3,400,000.00	-	-	0.0%	3,400,000.00
709	EDUCATION	52,989,144,000.00	3,248,551,772.14	3,248,551,772.14	6.1%	49,740,592,227.86
7091	PRE-PRIMARY AND PRIMARY EDUCATION	11,003,400,000.00	91,842,080.09	91,842,080.09	0.8%	10,911,557,919.91
70912	PRIMARY EDUCATION	11,003,400,000.00	91,842,080.09	91,842,080.09	0.8%	10,911,557,919.91
7092	SECONDARY EDUCATION	500,000,000.00	-	-	0.0%	500,000,000.00
70922	UPPER-SECONDARY EDUCATION	500,000,000.00	-	-	0.0%	500,000,000.00
7094	TERTIARY EDUCATION	21,792,094,000.00	1,298,531,034.99	1,298,531,034.99	6.0%	20,493,562,965.01
70941	FIRST STAGE OF TERTIARY EDUCATION	7,239,929,000.00	154,206,225.00	154,206,225.00	2.1%	7,085,722,775.00
70942	SECOND STAGE OF TERTIARY EDUCATION	14,552,165,000.00	1,144,324,809.99	1,144,324,809.99	7.9%	13,407,840,190.01
7095	EDUCATION NOT DEFINABLE BY LEVEL	1,287,650,000.00	173,743,292.00	173,743,292.00	13.5%	1,113,906,708.00
70951	EDUCATION NOT DEFINABLE BY LEVEL	1,287,650,000.00	173,743,292.00	173,743,292.00		1,113,906,708.00
7097	R & D EDUCATION	20,000,000.00	-	-	0.0%	20,000,000.00
70971	R & D EDUCATION	20,000,000.00	-	-	0.0%	20,000,000.00
7098	EDUCATION N.E.C.	18,386,000,000.00	1,684,435,365.06	1,684,435,365.06	9.2%	16,701,564,634.94
70981	EDUCATION N.E.C	18,386,000,000.00	1,684,435,365.06	1,684,435,365.06	9.2%	16,701,564,634.94
710	SOCIAL PROTECTION	30,283,900,000.00	2,150,511,282.75	2,150,511,282.75	7.1%	28,133,388,717.25
7102	OLD AGE	66,000,000.00	-		0.0%	66,000,000.00
71021	OLD AGE	66,000,000.00	-	-	0.0%	66,000,000.00
7104	FAMILY AND CHILDREN	8,134,900,000.00	499,478,350.00	499,478,350.00	6.1%	7,635,421,650.00
71041	FAMILY AND CHILDREN	8,134,900,000.00	499,478,350.00	499,478,350.00		7,635,421,650.00
7105	UNEMPLOYMENT	6,770,000,000.00	1,605,572,700.00	1,605,572,700.00		5,164,427,300.00
71051	UNEMPLOYMENT	6,770,000,000.00	1,605,572,700.00	1,605,572,700.00		5,164,427,300.00
7107	SOCIAL EXCLUSSION N.E.C	7,100,000,000.00	-		0.0%	7,100,000,000.00
71071	SOCIAL EXCLUSION N.E.C.	7,100,000,000.00	-	-	0.0%	7,100,000,000.00
7109	SOCIAL PROTECTION N.E.C.	8,213,000,000.00	45,460,232.75	45,460,232.75		8,167,539,767.25
71091	SOCIAL PROTECTION N.E.C.	8,213,000,000.00	45,460,232.75	45,460,232.75		8,167,539,767.25

Table 14: Other Expenditure by Functional Classification

Borno State Government Budget Performance Report 2025 Q1 - Other Expenditure by Functional Classification

Code	Function	2025 Original Budget	2025 Q1 Performance	2025 Performance Year to Date (Q1)	% Performance Year to Date against 2025 Original Budget	Balance (against Original Budget)
	Total Other Expenditure	23,415,630,000.00	<i>2,950,037,584.39</i>	<u>2,950,037,584.39</u>	<u>12.6%</u>	20,465,592,415.62
701	GENERAL PUBLIC SERVICES	23,109,000,000.00	2,949,967,584.39	2,949,967,584.39	12.8%	20,159,032,415.62
7011	EXECUTIVE AND LEGISLATIVE ORGANS, FINANCIAL AND FISCAL AFFAIRS, EXTERNAL A	1,000,000,000.00	10,000,000.00	10,000,000.00	1.0%	990,000,000.00
70111	EXECUTIVE AND LEGISLATIVE ORGANS	500,000,000.00	10,000,000.00	10,000,000.00	2.0%	490,000,000.00
70112	FINANCIAL AND FISCAL AFFAIRS	500,000,000.00	-	-	0.0%	500,000,000.00
7013	GENERAL SERVICES	1,000,000,000.00	-	•	0.0%	1,000,000,000.00
70133	OTHER GENERAL SERVICES	1,000,000,000.00	-	-	0.0%	1,000,000,000.00
7017	PUBLIC DEBT TRANSACTIONS	20,004,000,000.00	2,929,967,584.39	2,929,967,584.39	14.6%	17,074,032,415.62
70171	PUBLIC DEBT TRANSACTIONS	20,004,000,000.00	2,929,967,584.39	2,929,967,584.39	14.6%	17,074,032,415.62
7018	TRANSFERS OFA GENERAL CHARACTER BETWEEN DIFFERENT LEVELS OF GOVERNMENT	1,105,000,000.00	10,000,000.00	10,000,000.00	0.9%	1,095,000,000.00
70181	TRANSFERS OF A GENERAL CHARACTER BETWEEN DIFFERENT LEVELS OF GOVERNMENT	1,105,000,000.00	10,000,000.00	10,000,000.00	0.9%	1,095,000,000.00
704	ECONOMIC AFFAIRS	13,000,000.00	70,000.00	70,000.00	0.5%	12,930,000.00
7041	GENERAL ECONOMIC, COMMERCIAL, AND LABOUR AFFAIRS	11,500,000.00	-	•	0.0%	11,500,000.00
70411	GENERAL ECONOMIC AND COMMERCIALAFFAIRS	11,500,000.00	-	-	0.0%	11,500,000.00
7045	TRANSPORT	1,500,000.00	70,000.00	70,000.00	4.7%	1,430,000.00
70451	ROAD TRANSPORT	1,500,000.00	70,000.00	70,000.00	4.7%	1,430,000.00
706	HOUSING AND COMMUNITY AMMENITIES	283,380,000.00	-	•	0.0%	283,380,000.00
7061	HOUSING DEVELOPMENT	200,000,000.00	-	•	0.0%	200,000,000.00
70611	HOUSING DEVELOPMENT	200,000,000.00	-	-	0.0%	200,000,000.00
7063	WATER SUPPLY	83,380,000.00	•	-	0.0%	83,380,000.00
70631	WATER SUPPLY	83,380,000.00	-	-	0.0%	83,380,000.00
709	EDUCATION	10,250,000.00	•	-	0.0%	10,250,000.00
7094	TERTIARY EDUCATION	10,250,000.00	•	•	0.0%	10,250,000.00
70941	FIRST STAGE OF TERTIARY EDUCATION	250,000.00	-	-	0.0%	250,000.00
70942	SECOND STAGE OF TERTIARY EDUCATION	10,000,000.00	-	-	0.0%	10,000,000.00

2.F Expenditure by Programme Classification

Table 15: Total Expenditure by Programme Classification

Borno State Government Budget Performance Report 2025 Q1 - Total Expenditure by Programme Classification

Code	Programme (Sector and Objective)	2025 Original Budget	2025 Q1 Performance	2025 Performance Year to Date (Q1)	% Performance Year to Date against 2025 Original Budget	Balance (against Original Budget)
	<u>Total Expenditure</u>	<i>615,857,950,000.00</i>	<u>83,414,396,181.71</u>	83,414,396,181.71	<u>13.5%</u>	532,443,553,818.29
01	Agriculture	28,431,124,000.00	4,418,240,282.04	4,418,240,282.04	15.5%	24,012,883,717.96
0101	Effective governance of the Agriculture Sector	18,402,989,000.00	4,322,025,673.55	4,322,025,673.55	23.5%	14,080,963,326.45
0103	Enhancement of food production and productivity	1,266,400,000.00	607.75	607.75	0.0%	1,266,399,392.25
0105	Enhancement of fisheries resources development (aquaculture, marine, inland, artisanal)	8,631,000,000.00	95,363,950.74	95,363,950.74	1.1%	8,535,636,049.26
0107	Promotion of enabling environment for increased agricultural development	130,735,000.00	850,050.00	850,050.00	0.7%	129,884,950.00
02	Societal Re-orientation	34,088,365,000.00	1,861,839,535.09	1,861,839,535.09	5.5%	32,226,525,464.91
0210	Societal Re-orientation - General	34,088,365,000.00	1,861,839,535.09	1,861,839,535.09	5.5%	32,226,525,464.91
03	Poverty Alleviation	16,038,045,000.00	1,634,572,957.50	1,634,572,957.50	10.2%	14,403,472,042.50
0310	Poverty Alleviation - General	16,038,045,000.00	1,634,572,957.50	1,634,572,957.50	10.2%	14,403,472,042.50
04	Health	92,103,807,000.00	8,026,699,372.02	8,026,699,372.02	8.7%	84,077,107,627.98
0401	Effective governance of the health system	40,675,738,000.00	2,025,741,274.27	2,025,741,274.27	5.0%	38,649,996,725.73
0403	Enhancement of the delivery of Essential Package of Health Services (EPHS) to all citizens	47,938,498,000.00	5,719,834,041.88	5,719,834,041.88	11.9%	42,218,663,958.12
0404	Provision of the right number and right skill mix of competent, motivated, and productive Human Re	2,123,325,000.00	51,645,208.74	51,645,208.74	2.4%	2,071,679,791.26
0409	Provision of universal health coverage and financial risk protection for citizens	1,366,246,000.00	229,478,847.13	229,478,847.13	16.8%	1,136,767,152.87
05	Education	74,713,670,000.00	6,998,551,782.43	6,998,551,782.43	9.4%	67,715,118,217.57
0501	Effective governance of the education system	57,702,860,000.00	5,861,972,230.56	5,861,972,230.56	10.2%	51,840,887,769.44
0503	Equity and inclusiveness in the provision of educational services	17,010,810,000.00	1,136,579,551.87	1,136,579,551.87	6.7%	15,874,230,448.13
06	Housing and Urban Development	66,998,676,000.00	26,222,086,100.41	26,222,086,100.41	39.1%	40,776,589,899.59
0610	Housing and Urban Development - General	66,998,676,000.00	26,222,086,100.41	26,222,086,100.41	39.1%	40,776,589,899.59
07	Gender	9,677,109,000.00	521,265,519.77	521,265,519.77	5.4%	9,155,843,480.23
0710	Gender - General	9,677,109,000.00	521,265,519.77	521,265,519.77	5.4%	9,155,843,480.23
08	Youth	1,651,325,000.00	156,289,775.01	156,289,775.01	9.5%	1,495,035,224.99
0810	Youth - General	1,651,325,000.00	156,289,775.01	156,289,775.01	9.5%	1,495,035,224.99
09	Environmental Improvement	22,426,848,000.00	405,832,777.86	405,832,777.86	1.8%	22,021,015,222.14
0910	Environmental Improvement - General	22,426,848,000.00	405,832,777.86	405,832,777.86	1.8%	22,021,015,222.14
10	Water Resources and Rural Development	13,628,023,000.00	1,113,347,670.00	1,113,347,670.00	8.2%	12,514,675,330.00
1010	Water Resources and Rural Deve - General	13,628,023,000.00	1,113,347,670.00	1,113,347,670.00	8.2%	12,514,675,330.00
11	Information Communication and Technology	5,251,500,000.00	160,960,304.23	160,960,304.23	3.1%	5,090,539,695.77
1110	Information Communication and Technology - General	5,251,500,000.00	160,960,304.23	160,960,304.23	3.1%	5,090,539,695.77
12	Growing the Private Sector	18,642,108,000.00	1,092,629,823.52	1,092,629,823.52	5.9%	17,549,478,176.48
1210	Growing the Private Sector - General	18,642,108,000.00	1,092,629,823.52	1,092,629,823.52	5.9%	17,549,478,176.48
13	Reform of Government and Governance	218,256,407,000.00	27,559,352,519.49	27,559,352,519.49	12.6%	190,697,054,480.52
1310	Reform of Government and Governance - General	218,256,407,000.00	27,559,352,519.49	27,559,352,519.49	12.6%	190,697,054,480.52
15	Rail	13,928,063,000.00	3,239,236,602.35	3,239,236,602.35	23.3%	10,688,826,397.65
1510	Rail - General	13,928,063,000.00	3,239,236,602.35	3,239,236,602.35	23.3%	10,688,826,397.65
16	Water Ways	22,880,000.00	3,491,160.00	3,491,160.00	15.3%	19,388,840.00
1610	Water Ways - General	22,880,000.00	3,491,160.00	3,491,160.00	15.3%	19,388,840.00

Table 16: Personnel Expenditure by Programme Classification

Borno State Government Budget Performance Report 2025 Q1 - Personnel Expenditure by Programme Classification

Code	Programme (Sector and Objective)	2025 Original Budget	2025 Q1 Performance	2025 Performance Year to Date (Q1)	% Performance Year to Date against 2025 Original Budget	Balance (against Original Budget)
	Total Personnel Expenditure	67,865,524,000.00	<i>16,437,021,816.43</i>	<u> 16,437,021,816.43</u>	<u>24.2%</u>	<u>51,428,502,183.57</u>
01	Agriculture	375,489,000.00	101,739,787.64	101,739,787.64	27.1%	273,749,212.36
0101	Effective governance of the Agriculture Sector	375,489,000.00	101,739,787.64	101,739,787.64	27.1%	273,749,212.36
02	Societal Re-orientation	263,712,000.00	24,454,927.31	24,454,927.31	9.3%	239,257,072.69
0210	Societal Re-orientation - General	263,712,000.00	24,454,927.31	24,454,927.31	9.3%	239,257,072.69
04	Health	15,581,270,000.00	1,759,733,576.96	1,759,733,576.96	11.3%	13,821,536,423.04
0401	Effective governance of the health system	15,581,270,000.00	1,759,733,576.96	1,759,733,576.96	11.3%	13,821,536,423.04
05	Education	10,464,324,000.00	2,842,197,291.49	2,842,197,291.49	27.2%	7,622,126,708.51
0501	Effective governance of the education system	10,464,324,000.00	2,842,197,291.49	2,842,197,291.49	27.2%	7,622,126,708.51
06	Housing and Urban Development	722,880,000.00	175,161,534.91	175,161,534.91	24.2%	547,718,465.09
0610	Housing and Urban Development - General	722,880,000.00	175,161,534.91	175,161,534.91	24.2%	547,718,465.09
07	Gender	76,318,000.00	15,776,306.84	15,776,306.84	20.7%	60,541,693.16
0710	Gender - General	76,318,000.00	15,776,306.84	15,776,306.84	20.7%	60,541,693.16
08	Youth	956,625,000.00	130,858,774.00	130,858,774.00	13.7%	825,766,226.00
0810	Youth - General	956,625,000.00	130,858,774.00	130,858,774.00	13.7%	825,766,226.00
09	Environmental Improvement	1,286,869,000.00	250,558,041.57	250,558,041.57	19.5%	1,036,310,958.43
0910	Environmental Improvement - General	1,286,869,000.00	250,558,041.57	250,558,041.57	19.5%	1,036,310,958.43
10	Water Resources and Rural Development	470,606,000.00	175,392,478.82	175,392,478.82	37.3%	295,213,521.18
1010	Water Resources and Rural Deve - General	470,606,000.00	175,392,478.82	175,392,478.82	37.3%	295,213,521.18
11	Information Communication and Technology	688,500,000.00	159,470,813.44	159,470,813.44	23.2%	529,029,186.56
1110	Information Communication and Technology - General	688,500,000.00	159,470,813.44	159,470,813.44	23.2%	529,029,186.56
12	Growing the Private Sector	854,836,000.00	138,580,676.09	138,580,676.09	16.2%	716,255,323.91
1210	Growing the Private Sector - General	854,836,000.00	138,580,676.09	138,580,676.09	16.2%	716,255,323.91
13	Reform of Government and Governance	36,051,215,000.00	10,646,827,337.36	10,646,827,337.36	29.5%	25,404,387,662.64
1310	Reform of Government and Governance - General	36,051,215,000.00	10,646,827,337.36	10,646,827,337.36	29.5%	25,404,387,662.64
15	Rail	50,000,000.00	12,779,110.00	12,779,110.00	25.6%	37,220,890.00
1510	Rail - General	50,000,000.00	12,779,110.00	12,779,110.00	25.6%	37,220,890.00
16	Water Ways	22,880,000.00	3,491,160.00	3,491,160.00	15.3%	19,388,840.00
1610	Water Ways - General	22,880,000.00	3,491,160.00	3,491,160.00	15.3%	19,388,840.00

Table 17: Overhead Expenditure by Programme Classification

Borno State Government Budget Performance Report 2025 Q1 - Overhead Expenditure by Programme Classification

Code	Programme (Sector and Objective)	2025 Original Budget	2025 Q1 Performance	2025 Performance Year to Date (Q1)	% Performance Year to Date against 2025 Original Budget	Balance (against Original Budget)
	<u>Total Overhead Expenditure</u>	<u>150,897,550,000.00</u>	11,152,411,864.60	<u>11,152,411,864.60</u>	<u>7.4%</u>	<u>139,745,138,135.40</u>
01	Agriculture	1,316,635,000.00	62,548,330.43	62,548,330.43	4.8%	1,254,086,669.57
0101	Effective governance of the Agriculture Sector	527,500,000.00	51,574,371.94	51,574,371.94	9.8%	475,925,628.06
0103	Enhancement of food production and productivity	53,400,000.00	607.75	607.75	0.0%	53,399,392.25
0105	Enhancement of fisheries resources development (aquaculture, marine, inland, artisanal)	728,000,000.00	10,123,300.74	10,123,300.74	1.4%	717,876,699.26
0107	Promotion of enabling environment for increased agricultural development	7,735,000.00	850,050.00	850,050.00	11.0%	6,884,950.00
02	Societal Re-orientation	20,316,738,000.00	925,587,103.78	925,587,103.78	4.6%	19,391,150,896.22
0210	Societal Re-orientation - General	20,316,738,000.00	925,587,103.78	925,587,103.78	4.6%	19,391,150,896.22
03	Poverty Alleviation	2,168,045,000.00	29,000,257.50	29,000,257.50	1.3%	2,139,044,742.50
0310	Poverty Alleviation - General	2,168,045,000.00	29,000,257.50	29,000,257.50	1.3%	2,139,044,742.50
04	Health	9,328,978,000.00	309,664,980.40	309,664,980.40	3.3%	9,019,313,019.60
0401	Effective governance of the health system	6,651,150,000.00	122,757,697.31	122,757,697.31	1.8%	6,528,392,302.69
0403	Enhancement of the delivery of Essential Package of Health Services (EPHS) to all citizens	1,200,005,000.00	140,046,353.10	140,046,353.10	11.7%	1,059,958,646.90
0404	Provision of the right number and right skill mix of competent, motivated, and productive Human Re	1,407,825,000.00	37,838,608.74	37,838,608.74	2.7%	1,369,986,391.26
0409	Provision of universal health coverage and financial risk protection for citizens	69,998,000.00	9,022,321.25	9,022,321.25	12.9%	60,975,678.75
05	Education	8,988,271,000.00	921,609,318.80	921,609,318.80	10.3%	8,066,661,681.20
0501	Effective governance of the education system	6,649,321,000.00	830,047,917.33	830,047,917.33	12.5%	5,819,273,082.67
0503	Equity and inclusiveness in the provision of educational services	2,338,950,000.00	91,561,401.47	91,561,401.47	3.9%	2,247,388,598.53
06	Housing and Urban Development	4,866,130,000.00	105,975,822.65	105,975,822.65	2.2%	4,760,154,177.35
0610	Housing and Urban Development - General	4,866,130,000.00	105,975,822.65	105,975,822.65	2.2%	4,760,154,177.35
07	Gender	1,465,891,000.00	6,010,862.93	6,010,862.93	0.4%	1,459,880,137.07
0710	Gender - General	1,465,891,000.00	6,010,862.93	6,010,862.93	0.4%	1,459,880,137.07
08	Youth	614,700,000.00	25,431,001.01	25,431,001.01	4.1%	589,268,998.99
0810	Youth - General	614,700,000.00	25,431,001.01	25,431,001.01	4.1%	589,268,998.99
09	Environmental Improvement	1,312,248,000.00	27,358,078.99	27,358,078.99	2.1%	1,284,889,921.01
0910	Environmental Improvement - General	1,312,248,000.00	27,358,078.99	27,358,078.99	2.1%	1,284,889,921.01
10	Water Resources and Rural Development	3,344,037,000.00	549,821,862.66	549,821,862.66	16.4%	2,794,215,137.34
1010	Water Resources and Rural Deve - General	3,344,037,000.00	549,821,862.66	549,821,862.66	16.4%	2,794,215,137.34
11	Information Communication and Technology	163,000,000.00	1,489,490.79	1,489,490.79	0.9%	161,510,509.21
1110	Information Communication and Technology - General	163,000,000.00	1,489,490.79	1,489,490.79	0.9%	161,510,509.21
12	Growing the Private Sector	1,327,672,000.00	54,018,786.18	54,018,786.18	4.1%	1,273,653,213.82
1210	Growing the Private Sector - General	1,327,672,000.00	54,018,786.18	54,018,786.18	4.1%	1,273,653,213.82
13	Reform of Government and Governance	91,625,171,000.00	7,881,091,111.20	7,881,091,111.20	8.6%	83,744,079,888.80
1310	Reform of Government and Governance - General	91,625,171,000.00	7,881,091,111.20	7,881,091,111.20	8.6%	83,744,079,888.80
15	Rail	4,060,034,000.00	252,804,857.28	252,804,857.28	6.2%	3,807,229,142.72
1510	Rail - General	4,060,034,000.00	252,804,857.28	252,804,857.28	6.2%	3,807,229,142.72

Table 18: Capital Expenditure by Programme Classification

Borno State Government Budget Performance Report 2025 Q1 - Capital Expenditure by Programme Classification

Code	Programme (Sector and Objective)	2025 Original Budget	2025 Q1 Performance	2025 Performance Year to Date (Q1)	% Performance Year to Date against 2025 Original Budget	Balance (against Original Budget)
	Total Capital Expenditure	373,679,246,000.00	<i>52,874,924,916.30</i>	52,874,924,916.30	<u>14.1%</u>	320,804,321,083.70
01	Agriculture	26,739,000,000.00	4,253,952,163.97	4,253,952,163.97	15.9%	22,485,047,836.03
0101	Effective governance of the Agriculture Sector	17,500,000,000.00	4,168,711,513.97	4,168,711,513.97	23.8%	13,331,288,486.03
0103	Enhancement of food production and productivity	1,213,000,000.00	-	-	0.0%	1,213,000,000.00
0105	Enhancement of fisheries resources development (aquaculture, marine, inland, artisanal)	7,903,000,000.00	85,240,650.00	85,240,650.00	1.1%	7,817,759,350.00
0107	Promotion of enabling environment for increased agricultural development	123,000,000.00	-	-	0.0%	123,000,000.00
02	Societal Re-orientation	13,507,915,000.00	911,797,504.00	911,797,504.00	6.8%	12,596,117,496.00
0210	Societal Re-orientation - General	13,507,915,000.00	911,797,504.00	911,797,504.00	6.8%	12,596,117,496.00
03	Poverty Alleviation	13,870,000,000.00	1,605,572,700.00	1,605,572,700.00	11.6%	12,264,427,300.00
0310	Poverty Alleviation - General	13,870,000,000.00	1,605,572,700.00	1,605,572,700.00	11.6%	12,264,427,300.00
04	Health	67,193,559,000.00	5,957,300,814.66	5,957,300,814.66	8.9%	61,236,258,185.34
0401	Effective governance of the health system	18,443,318,000.00	143,250,000.00	143,250,000.00	0.8%	18,300,068,000.00
0403	Enhancement of the delivery of Essential Package of Health Services (EPHS) to all citizens	46,738,493,000.00	5,579,787,688.78	5,579,787,688.78	11.9%	41,158,705,311.22
0404	Provision of the right number and right skill mix of competent, motivated, and productive Human Re	715,500,000.00	13,806,600.00	13,806,600.00	1.9%	701,693,400.00
0409	Provision of universal health coverage and financial risk protection for citizens	1,296,248,000.00	220,456,525.88	220,456,525.88	17.0%	1,075,791,474.12
05	Education	55,250,825,000.00	3,234,745,172.14	3,234,745,172.14	5.9%	52,016,079,827.86
0501	Effective governance of the education system	40,579,215,000.00	2,189,727,021.74	2,189,727,021.74	5.4%	38,389,487,978.26
0503	Equity and inclusiveness in the provision of educational services	14,671,610,000.00	1,045,018,150.40	1,045,018,150.40	7.1%	13,626,591,849.60
06	Housing and Urban Development	61,409,666,000.00	25,940,948,742.85	25,940,948,742.85	42.2%	35,468,717,257.15
0610	Housing and Urban Development - General	61,409,666,000.00	25,940,948,742.85	25,940,948,742.85	42.2%	35,468,717,257.15
07	Gender	8,134,900,000.00	499,478,350.00	499,478,350.00	6.1%	7,635,421,650.00
0710	Gender - General	8,134,900,000.00	499,478,350.00	499,478,350.00	6.1%	7,635,421,650.00
08	Youth	80,000,000.00	-	-	0.0%	80,000,000.00
0810	Youth - General	80,000,000.00	-	-	0.0%	80,000,000.00
09	Environmental Improvement	19,827,731,000.00	127,916,657.30	127,916,657.30	0.6%	19,699,814,342.70
0910	Environmental Improvement - General	19,827,731,000.00	127,916,657.30	127,916,657.30	0.6%	19,699,814,342.70
10	Water Resources and Rural Development	9,730,000,000.00	388,133,328.52	388,133,328.52	4.0%	9,341,866,671.48
1010	Water Resources and Rural Deve - General	9,730,000,000.00	388,133,328.52	388,133,328.52	4.0%	9,341,866,671.48
11	Information Communication and Technology	4,400,000,000.00	-	-	0.0%	4,400,000,000.00
1110	Information Communication and Technology - General	4,400,000,000.00	-	-	0.0%	4,400,000,000.00
12	Growing the Private Sector	16,444,100,000.00	900,030,361.25	900,030,361.25	5.5%	15,544,069,638.75
1210	Growing the Private Sector - General	16,444,100,000.00	900,030,361.25	900,030,361.25	5.5%	15,544,069,638.75
13	Reform of Government and Governance	67,275,021,000.00	6,081,466,486.54	6,081,466,486.54	9.0%	61,193,554,513.46
1310	Reform of Government and Governance - General	67,275,021,000.00	6,081,466,486.54	6,081,466,486.54	9.0%	61,193,554,513.46
15	Rail	9,816,529,000.00	2,973,582,635.07	2,973,582,635.07	30.3%	6,842,946,364.93
1510	Rail - General	9,816,529,000.00	2,973,582,635.07	2,973,582,635,07	30.3%	6,842,946,364.93

Table 19: Other Expenditure by Programme Classification

Borno State Government Budget Performance Report 2025 Q1 - Other Expenditure by Programme Classification

Code	Programme (Sector and Objective)	2025 Original Budget	2025 Q1 Performance	2025 Performance Year to Date (Q1)	% Performance Year to Date against 2025 Original Budget	Balance (against Original Budget)
	Total Other Expenditure	23,415,630,000.00	2,950,037,584.39	2,950,037,584.39	<u>12.6%</u>	20,465,592,415.62
05	Education	10,250,000.00	-	-	0.0%	10,250,000.00
0501	Effective governance of the education system	10,000,000.00	-	-	0.0%	10,000,000.00
0503	Equity and inclusiveness in the provision of educational services	250,000.00	-	-	0.0%	250,000.00
10	Water Resources and Rural Development	83,380,000.00	-	-	0.0%	83,380,000.00
1010	Water Resources and Rural Deve - General	83,380,000.00	-	-	0.0%	83,380,000.00
12	Growing the Private Sector	15,500,000.00	-	-	0.0%	15,500,000.00
1210	Growing the Private Sector - General	15,500,000.00	-	-	0.0%	15,500,000.00
13	Reform of Government and Governance	23,305,000,000.00	2,949,967,584.39	2,949,967,584.39	12.7%	20,355,032,415.62
1310	Reform of Government and Governance - General	23,305,000,000.00	2,949,967,584.39	2,949,967,584.39	12.7%	20,355,032,415.62
15	Rail	1,500,000.00	70,000.00	70,000.00	4.7%	1,430,000.00
1510	Rail - General	1,500,000.00	70,000.00	70,000.00	4.7%	1,430,000.00

3 Capital Expenditure Details

Capital Expenditure Projects related to Primary Healthcare have a blue marker, whilst those related to Basic Education have a green marker.

Table 20: Capital Expenditure by Project

Borno State Government Budget Performance Report 2025 Q1 - Capital Expenditure by Project

Administrative Code and Description	Project Description	2025 Original Budget	2025 Q1 Performance	2025 Performance Year to Date (Q1)	% Performance Year to Date against 2025 Original Budget	Balance (against Original Budget)	HOPE-GOV Tagging
Total Capital Expenditure		373,679,246,000.00	52,874,924,916.30	52,874,924,916.30	14.1%	320,804,321,083.70	PHC BED
011100100100 - GOVERNMENT HOUSE	Purchase of 8No of Toyota Hilux For Security operations within the state.	400,000,000.00	-	-	0.0%	400,000,000.00	
11100100100 - GOVERNMENT HOUSE	Purchase of 60No. Sets Of Tables, 40 No of Visitors Chairs And 10 No. of Cushion Chairs in the Government He	400,000,000.00	74,357,000.00	74,357,000.00	18.6%	325,643,000.00	
11100100100 - GOVERNMENT HOUSE	Purchase of 30 No. Sets Of Desktop Computers For New Offices In The Government House	5,250,000.00	-	-	0.0%	5,250,000.00	
11100100100 - GOVERNMENT HOUSE	Purchase of 3 No. of Sharp MX360 computer printers and 2 No of Laserjet Printer in the Government House.	3,200,000.00	-	-	0.0%	3,200,000.00	
11100100100 - GOVERNMENT HOUSE	Purchase of 10 No of Hp Laser jet M477 Coloured Photocopier in the Government House.	5,000,000.00	-	-	0.0%	5,000,000.00	
011100100100 - GOVERNMENT HOUSE	Purchase of 5 No of Shreeding Machine Pieces For Offices in the Government House	1,050,000.00	-	-	0.0%	1,050,000.00	
011100100100 - GOVERNMENT HOUSE	Purchase of 18 No of Units Of 500Kva Generators in the Government House Clinic & others.	2,000,000,000.00	246,525,500.00	246,525,500.00	12.3%	1,753,474,500.00	
11100100100 - GOVERNMENT HOUSE	Purchase of 1500 No. Units of Fire Fighting Equipment to Govt House And Lodges	50,000,000.00	-	-	0.0%	50,000,000.00	
11100100100 - GOVERNMENT HOUSE	Purchase of 150 No of Communication Gadgets, Cctv Cameras, Bullet Proof Jackets And Security Kits To Oper	80,000,000.00	-	-	0.0%	80,000,000.00	
011100100100 - GOVERNMENT HOUSE	Construction of Additional 60 No of Office Blocks in Government House, Maiduguri.	900,000,000.00	564,537,606.72	564,537,606.72	62.7%	335,462,393.28	
011100100100 - GOVERNMENT HOUSE	Construction of 100No of Bedroom Apartment Within The Govt House	100,000,000.00	-	-	0.0%	100,000,000.00	
011100100100 - GOVERNMENT HOUSE	Construction of 20 No of Additional Solar Power/Installation Within Government house And Lodges	80,000,000.00	-	-	0.0%	80,000,000.00	
011100100100 - GOVERNMENT HOUSE	Construction of 60 No of additional Quarters For Governor'S Domestic Staff	500,000,000.00	-	-	0.0%	500,000,000.00	
011100100100 - GOVERNMENT HOUSE	Completion of 2 No of Government House Staff Clinic	50,000,000.00	-	-	0.0%	50,000,000.00	
011100100100 - GOVERNMENT HOUSE	Construction of 2 No of Lodges within The Government House	30,500,000.00	-	-	0.0%	30,500,000.00	
011100100100 - GOVERNMENT HOUSE	Rehabilitation of 20 No of Existing Office Buildings within the Government House	200,000,000.00	-	-	0.0%	200,000,000.00	
011100100100 - GOVERNMENT HOUSE	Planting of 70 No of Trees at the Premises Of Government House	5,000,000.00	-	-	0.0%	5,000,000.00	
011100100100 - GOVERNMENT HOUSE	Celebrations of Eid Maulud, Eid El-fir and Children Day And New Year Celebrations in the Government House	500,000,000.00	-	-	0.0%	500,000,000.00	
011100100100 - GOVERNMENT HOUSE	Purchase Of Khitchen Equipment within the Government House	50,000,000.00	-	-	0.0%	50,000,000.00	
011100100100 - GOVERNMENT HOUSE	Establishment Of a small Ai Center within the Government House the for Poultry Development General, Sheep	40,000,000,00	-	-	0.0%	40,000,000.00	
011100100200 - DEPUTY GOVERNOR'S OFFICE	Purchase Of 150Nos. of Executive tables and 50Nos. of Executive chairs for Deputy Governor's Office.	100,000,000.00	-	-	0.0%	100,000,000.00	
011100100200 - DEPUTY GOVERNOR'S OFFICE	Purchase Of 15Nos, of Hp Desktops And 10Nos, of Hp Laptops Computers for Deputy Governor's Office.	5,000,000.00	-	-	0.0%	5,000,000.00	
011100100200 - DEPUTY GOVERNOR'S OFFICE	Purchase Of 10Nos. of Hp Laser Jet Computer Printers for Deputy Governor's Office.	3,000,000.00	-	-	0.0%	3,000,000.00	
011100100200 - DEPUTY GOVERNOR'S OFFICE	Purchase Of 1Nos. of Sharp Photocopying Machines for Deputy Governor's Office.	1,000,000.00	-	-	0.0%	1,000,000.00	
011100100200 - DEPUTY GOVERNOR'S OFFICE	Purchase Of 5Nos. of closed-circuit televisin for Deputy Governor's Office.	2,000,000.00	-	-	0.0%	2,000,000.00	
011100800100 - BORNO STATE EMERGENCY MAI	IAGEM Purchase Of 5Nos of Office Furniture And Fittings Within Borno state Emergency Management Agency mmc	670,000.00	-	-	0.0%	670,000.00	
	IAGEM Support to all vulnerable people /palliatives across the state	7,000,000,000,00	45,460,232,75	45,460,232,75	0.6%	6,954,539,767.25	
	IAGEM Procurement of Food stuff materials with others materials with in mmc & jere Igas.	499,330,000.00	-	-	0.0%	499,330,000.00	
	IC PR Purchase Of 1No. Of Toyota Hilux for Bureau of Public Procurement	70,000,000.00	-	-	0.0%	70,000,000.00	
	IC PRPurchase Of 2No. Of Hp photocopy machine for Bureau of Public Procurement	3,000,000,00	-	-	0.0%	3,000,000.00	
011101000100 - BORNO STATE BUREAU OF PUB	IC PR Software Acquisition For Expansion Of E-Procurement To All Ministry in Maiduguri	15,000,000,00	-	-	0.0%	15,000,000.00	
	IC PRPurchase Of 5 Hp Desktop Computers And 3 Hp Laptops for Bureau of Public Procurement.	3,000,000,00	-	-	0.0%	3,000,000.00	
011200300100 - BORNO STATE HOUSE ASSEMBL		500,000,000.00	-	-	0.0%	500,000,000.00	
011200300100 - BORNO STATE HOUSE ASSEMBL		200,000,000.00	-	-	0.0%	200,000,000.00	
011200300100 - BORNO STATE HOUSE ASSEMBL			-	-	0.0%	50,000,000.00	
011200300100 - BORNO STATE HOUSE ASSEMBL		15,000,000,00	-	-	0.0%	15,000,000.00	
011200300100 - BORNO STATE HOUSE ASSEMBL		30,000,000.00	-	-	0.0%	30,000,000.00	
011200300100 - BORNO STATE HOUSE ASSEMBL		5,000,000.00	-	-	0.0%	5,000,000.00	
011200300100 - BORNO STATE HOUSE ASSEMBL		5,000,000.00	-	-	0.0%	5,000,000.00	
011200300100 - BORNO STATE HOUSE ASSEMBL		1,500,000,000.00	-	-	0.0%	1,500,000,000.00	
011200300100 - BORNO STATE HOUSE ASSEMBL		100,000,000.00		-	0.0%	100,000,000.00	<u> </u>
011200300100 - BORNO STATE HOUSE ASSEMBL		5,000,000.00		-	0.0%	5,000,000.00	<u> </u>
011200300100 - BORNO STATE HOUSE ASSEMBL				-	0.0%	20,000,000.00	<u> </u>
011200300100 - BORNO STATE HOUSE ASSEMBL		200,000,000.00	-	-	0.0%	200,000,000.00	<u> </u>
011200300100 - BORNO STATE HOUSE ASSEMBL		500,000,000.00	-	-	0.0%	500,000,000.00	<u> </u>
011200300100 - BORNO STATE HOUSE ASSEMBL		500,000,000.00	-	-	0.0%	500,000,000.00	
011200300100 - BORNO STATE HOUSE ASSEMBL		500,000,000.00		-	0.0%	500,000,000.00	
	BLY Purchase Of Five (5) Puegeot 406, 2015 Model For The Commission Chairman, Three Commissioners And The	90,000,000.00	-	-	0.0%	90,000,000.00	
	IBLY Purchase of Elepak 5Kva Petrol Engine Power Gen. Set in maiduguri	2,500,000.00	-	-	0.0%	2,500,000.00	<u> </u>
	IBLY Purchase of 2Hp Desktops Computers And 1 Hp Laptop Computers For The Three Commissioners And The Se		-	-	0.0%	1,185,000.00	<u>├──</u>
	IBLY PUTCHASE OF 2Hp Desktops Computers and 1 Hp Laptop Computers For The Three Commissioners and The se IBLY (Purchase Of Three (3) Laser Jet Hp Printers for the Commission	1,185,000.00	-	-	0.0%	550,000.00	<u>+ − </u>
				-	0.0%		├── ├ ──
	D INT Procurement of 2Nos of Golf for internal security D INT Purchase Of 5Nos. of Toyota Vans For Govt Printing Press & Fire Service in the Ministry of information and intr	1,000,000,000.00	-	-	0.0%	1,000,000,000.00 100.000.000	\vdash
							+
	D INT Procurement of 10 No of Executive Tables and 5 No of Chairs for internal security	30,000,000.00	-	-	0.0%	30,000,000.00	<u>├──</u>
	D INT Procurement of 10Nos of desktop for internal security	1,000,000.00	-	-	0.0%	1,000,000.00	───
	D INT Purchase Of 3Nos. of Hp MX260 Printers n the Ministry of information and internal security.	1,000,000.00	-	-	0.0%	1,000,000.00	<u>↓ </u>
	D INT Procurement of 5Nos of Sharp photocopy machine for internal security	1,000,000.00	-	-	0.0%	1,000,000.00	1 1

Administrative Code and Description	Project Description	2025 Original Budget	2025 Q1 Performance	2025 Performance Year to Date (Q1)	% Performance Year to Date against 2025 Original Budget	Balance (against Original Budget)	HOPE-GOV Tagging
012300100100 - MINISTRY OF INFORMATION AND IN	T Procurement of 1Nos of Hp scanners for internal security	500,000.00	-	-	0.0%	500,000.00	
	T Purchase Of 10Nos of Fire extingusher for fire service in the Ministry of information and internal security.	50,000,000.00	-	-	0.0%	50,000,000.00	
012300100100 - MINISTRY OF INFORMATION AND IN	T Purchase Of Kord 64, Gto and Hot Large Binding in the Ministry of information and internal security.	150,000,000.00	-	-	0.0%	150,000,000.00	
012300100100 - MINISTRY OF INFORMATION AND IN	T Purchase Of 1000 Mini Radios For Listener Group In Rural Areas in the Ministry of information and internal sec	20,000,000.00	-	-	0.0%	20,000,000.00	
012300100100 - MINISTRY OF INFORMATION AND IN	T Construction Of 6 No. of New Fire Station Within Mmc And Jere LGAs.	500,000,000.00	1,500,000.00	1,500,000.00	0.3%	498,500,000.00	
012300100100 - MINISTRY OF INFORMATION AND IN	T Construction of basic physical and organizational structures for fire service in the Ministry of information and i	1,348,940,000.00	-	-	0.0%	1,348,940,000.00	
012300100100 - MINISTRY OF INFORMATION AND IN	T Construction Of Radios In Rural Areas in the Ministry of information and internal security.	560,000.00	-	-	0.0%	560,000.00	
012300100100 - MINISTRY OF INFORMATION AND IN	T Rehabilitation of 8 No of Fire Fighting Stations in MMC and Jere LGAs.	150,000,000.00	-	-	0.0%	150,000,000.00	
012300100100 - MINISTRY OF INFORMATION AND IN		20,000,000.00	200,143.50	200,143.50	1.0%	19,799,856.50	
	T Provision of 100 No of cctv software across the state for security purposes.	2,000,000.00	-	-	0.0%	2,000,000.00	
	T Support During Eid-Fitr and Christmas Celebrations For Less Privileged Individuals Across The 27 L.G.As	200,000,000.00	48,545,829.00	48,545,829.00	24.3%	151,454,171.00	
	T Given welfare intervention and Support to vulnerable people across the state	135,000,000.00	-	-	0.0%	135,000,000.00	
	T Capacity building of staff of the internal security directorate across the state.	30,000,000.00	-	-	0.0%	30,000,000.00	
	T Awareness on fire stations to the citizenry across the state	300,000,000.00	-	-	0.0%	300,000,000.00	
	A Digitalization Package Of Brtv Sti E1, E2, E3, H3, H4, Hcd2 & Hcd5 @ Main Radio Television mmc.	4,000,000,000.00	-	-	0.0%	4,000,000,000.00	
012300400100 - BORNO RADIO TELEVISION CORPOR	A Purchase Of 5No. 36 Seater TOYOTA Bus for performing troupe @ Main Radio Television mmc.	300,000,000.00	-	-	0.0%	300,000,000.00	
012300400100 - BORNO RADIO TELEVISION CORPOR	A Purchase Of 15 Office Tables And 10 Chairs, Air condition, standing fans, safe & cabinets @ Main Radio Televi	100,000,000.00	-	-	0.0%	100,000,000.00	
12305700100 - BORNO STATE COUNCIL FOR ARTS	NPurchase of 1No HP 3 in 1 computer and UPS for council for arts & culture.	2,000,000.00	-	-	0.0%	2,000,000.00	
	NPurchase of 1No HP colour printer for council for arts & culture.	500,000.00	-	-	0.0%	500,000.00	
	NPurchase of 1No HP photocopy machine for council for arts & culture.	600,000.00	-	-	0.0%	600,000.00	
012305700100 - BORNO STATE COUNCIL FOR ARTS	NPurchase of costume and drum for council for arts & culture.	10,000,000.00	-	-	0.0%	10,000,000.00	
012305700100 - BORNO STATE COUNCIL FOR ARTS	NExpension and remolding of the state museum in mmc lga.	28,000,000.00	-	-	0.0%	28,000,000.00	
012305700100 - BORNO STATE COUNCIL FOR ARTS	NRehabilitation of office headquarter at council for arts and culture jere Iga.	28,000,000.00	-	-	0.0%	28,000,000.00	
012305700100 - BORNO STATE COUNCIL FOR ARTS	NResearch on Borno Cultural activities e.g. wedding ceremony, naming ceremony and installation ceremony ac	3,000,000.00	-	-	0.0%	3,000,000.00	
12305700100 - BORNO STATE COUNCIL FOR ARTS	NNational Festival Of Art And Culture (Nafest) And Canival, International Arts And Crafts Expo At Abuja And De	250,000,000.00	-	-	0.0%	250,000,000.00	
12500100100 - BORNO STATE HEAD OF SERVICE (H	OPurchase Of Twenty-five (25) Office Tables And (25) Twenty-five Chairs For The Office Of The Head Of Servic	30,000,000.00	-	-	0.0%	30,000,000.00	
12500100100 - BORNO STATE HEAD OF SERVICE (H	OPurchase Of Five (5) Hp Desktop Computers And Three (3) Hp Laptops For The Office Of The Head Of Service	20,000,000.00	-	-	0.0%	20,000,000.00	
12500100100 - BORNO STATE HEAD OF SERVICE (H	OPurchase Of Five (5) Hp Printers For The Office Of The Head Of Service	15,000,000.00	-	-	0.0%	15,000,000.00	
12500100100 - BORNO STATE HEAD OF SERVICE (H	OPurchase Of SIX (6) Fittnes Bike And SIX (6) Treadmill Exercising Machine For The Office Of The Head Of Server	10,000,000.00	-	-	0.0%	10,000,000.00	
012500100100 - BORNO STATE HEAD OF SERVICE (H	OPurchase of 300kva youger sound proof for the head of service office	10,000,000.00	-	-	0.0%	10,000,000.00	
12500100100 - BORNO STATE HEAD OF SERVICE (H	OResearch on all civil servant promotion yearly for their examination across the state.	25,000,000,00	-	-	0.0%	25,000,000.00	
14000100100 - BORNO STATE OFFICE OF THE STAT	E Purchase Of 1 Brand New Toyota Hilux Double Vehicles For The Office Of The State Auditor General	20,000,000.00	-	-	0.0%	20,000,000.00	
014000100100 - BORNO STATE OFFICE OF THE STAT	E Purchase Of 5 Office Tables And 15 Chairs, Air condition, standing fans, safe & cabinets For The Office Of The	5,000,000.00	-	-	0.0%	5,000,000.00	
14000100100 - BORNO STATE OFFICE OF THE STAT	E Purchase Of 4 Hp Desktops Computers, UPS and 10 Hp Laptop Computers For The Office Of The State Audito	5,100,000.00	-	-	0.0%	5,100,000.00	
014000100100 - BORNO STATE OFFICE OF THE STAT	E Purchase Of 5 Hp Laser Jet Printers For The Office of Auditor general	1,300,000.00	-	-	0.0%	1,300,000.00	
	E Purchase Of 3 Canon Digital Photocopying Machines For The Office Of State Auditor General	2,000,000.00	-	-	0.0%	2,000,000.00	
14000100100 - BORNO STATE OFFICE OF THE STAT	E Purchase Of 2 Shredding Machines For The Office Of The State Auditor General	1,600,000.00	-	-	0.0%	1,600,000.00	
014000100100 - BORNO STATE OFFICE OF THE STAT	E Construction of Modern Office Complex in the Musa Usman Secretariat	52,000,000.00	-	-	0.0%	52,000,000.00	
	L Purchase of One (1) Toyota Hilux For The Office Of Local Government Auditor Office	20,000,000.00	-	-	0.0%	20,000,000.00	
	L Purchase of Five (5) Office Tables And Ten (10) Chairs For The Office Of Local Govenrment Audit	35,000,000.00	-	-	0.0%	35,000,000.00	
	L Purchase of 5 Hp Deskstop Computers And 3 Hp Laptops For Local Government Auditors Office	7,000,000.00	-	-	0.0%	7,000,000.00	
14000200100 - BORNO STATE OFFICE OF THE LOCA	L Purchase of 1 Hp Printer For The Office Of The Office Local Government Auditor General	500,000.00	-	-	0.0%	500,000.00	
014000200100 - BORNO STATE OFFICE OF THE LOCA	L Purchase of 1 Sharp Photocopying Machine For The Office of Auditor Gen LG	500,000.00	-	-	0.0%	500,000.00	
	L Purchase of 1 Hp Scanner For The Office Auditor Gen LG	250,000.00	-	-	0.0%	250,000.00	
	L Construction of one Office Block of In State Capital	40,000,000.00	-	-	0.0%	40,000,000.00	
	L Construction of ICT Infrastructures For Internet Services in The Office Of The Local Government Auditor Gene	5,000,000.00	-	-	0.0%	5,000,000.00	
	L Acquisition of Auditing Software in The Office Of Local Government Audit Office	3,000,000.00	-	-	0.0%	3,000,000.00	
	MPurchase Of 5 Tables And 10 Chairs For Audit service commikssion office mmc	500,000.00	-	-	0.0%	500,000.00	
	MPurchase Of 4 Hp Desktop Computers For The state Audit Commission mmc	1,900,000.00	-	-	0.0%	1,900,000.00	
	M Purchase Of 4 Hp Computer Printers Colour Machines For The State Audit Commission	500,000.00	-	-	0.0%	500,000.00	
	Purchase Of 2 Sharp Colour Photocopying Machines For The State Audit Commission mmc	500,000.00	-	-	0.0%	500,000.00	
	Is Purchase Of Filling Cabinet For Secret, Open Registry & Fittings For Civil Service Commission	5,000,000.00	-	-	0.0%	5,000,000.00	
	Is Purchase Of Power Generating Set Youger Sound Proof 30Kva For Civil Service Commission	3,000,000.00	-	-	0.0%	3,000,000.00	
	Is Construction Of Drainages at Civil Service Commission.	2,000,000.00	-	-	0.0%	2,000,000.00	
	QPurchase Of 4 Volkswagen Golf For Borno State Independent Electoral Commission	80,000,000.00	-	-	0.0%	80,000,000.00	
	QPurchase Of 2 Trucks For Borno State Independent Electoral Commission	20,000,000.00	-	-	0.0%	20,000,000.00	
	QPurchase Of 2 Buses For Borno State Independent Electoral Commission	25,000,000.00	-	-	0.0%	25,000,000.00	
	OPurchase Of 15 Tables And 15 Chairs For Borno State Independent Electoral Commission	20,000,000.00	-	-	0.0%	20,000,000.00	
	QPurchase Of 10 Hp Desktop Computers And 3 Hp Laptops For Borno State Independent Electoral Commission	10,000,000.00	-	-	0.0%	10,000,000.00	
	QPurchase Of 5 Hp Laser Jet Computer Printers For Borno State Independent Electoral Commission	2,000,000.00	1,000,000.00	1,000,000.00	50.0%	1,000,000.00	<u>+ </u>

dministrative Code and Description	Project Description	2025 Original Budget	2025 Q1 Performance	2025 Performance Year to Date (Q1)	% Performance Year to Date against 2025 Original Budget	Balance (against Original Budget)	HOPE-GOV Tagging
	QPurchase Of 5 Sharp Photocopying Machines For Borno State Independent Electoral Commission	3,000,000.00	-	-	0.0%	3,000,000.00	
	OPurchase Of 2 3Kva Power Generating Set For Borno State Independent Electoral Commission	20,000,000.00	-	-	0.0%	20,000,000.00	
	OMonitoring, Evaluation & Observation Of Local Government Council Election Across The Country	10,000,000.00		-	0.0%	10,000,000.00	
	OProvision Of New Office building For Borno State Independent Electoral Commission	30,000,000.00		-	0.0%	30,000,000.00	
	QRepairs of generators For Borno State Independent Electoral Commission	20,000,000.00		-	0.0%	20,000,000.00	
	SPurchase Of 1 Volkwagen Golf Wagon For The Local Government Service Commission	5,000,000.00		-	0.0%	5,000,000.00	
	SPurchase Of Various Office Furnitures For Local Government Service Commission	3,500,000.00	1,944,000.00	1,944,000.00	55.5%	1,556,000.00	
	SPurchase Of 3 Desktop Computers For Local Government Service Commission	5,000,000.00	-	-	0.0%	5,000,000.00	
	SPurchase Of 1 Hp Printers For Local Government Service Commission	500,000.00	500,000.00	500,000.00	100.0%	-	
	SPurchase Of 1 Sharp Photocopying Machine For Local Government Service Commission	500,000.00	380,000.00	380,000.00	76.0%	120,000.00	
	SPurchase Of 1 Hp Scanners For Local Government Service Commission	500,000.00		-	0.0%	500,000.00	
	Spurchase Of 1 Elepag 3Kva Generator For Local Government Service Commission Sprovision Of Buildings (Staff Quarters/Guest House) for Local Government Service Commission	10,000,000.00 20,000,000.00		2,166,800.00	10.8%	17,833,200.00	<u>+</u>
	Service of Office Buildings (Stan Quarters/Guest House) for Local Government Service Commission	15,500,000.00		2,100,000.00	0.0%	15,500,000.00	<u>├──</u>
	Spurchase of Varoius Office Furniture And Fittings With The Local Government Pension Board (10 Executive tal	7,000,000.00	-	-	0.0%	7,000,000.00	<u>+</u>
	Spurchase Of 4 Hp Desktop Computers And 2 Hp Laptops For Staff In Local Government Pension Board	7,000,000.00			0.0%	7,000,000.00	
	SPurchase Of 3 Hp Laser Jet Computer Printers For Local Government Pension Board	2,000,000.00			0.0%	2,000,000.00	<u> </u>
	Spurchase Of 2 Sharp Photocopying Machines For the Local Government Pension Board	2,000,000.00		-	0.0%	2,000,000.00	<u> </u>
	SPurchase Of 2 Shredding Machines For The Local Government Pension Board	200,000.00		-	0.0%	200,000.00	
	SPurchase Of 3 Hp Scanners For Local Government Pension Board	1,550,000.00	-	-	0.0%	1,550,000.00	
	SPurchase Of 1 7.5Kvapower Generating Set Local Government Pension Board	5,000,000.00	-	-	0.0%	5,000,000.00	
	Scomputer Software Acquisition For Use Within the Local Government Pension Board	5,750,000.00		-	0.0%	5,750,000.00	
	MPurchase Of Ten (10) Station Wagon Vw Golf for Office of the Secretary to the State Government	100,000,000.00	-	-	0.0%	100,000,000.00	
6100100100 - SECRETARY TO THE STATE GOVERN	MContinuation Of Complete Furnishing Of Offices Within Musa Usman Secretariat And Liason Offices in Maidugu	1,000,000,000.00	1,200,000.00	1,200,000.00	0.1%	998,800,000.00	
	MPurchase Of Computers- Five (5) HP Pavillion core i7 Laptop And Three (3) Desktop pro one Computer Office	3,150,000.00		-	0.0%	3,150,000.00	
6100100100 - SECRETARY TO THE STATE GOVERN	MPurchase Of Three (3) 3-In-1 HP RS900 Colored Printer for Office of the Secretary to the State Government	2,940,000.00	-	-	0.0%	2,940,000.00	
16100100100 - SECRETARY TO THE STATE GOVERN	MPurchase Of Sharp mx506 Photocopying Machines Five (5) Stand Alone Photocopier for Office of the Secretary	4,410,000.00	-	-	0.0%	4,410,000.00	
16100100100 - SECRETARY TO THE STATE GOVERN	MCompletion Of Construction of Newly International Conference Center (ICC) at Maiduguri.	4,000,000,000.00		-	0.0%	4,000,000,000.00	
	MCompletion Of Rehabilitation / Repairs Office Building within Musa Usman Secretariat in Maiduguri.	410,000,000.00	19,765,112.50	19,765,112.50	4.8%	390,234,887.50	
	MContinuation Of Tree Planting-Landscaping Musa Usman Secretariat in Maiduguri	579,000.00	-	-	0.0%	579,000.00	
	Monitoring And Evaluation is been carried out to ascertain the level of staff performance in Maiduguri.	150,000,000.00		-	0.0%	150,000,000.00	
	MIndependence Day Celebration, Celebration of Malud, christmas in Maiduguri.	17,271,000.00		-	0.0%	17,271,000.00	
	MSupport and enhance the development of viable humanitarian services delivery to internally displaced people			-	0.0%	150,000,000.00	
	DIPurchase Of 4Nos. of Hp Laptops For Borno State Urban Planning & Development Board.	2,000,000.00		-	0.0%	2,000,000.00	
	DePurchase Of 1Nos. of Hp printer , one M477 colored laserjet Printers and one (1) M1132 laserjet printer For Bo			-	0.0%	500,000.00	
	DePurchase Of 1Nos. of Mikano 250KVA Power Generating Set For Borno State Urban Planning & Development E			-	0.0%	20,000,000.00	
	Deputchases Of 7Nos. of Tripod For Borno State Urban Planning & Development Board maiduguri.	9,000,000.00	-	-	0.0%	9,000,000.00	<u> </u>
	DePurchase Of 15Nos. of komatsu WA420-3 2006 For Borno State Urban Planning & Development Board maidug	40,000,000.00			0.0%	40,000,000.00	+ <u> </u>
	Di Construction / Interlocking Of Mala Ali Liberty Street (1Km) Behind Gamboru 1 Primary School in Jere LGAs.	50,000,000.00		-	0.0%	50,000,000.00	
	Deconstruction Of Conduit Drainages In Some Flood Prone Areas In Mmc & Jere & Construction Of Embankment	100,000,000.00 100,000,000.00		- 69.095.000.00	0.0% 69.1%	100,000,000.00	
	DeProvision Of Electro fusion welding services For Borno State Urban Planning & Development Board maiduguri. DeMonitoring to all naming street within mmc and jere.	70,000,000.00	69,095,000.00	69,095,000.00	0.0%	30,905,000.00	
	Sequisition of Land Within Maiduguri Metropolitan Council And Jere, Land Compensation	2,400,000,000.00	223,062,734.05	223,062,734.05	9.3%	2,176,937,265.95	+
	SAcquisition of Land Within Haldugun Hetropolitan Council And Sere, Land Compensation Purchase Of 15 Hp Laptops And 8 Mark Book Office Use for Agency for Geographic Information System maidu	20.000.000.00		223,002,734.05	0.0%	20.000.000.00	
	Spurchase Of 5 M600 Hp Printers For Office Use for Agency for Geographic Information System.	5,000,000.00		1.090.000.00	21.8%	3,910,000.00	
	SPurchase Of 1 Mx600D Photocopy Machines for Agency for Geographic Information System maiduguri.	500,000.00		-	0.0%	500,000.00	<u> </u>
	SPurchases Of (5) Surveying Tripods.5 Story Poles.150 Measuring Tape.1200 Surveyor'S Brush Axes.2500 Land			-	0.0%	30,000,000.00	
	Provision Of Infrastructure In Mmc And Jere LGAs.	500,000,000.00		61,960,000.00	12.4%	438,040,000.00	
	Sconstruction Of Boundary Pillars/ Right Of Ways In Mmc And Jere LGAs.	100,000,000.00		-	0.0%	100,000,000.00	
	SConstruction Of Markets in Bulumkutum area in MMC.	500,000,000.00		-	0.0%	500,000,000.00	
	SAcquisition Of Relevant Survying Software for Agency for Geographic Information System maiduguri.	30,000,000.00		-	0.0%	30,000,000.00	
	OPurchase Of 1Nos. of Toyota Corolla for Agency for sustainable development and humanitaraian agency maid			-	0.0%	14,000,000.00	
	OPurchase Of 15Nos. of Executive Tables And 10Nos. of Executive Chairs for Agency for sustainable developme			5,570,000.00	79.6%	1,430,000.00	
	OPurchase Of 10Nos. of Hp Desktops And 2Nos. of Hp Laptops Computers for Agency for sustainable developm		-	-	0.0%	3,000,000.00	
	OPurchase Of 2Nos. of Hp Laser Jet Computer Printers for Agency for sustainable development and humanitara		100,000.00	100,000.00	5.0%	1,900,000.00	
	OPurchase Of 2Nos. of Sharp Photocopying Machines for Agency for sustainable development and humanitaraia	2,000,000.00		-	0.0%	2,000,000.00	
6100700100 - BORNO STATE AGENCY FOR THE CO	OProvision Of Electricity for Agency for sustainable development and humanitaraian agency maiduguri	12,000,000.00	-	-	0.0%	12,000,000.00	
	O Research on upgrading the development plan and implementing the strategic initiatives across the state	5,000,000.00	-	-	0.0%	5,000,000.00	
	O Acquisition of Computer Software for upgrading the transformation.	2,000,000.00		-	0.0%	2,000,000.00	
CI00700100 DODNO CTATE ACENCY FOD THE CO	OMonitoring on execution and implementation on project across the state.	140.000.000.00	-		0.0%	140.000.000.00	

•

Administrative Code and Description Project Description	2025 Original Budget	2025 Q1 Performance	2025 Performance Year to Date (Q1)	% Performance Year to Date against 2025 Original Budget	Balance (against Original Budget)	HOPE-GOV Tagging
116100700100 - BORNO STATE AGENCY FOR THE COOCelebrations of Eid fitr, Eid kabir, Christmas and Easter in the Agency for Sustainable Development maidugur	1,000,000.00	15,788,250.00	15,788,250.00	1578.8%	- 14,788,250.00	
116100700100 - BORNO STATE AGENCY FOR THE COO Training of 20Nos. of accounting staff for upgrading the transformation sysytem	5,000,000.00	-	-	0.0%	5,000,000.00	
116100700100 - BORNO STATE AGENCY FOR THE COO Awareness on the achievement of the developement plan and implementing the initiatives across the state.	200,000,000.00	-	-	0.0%	200,000,000.00	
116100800100 - BORNO STATE DEPARTMENT OF MON Executive Swivel Chairs, Executive Tables, One (1) Conference Table With 50 Chairs for Monitoring and Speci	50,000,000.00	-	-	0.0%	50,000,000.00	
16100800100 - BORNO STATE DEPARTMENT OF MON Purchase Of HP Computer Printers-Four (4) M1132, HP Laptop 8Gb Ram Computers & Five(5) HP 4Gb Ram D		-	-	0.0%	6,000,000.00	
16100800100 - BORNO STATE DEPARTMENT OF MON Purchase Of Two (2) Nos Sharp Digital Copier Photocopying Machines for Monitoring and Special duties maid		-	-	0.0%	3,000,000.00	
116100800100 - BORNO STATE DEPARTMENT OF MON Construction Of Ict Infrastructures-Servers And Software Lan Connections And Access Points for Monitoring ar	15,000,000.00		-	0.0%	15,000,000.00	
116100800100 - BORNO STATE DEPARTMENT OF MON Monitoring And Evaluation-General Hospital Benishiekh LGA.	120,000,000.00	24,568,501.25	24,568,501.25	20.5%	95,431,498.75	
116100800100 - BORNO STATE DEPARTMENT OF MON Construction of Modern Office Complex in the Musa Usman Secretariat	250,000,000.00	-	-	0.0%	250,000,000.00	
116100800100 - BORNO STATE DEPARTMENT OF MON Rehabilitation of office headquarter for Monitoring and Special duties maiduguri	20,000,000.00	-	-	0.0%	20,000,000.00	
16100900100 - BORNO STATE DEPARTMENT OF SPECExecutive Swivel Chairs, Executive Tables, One (1) Conference Table With 50 Chairs for Monitoring and Spec	120,000,000.00	-	-	0.0%	120,000,000.00	
16100900100 - BORNO STATE DEPARTMENT OF SPECPurchase Of Computer Printers-Four (4) HP Laptop 8Gb Ram Computers & Five(5) HP 4Gb Ram Desktop Com		-	-	0.0%	3,440,000.00	\vdash
16100900100 - BORNO STATE DEPARTMENT OF SPECPurchase Of Two (2) Nos Sharp Digital Copier Photocopying Machines for Monitoring and Special duties mmc	1,130,000.00	-	-	0.0%	1,130,000.00	
16109901100 - BORNO STATE DEPARTMENT OF SPECConstruction Of Zonal/Office For Nafdac At N0.2 Biu Road, Maiduguri.	700,000,000.00	299,496,452.75	299,496,452.75	42.8%	400,503,547.25	└──
16100900100 - BORNO STATE DEPARTMENT OF SPEGBuildings Of Staff Quaters For Primary Health Care Staff in jere LGA.	250,000,000.00	-	-	0.0%	250,000,000.00	└──
16100900100 - BORNO STATE DEPARTMENT OF SPECConstruction Of Additional Wards General Hospital Benishiekh LGA.	250,000,000.00	-	-	0.0%	250,000,000.00	\vdash
16100900100 - BORNO STATE DEPARTMENT OF SPECConstruction Of Infrastructures for Monitoring and Special duties mmc	2,289,316,000.00	456,316,290.80	456,316,290.80	19.9%	1,832,999,709.20	
16100900100 - BORNO STATE DEPARTMENT OF SPECConstruction OF Ict Infrastructures-Servers And Software Lan Connections And Access Points for Monitoring and		-	-	0.0%	50,400,000.00	<u> </u>
16100900100 - BORNO STATE DEPARTMENT OF SPECUpgrading of Boreholes and Rehabilitation of 10 deep aquifer Boreholes across the state.	50,000,000.00	-	-	0.0%	50,000,000.00	
16100900100 - BORNO STATE DEPARTMENT OF SPEGRepairs of health centers across the state.	168,000,000.00	-	-	0.0%	168,000,000.00	└──
16100900100 - BORNO STATE DEPARTMENT OF SPEGRehabilited public schools across the state.	55,000,000.00		-	0.0%	55,000,000.00	└──┤──
16100900100 - BORNO STATE DEPARTMENT OF SPECIRehabilited office Building within mmc Igas.	22,000,000.00	-	-	0.0%	22,000,000.00	──
16100900100 - BORNO STATE DEPARTMENT OF SPECTRehabilited infrastructure across the state.	912,000,000.00	-	-	0.0%	912,000,000.00	──
16100900100 - BORNO STATE DEPARTMENT OF SPEC Monitoring And Evaluation-General Hospital Benishiekh LGA.	100,000,000.00	-	-	0.0%	100,000,000.00	⊢−−
1610100010 - BORNO STATE GUIDANCE AND COUNt Purchase Of 3 Golf Car For Borno State Guidance and Counselling Board mmc.	25,000,000.00	-	-	0.0%	25,000,000.00	├──├ ──
16101000100 - BORNO STATE GUIDANCE AND COUNT procurement Of 15Nos. Of Executive Swivel Chairs, Executive Tables, Five (5) Conference Table With 5 Chair		-	-	0.0%	15,000,000.00	──┼──
1610100010 - BORNO STATE GUIDANCE AND COUNPurchase Of 5- HP Laptops Computers & 10- HP Desktops computers For Borno State Guidance and Counselli		-	-	0.0%	5,000,000.00	├──
16101000100 - BORNO STATE GUIDANCE AND COUNPurchase Of Shos. Of HP m1132 Computer Printers For Borno State Guidance and Counselling Board maidugu		-		0.0%	2,000,000.00	+
1610100010 - BORNO STATE GUIDANCE AND COUNPurchase Of 3Nos. Of Sharp Photocopying Machines For Borno State Guidance and Counselling Board maidug		-	-	0.0%	3,000,000.00 20,000,000.00	+
16101000100 - BORNO STATE GUIDANCE AND COUN\$Purchase Of 5 unit of 250 Kva Mikano Power Generating Set For Borno State Guidance and Counselling Board 16103300100 - BORNO STATE AGENCY FOR THE CON Monitoring And Evaluation Is bene Carried Out To Check The various Level Of human immunodeficiency virus				0.0%	2,000,000.00	
15103500100 - DORNO STATE AGENCT FOR THE COMPONITION AND EVALUATION IN DEMICATING ON THE VARIOUS LEVEL OF MININA INMUNIOUS INCLUSION OF A CONTRACT AND A CONTRACT	3,000,000.00			0.0%	3,000,000.00	
16103500100 - BORNO STATE PENSIONS DEPART INERPITCIASE OF THE [10] IN COMPLETS INFORMATION State Pensions Department maiduquri.	1,500,000.00	-	-	0.0%	1,500,000.00	<u>⊢ </u>
16103500100 - BORNO STATE PENSIONS DEPART INERPICIDASE OF TIME (3) COMPLETES MILLER TO BOTHO State PENSIONS DEpartment maiduguri.	1,000,000.00	-		0.0%	1,000,000.00	<u>├──</u> ┼──
to 103500100 - BORNO STATE PENSIONS DEPART INER/INCLASE OF ONE (1) PHOLOGY Machine for borno State Pensions Department matouguri. 16103500100 - BORNO STATE PENSIONS DEPART INER/INCLASE OF 1No of Volkswagen Golf Motor for Borno State Pensions Department matiduquri.	12,000,000.00			0.0%	12,000,000.00	├──├ ──
16103500100 - BORNO STATE PENSIONS DEPARTMENTUCIDASE OF INVO OF VOIKSWAGEN GOI MOOT NO BOTHO State PENSIONS DEPARTMENT INITIONAL OF 2000 A CONSTRUCTION OF	1,500,000.00			0.0%	1,500,000.00	├──├ ──
1010350000 - BORNO STATE PENSIONS DEPARTMENTING SO I ANOS. OF LECULAR Tables And LANS. OF LECULAR Challes Challes and the relations begal unent in 16103500100 - BORNO STATE PENSIONS DEPARTMENTING and the solution of the s	1,000,000.00			0.0%	1,000,000.00	├──├ ──
10103300100 - BORNO STATE PLICARINS WELFARE BCPurchase Of 1 No OF Toyota Corolla 2016 for Executive Scenetary and 1No of Toyota Seinna 2011 Model for	27,000,000.00			0.0%	27,000,000.00	├──┼ ──
10103700100 - BORNO STATE PILGRAMS WIELFARE BEPurchase Of 18 seater Toyota Hiace Bus 2022 model for the shutting of officials and Pilgrams insaudi arabia	90,000,000.00			0.0%	90,000,000.00	├──┼ ──
10103700100 - BORNO STATE PILGRAMS WIELFARE BEPurchase O to seater royota made bus 2022 moder for the sindurang of ormans and rightins insadurated and 16103700100 - BORNO STATE PILGRAMS WIELFARE BEPurchase O five(5) http://doi.org/10.00000000000000000000000000000000000				0.0%	9,155,000.00	<u> </u>
10103700100 BORNO STATE PILCRAIMS WELFARE BOPurchase of 3Hp color Laserjet Pro, FP 283dW & White Laser Jet Printer & Four (4) HpBlack & white Laser Jet Printer & Four (4) HpBlack & white Laser Jet Printer & Four (4) HpBlack & White Laser Jet Prin		-		0.0%	3,000,000.00	
16103700100 - BORNO STATE PILCRIMS WELFARE BCPurchase Of Three (3) Sharp Color Photocopying Machines for Pilgrims welfare Board	2,880,000.00		-	0.0%	2,880,000.00	
15103700100 - BORNO STATE PILGRIMS WELFARE BQPurchase of 2Nos. of Executive Tables And 2Nos. of Executive Chairs for Pilgrims weifare Board	2,965,000.00		-	0.0%	2,965,000.00	
10103700100 - BORNO STATE PILGRAMS WIELFARE BQInstallation and upgrade Of 36 solar panel, 18 tabular battery and 2 is twa inverter device for Pilgrims welfare				0.0%	65.000.000.00	
10103700100 - BORNO STATE PILCRIMS WELFARE BUDFilling of solar borehole and provision of underground and overhead water reservoir for Pilgrims welfare B0103700100 - BORNO STATE PILCRIMS WELFARE BUDFilling of solar borehole and provision of underground and overhead water reservoir for Pilgrims welfare B02				0.0%	5,000,000.00	
16103700100 - BORNO STATE PILGRIMS WELFARE BCRehabilitation Of Existing Intending Pilgrims Internment Areas And Other Camp Facilities in Maidquiri	5,000,000.00	-	-	0.0%	5,000,000.00	
1510370010 - BORNO STATE PILGRINS WELFARE BCRehabilitation / Repairs Of Main Office Buildings Pilgrims Welfare Board	20,000,000.00	7.050.000.00	7,050,000.00	35.3%	12,950,000.00	
15/13/2010 - BORNO STATE PILGRIMS WELFARE BC/Purchase of drugs and other equipment for pilgrims in ligeria and Saudi Arabia.	20,000,000.00	-	-	0.0%	20,000,000.00	
1010/00100 - BORNO STATE SECURITY TRUST FUNUPLATE of 1 Toyota Haice for Security Trust Fund.	60,000,000.00	-	-	0.0%	60,000,000.00	
16110100100 - BORNO STATE SECURITY TRUST FUNDPurchase Of 5Nos. of Ha 8Gb Ram Laptops & 3Nos. of 4Gb Ram Desktop 17 Inch Screen for Security Trust Fu		-	-	0.0%	5,000,000.00	
6110100100 - BORNO STATE SECURITY TRUST FUNIPurchase Of SNos. of Black White Laser Jet Printer & SNos. of Hp Color Laserjet Printer for Security Trust Fun		-	-	0.0%	5,000,000.00	
6110100100 - BORNO STATE SECURITY TRUST FUNIPurchase Of 2Nos. of Sharp Color Photocopying Machines for Security Trust Fund.	2,000,000.00	-		0.0%	2,000,000.00	
1011010100 - BORNO STATE SECURITY TRUST FUNPICIASE Of Power generator 110kva maikano and installation of solar to the office of the Security Trust Fun		-	-	0.0%	23,000,000.00	
to 1001000 BORNO STATE SECURITY TRUST FUNIPurchase Of FOMEL generation flows manking and instantation of solar to an office of the Security Kits to O		672.000.000.00	672,000,000.00	37.8%	1,108,000,000.00	
6110100100 - BORNO STATE SECURITY TRUST FUNIConstruction Of Ltc Centre At The New Site for Security Trust Fund, maidquri	5,000,000.00	-	-	0.0%	5,000,000.00	
6110100100 - BORNO STATE SECURITY TRUST FUNDer Junger and the center of the true for ables And Jonos, of Executive Chairs for Security Trust Fund.	20,000,000.00	-	-	0.0%	20,000,000.00	
620100100 - MINISTRY DECORT HOST FOR THE BEST OF STORE OF STORE CONTROL OF STORE STO			-	0.0%	5,000,000.00	
6200100100 - MINISTRY OF INTER-GOVERNMENTAL Rehabilitation of Boundaries across the state in the Ministry of Inter-Governmental Affairs.	5,000,000.00	-	-	0.0%	5,000,000.00	
6200100100 - MINISTRY OF INTER-GOVERNMENTAL Research And Development is carried out to improve quality control and to provide effective service delivery	i 5,000,000.00		-	0.0%	5,000,000.00	
16200100100 - MINISTRY OF INTER-GOVERNMENTAL Monitoring And Eveloptication is been carried out to ascertain the level of staff performance in Ministry of Inter-			-	0.0%	4,000,000.00	H

Image: Decision of the plane intermed and plane								• •
B010000	Administrative Code and Description	Project Description	2025 Original Budget	2025 Q1 Performance		Date against 2025		
B010000	016200100100 - MINISTRY OF INTER-GOVERNMENTAL	Social Re-Orientation & Advocacy Support from UN, Sdgs, Ecological, Nepad & Counterpart Fund for the Minis	800,000,000,00	-	-	0.0%	800,000,000.00	
	016213200101 - BORNO STATE COMMUNITY & SOCIA	Purchase Of 5Nos. of Toyota Hilux for Borno Community and Social Development		-	-			
Bill 10000 Bill 10000			10,000,000.00	-	-	0.0%	10,000,000.00	
Bibliotics 10000	016213200101 - BORNO STATE COMMUNITY & SOCIA	Purchase Of 10Nos. of Hp Desktops And 5Nos. of Hp Laptops Computers for Borno Community and Social Dev	10,000,000.00	-	-	0.0%	10,000,000.00	
D002100001	016213200101 - BORNO STATE COMMUNITY & SOCIA	Purchase Of 3Nos. of Hp Laser Jet Computer Printers for Borno Community and Social Development		-	-			
	016213200101 - BORNO STATE COMMUNITY & SOCIA	Purchase Of 3Nos. of Sharp Photocopying Machines for Borno Community and Social Development						
Dist Dist <thdist< th=""> Dist Dist <thd< td=""><td></td><td></td><td></td><td></td><td></td><td></td><td></td><td></td></thd<></thdist<>								
Bit Ling Control Contro Control Control								⊢
Bit Lington Bit Lington								⊢
BitLack 2000, 2010. COMMAN 14 60.04 Proteins of properties of properis of proproproproperties of properties of propering of propertie								
Bit Location								
Bit Ling 2000 State Company State Co								
000000000000000000000000000000000000								
00000000 HIGENTY TO ADDIAL SPEE ADD ADDIAL SPEE ADD ADDIAL SPEE ADD ADDIAL SPEE ADDIAL				-				
0132010100 HISTING OF AGELUTING AND BUT ADDRESS OF THE Writing Of AgeLuting and Hard Besome. 50,00,0000 - - 0.0% 50,000,0000 0132010100 HISTING OF AGELUTING AND BUT ADDRESS OF THE WRITING OF AGELUTING AND ADDRESS OF THE WRITING OF AGELUTING				-	-			
013000000 HINTY OF ARRULTURE AND Welphanse Of 0.5 kills baces in belagar Methodistics Faces biol Markets is Malagar Methodistics Faces biol. 900,000,000 - - 0.0% 400,000,000 013000000 HINTY OF ARRULTURE AND Welphanse Of 0.0 king of 100 access face house and backs of the back of the ba					-	0.0%		
000000000 HINERY OF ADDICUTINE ADD Not Produced Control Area (Control Area) Process Pr	021500100100 - MINISTRY OF AGRICULTURE AND NA	Purchase Of 3Nos. of Tractors, 4Nos. of Harrows, 3 Nos. of Ploughs, 5Nos. of Grain Threshers For The Ministry	500,000,000.00	-	-	0.0%	500,000,000.00	
001001001 - NBURY OF ARCULTURE ADD Not Contraction OF Base, thread approximate Control Active State Active State Name, New Additional Active State Active					-			
Disconting Philipting of Philipting P								
DisplayIolito-HISTRY OF AddULTURE AND Ministry Constraints and States Booksenses. - - 0.0% 50000000 DisplayIolito-HISTRY OF AddULTURE AND Ministry Constraints and States Booksenses. - 0.0% 10000000 DisplayIolito-HISTRY OF AddULTURE AND Ministry Constraints and States Booksenses. 0.0% 10000000 - 0.0% 10000000 DisplayIolito-HISTRY OF AddULTURE AND Ministry DisplayIolito States States 0.0% 10000000 - 0.0% 10000000 DisplayIolito-HISTRY OF AddULTURE AND Ministry DisplayIolito States States 0.0% 0.0% 10000000 - 0.0% 10000000 - 0.0% 10000000 - 0.0% 10000000 - 0.0% 10000000 - 0.0% 10000000 - 0.0% 10000000 - 0.0% 10000000 - 0.0% 10000000 - 0.0% 10000000 - 0.0% 0.0% 0.0% 0.0% 0.0% 0.0% 0.0% 0.0% 0.0% 0.0% 0.0% 0.0% 0.0% 0.0% 0.0% 0.0% 0.0% 0.0%								
Display@out-HNSTR OF AGUCUTARE AND No. 100000000 100000000 1000000000 1000000000000000000000000000000000000								
D12501000 -INDEXTOR / ARCULULER AND Machinetization Of Web of Weshchares, Netze Network and Second Encides. 2000,000,000 - - 0.0% 2000,000,000 D125010100 -INDEXTOR / ARCULULER AND Machinetization Of Sec of setting and the two sets and t				-				⊢ − − − − 1
Displaymonia - 0.0% 100.000.000 - - 0.0% 100.000.000 Displaymonia - 0.0% 100.000.000 - - 0.0% 100.000.000 Displaymonia				-				⊢
Diplement 0.000 - 0.0% 560,000,000 - 0.0% 560,000,000 - 0.0% 500,000,000 -				-				
DISTOUD HINSTRY OF AGRICULTURE ADD XINgleabilition Of No of Ago Service Centres and Worksong Barries of No. - - - 0.0% <t< td=""><td></td><td></td><td></td><td>-</td><td></td><td></td><td></td><td></td></t<>				-				
Dit Dolliolo - MINSTRY OF ARCICLUTER AND MS Shallington OF the Prove Generating Plans for Offices And Farms In Anarowa, Danask And Kondoga I 30,00,00.00 - - 0.0% 50,000,00.00 Displacition - MINSTRY OF ARCICLUTER AND MS Shallington OF the Prove Shallington Development P Value Internation Database entities (Compared Neurosci Development P Value Internation Database entities (Compared Neurosci Development P Value Internation Development P Value Internation Database entities (Compared Neurosci Development P Value Internation Development P Value Internation Database entities (Compared Neurosci Development P Value Internation Database entities (Compared Neurosci Development P Value Internation Development P Value Internation Database entities (Compared Neurosci Development P Value Internation Datatase entinte Compared Neurosci Development P Value Internation Da	021500100100 - MINISTRY OF AGRICULTURE AND NA	Rehabilitation Of 15No of Fractors, Implements and Rice Mins across the state.		-				
Displacedore - - - 0.Ph \$30,000.000 Displacedore - 0.Ph \$30,000.000 - 0.Ph \$30,000.000 0 Displacedore 0.Ph \$30,000.000 1.51,527.766 1.51,527.766 0.Ph \$30,000.000 0 1.51,527.766 1.9P 400,000.000 0 0.Ph \$30,000.000 0 1.51,527.766 1.51,527.766 1.9P 400,000.000 0 0.Ph 400,000.000 0 0.Ph 400,000.000 0 0.Ph 400,000.000 0 0.Ph 400,000.000 0 0 0.Ph 300,000.000 0 <td< td=""><td></td><td></td><td></td><td></td><td></td><td></td><td></td><td></td></td<>								
02120010010 -MINESTRY OF ARXIVLER AND MATERabilishment Of JAlke of Comprehensive Information Database for Weether, Agricultures With 50,000,000.0 - - 0.9% 90,000,000.0 02120101010 MINESTRY OF ARXIVLER AND MATERABUSATION Contractions and starts accurate the state. 500,000,000.0 41,555,274.06 10,7% 64,847,255.0 0.9% 60,640,000.00 1 0.9% 60,640,000.00 1 0.9% 60,640,000.00 1 0.9% 60,640,000.00 1 0.9% 60,640,000.00 1 0.9% 60,640,000.00 1 0.9% 60,640,000.00 1 0.9% 3,37,000.0 1 0.9% 3,37,000.0 1 0.9% 3,37,000.0 1 0.9% 3,37,000.0 1 0.9% 3,37,000.0 1 0.9% 3,37,000.0 1 0.9% 3,37,000.0 1 0.9% 3,37,000.0 1 0.9% 3,37,000.0 1 0.9% 3,37,000.0 1 0.9% 3,37,000.0 1 0.9% 3,37,000.0 1 0.9% 3,37,000.0 1 0.9% 3,37,000.0 1 0.								
0215000100 -MINISTIV CF ARRIULTURE ADV MITperchase of Gains to support DPS Accounts the state. 900,000,000 15,152,724.96 3.0% 649,872,564 0215000100 -MINISTIV CF ARRIULTURE AD VITPercent of Object of and Nutriton for the ministry of Agricultura and Natural resources 6.500,000,000 115,152,724.96 3.0% 6.000,000 021500000 -MINISTIV CF ARRIULTURE AD VITPercent of Object of and Nutrition for the ministry of Agricultura and Natural resources 6.500,000,000 1 6.000,000 1 6.000,000 1 6.000,000 1 6.000,000 1 6.000,000 1 6.000,000 1 6.000,000 1 6.000,000 1 6.000,000 1 6.000,000 1 6.000,000 1 6.000,000 1 6.000,000 1 1.000,000 10.000,000 10.000,000 1 0.000,000 1 0.000,000 1 0.000,000 1 0.000,000 1 0.000,000 1 0.000,000 1 0.000,000 1 0.000,000 1 0.000,000 1 0.000,000,000 1 0.000,000,000 1 0.000,000,000 1				-	-			
D0150010000 - MINISTEY OF AGRICULTURE, ADVC Parked OF 15 Not of Proceedings of The Adria Unit Intel Brons state Agricultural Development P 3.377,000.00 - - 0.0% 6,000,000.00 D0150000100 - BORNO STATE AGRICULTURE, DVC Parked Parkase OF 15 Not of Parket Development P 3.377,000.00 - - 0.0% 3.329,000.00 D01510200100 - BORNO STATE AGRICULTURE, DVC Parket Development P 3.327,000.00 - - 0.0% 3.329,000.00 D01510200100 - BORNO STATE AGRICULTURE, DVC Parket Development P 3.327,000.00 - - 0.0% 3.329,000.00 D01510200100 - BORNO STATE AGRICULTURE, DVC Parket Development P 3.377,000.00 - - 0.0% 3.329,000.00 D01510200100 - BORNO STATE AGRICULTURE, DVC Parket Development P 3.377,000.00 - - 0.0% 11.050,000.00 - 0.0% 11.050,000.00 - 0.0% 11.050,000.00 - 0.0% 11.050,000.00 - 0.0% 11.050,000.00 - 0.0% 11.050,000.00 - 0.0% 12.050,000.00 - 0.0% 12.050,000.00 -				15,152,734.96	15,152,734.96			
021512020100 - DRING STATE AGRICULTURAL DEVEL Parchase Of 15 Nos of office chains and 10 Nos of office tables Within The Born state Agricultural Development P 03, 207,000,00 - 0.0% 3.307,000,00 02151020010 - DRING STATE AGRICULTURAL DEVEL Parchase Of 5 Nos of package State Agricultural Development P Togramme 3.307,000,00 - 0.0% 3.327,000,00 02151020010 - DRING STATE AGRICULTURAL DEVEL Parchase Of 5 Nos of placeds and Package State Agricultural Development Programme 3.307,000,00 - 0.0% 3.327,000,00 02151020010 - DRING STATE AGRICULTURAL DEVEL Parchase Of 5 Nos of placeds and Harross In Markagui 1.000,000,00 - 0.0% 2.500,000 02151020010 - DRING STATE AGRICULTURAL DEVEL Parchase Of 5 Nos of placeds and Harross In Markagui 1.000,000,00 - 0.0% 3.075,000,00 02151020010 - DRING STATE AGRICULTURAL DEVEL Parchase Of 5 Nos of placeds and Harross In Markagui 1.500,000,00 - 0.0% 3.075,000,00 02151020010 - DRING STATE AGRICULTURAL DEVEL Parchase Of S Nos of placeds and the charactural Because Agricultural Development Programme 3.075,000,00 - 0.0% 5.000,000,00 02151020010 - DRING STATE AGRICULTURAL DEVEL Parchase Of S Nos of placet Hills of the charactural Because Agricultural Beca	021500100100 - MINISTRY OF AGRICULTURE AND NA	Procument Of 60No of Grains For Buffer Stock For Development Of Value Chains across the state.	10,224,000,000.00	4,153,558,779.01	4,153,558,779.01	40.6%	6,070,441,220.99	
0215102010 DeRNO STATE AGRICULTURAL DEVEL Purchase Of 5 Nos Photocopying MACINES For Borno state Agricultural Development Programme 3.307.000.00 - 0.0% 3.307.000.00 02151020010 DERNO STATE AGRICULTURAL DEVEL Purchase Of 5 Nos of the Scinic For Borno state Agricultural Development Programme 3.307.000.00 - 0.0% 3.307.000.00 02151020010 DERNO STATE AGRICULTURAL DEVEL Purchase Of 5 Nos of The Scinic For Borno state Agricultural Development Programme 3.307.000.00 - 0.0% 3.307.000.00 02151020010 DERNO STATE AGRICULTURAL DEVEL Purchase Of 5 Nos of Theodolles, 5 Nos of Messaring wheels and measuring papes For Use In The 27 LOAS 2.055.000.00 - 0.0% 3.207.000.00 02151020010 DERNO STATE AGRICULTURAL DEVEL Purchase Of 5 Nos of Theodolles, 5 Nos of Messaring wheels and measuring papes For Use In The 27 LOAS 2.055.000.00 - 0.0% 3.207.000.00 0151020010 DERNO STATE AGRICULTURAL DEVEL Purchases Of The Sing Formo State Agricultural Development Porgramme 3.07.000.00 - 0.0% 3.207.000.00 01510200010 DERNO STATE AGRICULTURAL DEVEL Purchase Of The Sing Formo State Agricultural Development Porgramme 3.07.000.00 - 0.0% 3.207.000.00 01510200010 DERNO STATE AGRICULTUR	021500100100 - MINISTRY OF AGRICULTURE AND NA	Provision of Food and Nutrition for the ministry of Agriculture and Natural resources	6,000,000.00	-	-	0.0%	6,000,000.00	
02151202000 - DORNO STATE AGRCULTURAL DPCHL Patchase Of 5 Nos Shap Photocopying Machines for Boom State Agricultural Development Programme 3,307,000.00 - - 0.0% 3,307,000.00 02151002000 - DORNO STATE AGRCULTURAL DPCHL Patchase Of 1 No of Power Sentes Agricultural Development Programme 3,307,000.00 - - 0.0% 3,307,000.00 - 0.0% 5,547,000.00 - 0.0% 2,547,000.00 - 0.0% 1,007,000.00 - 0.0% 1,007,000.00 - 0.0% 1,007,000.00 - 0.0% 1,007,000.00 - 0.0% 1,007,000.00 - 0.0% 1,007,000.00 - 0.0% 1,007,000.00 - 0.0% 3,007,000.00 - 0.0% 3,007,000.00 - 0.0% 3,007,000.00 - 0.0% 3,007,000.00 - 0.0% 3,007,000.00 - 0.0% 3,007,000.00 - 0.0% 3,007,000.00 - 0.0% 3,007,000.00 - 0.0% 3,007,000.00 - 0.0% 3,007,000.00 - 0.0% 3,000,000.00 - 0.0% 3,000,000.00								
02151202010 - ORNO STATE ARRULD TURAL DEVEL Planchase OF 1 Not of the Sames For Borno state Agricultural Development Programme 3,37,000.00 - - 0.0% 325,7200.00 02151202010 - ORNO STATE ARRULD TURAL DEVEL Functions OF 1 Meddings 1 Nove Greenering Science Scienc								
02151202010 00RNO STATE AGRUCUTURAL DEVEL/Purchase OF 1 No of Power Generating Set (30%0) for Borns state Agricultural Development Programme 25,547,000.00 - 0.0% 25,547,000.00 021512020100 00RNO STATE AGRUCUTURAL DEVEL/Purchase OF 5 Nos of Phoesing Hadepart 11,000,000.00 - 0.0% 25,050,000.00 021512020100 00RNO STATE AGRUCUTURAL DEVEL/Purchase OF 5 Nos of Phoesing Hadepart 0.0% 3,0175,000.00 - 0.0% 3,0175,000.00 - 0.0% 3,0175,000.00 - 0.0% 3,0175,000.00 - 0.0% 3,0175,000.00 - 0.0% 3,0175,000.00 - 0.0% 3,000,000.00 - 0.0% 3,000,000.00 - 0.0% 3,000,000.00 - 0.0% 3,000,000.00 - 0.0% 3,000,000.00 - 0.0% 3,000,000.00 - 0.0% 3,000,000.00 - 0.0% 3,000,000.00 - 0.0% 3,000,000.00 - 0.0% 3,000,000.00 - 0.0% 3,000,000.00 - 0.0% 3,000,000.00 - 0.0% 3,000,000.00 - 0.0%								
02151200200 - 00RNO STATE AGRUCLUTURAL DEVEL Purchases Of 5 Nos of Plosuing hand Harrows in Maidugui 11,000,000.00 - - 0.0% 2,050,000.00 - 0.0% 2,050,000.00 - 0.0% 2,050,000.00 - 0.0% 2,050,000.00 - 0.0% 2,050,000.00 - 0.0% 3,0175,000.00 - 0.0% 3,0175,000.00 - 0.0% 3,0175,000.00 - 0.0% 3,0175,000.00 - 0.0% 3,0175,000.00 - 0.0% 3,0175,000.00 - 0.0% 3,000.00 - 0.0% 3,000.00 - 0.0% 3,000.00 - 0.0% 3,000.00 - 0.0% 3,000.00 - 0.0% 2,000.000.00 - 0.0% 2,000.000.00 - 0.0% 3,000.000.00 - 0.0% 3,000.000.00 - 0.0% 3,000.000.00 - 0.0% 4,000.000.00 - 0.0% 4,000.000.00 - 0.0% 4,000.000.00 - 0.0% 4,000.000.00 - 0.0% 4,000.000.00 - 0.0%								⊢
02151020101 - BORND STATE AGRICULTURAL DEVEL/Purchases Of 5 Nos of Theodolites, 5 Nos of Measuring wheels and neasuring tapes For Use In The 27 LOSs, 2,050,000.00 - - 0.0% 2,050,000.00 02151020010 - BORND STATE AGRICULTURAL DEVEL/Climate Change Menagement & Control Across The State 15,000,000.00 - 0.0% 31,050,000.00 02151020101 - BORND STATE AGRICULTURAL DEVEL/Climate Change Menagement & Control Across The State 55,000,000.00 - 0.0% 20,000,000.00 021511020101 - BORND STATE AGRICULTURAL DEVEL/Climate Control Menagement & Control Across The State 55,000,000.00 - 0.0% 20,000,000.00 021511020101 - BORND STATE AGRICULTURAL MECH/Parchase of Gail Yaopon 1 Unit and 1 No of Toyota Hua For the chience and Buildows O'L Init & 20,000,000.00 - 0.0% 20,000,000.00 021511102101 - BORND STATE AGRICULTURAL MECH/Parchase of Gail Yaopon 1 Unit and 1 No of Toyota Hua For the chience and Buildows O'L Init & 20,000,000.00 - 0.0% 10,000,000.00 021511102101 - BORND STATE AGRICULTURAL MECH/Mensional Parce								
021512002100 - BORNO STATE ACRICLITURAL DEVEL [behabilitation Of 1 block Office Building Within in Borno state Agricultural Peedigment Programme 30,175,000.00 - 0.0% 30,175,000.00 021512002100 - BORNO STATE ACRICLITURAL DEVEL[burchase of fam seedlings for Famers Coss 27 L G.As of the state 25,000,000.00 - 0.0% 25,000,000.00 02151100100 - BORNO STATE ACRICLITURAL MEVEL[burchase of fam seedlings for Famers Coss 27 L G.As of the state 25,000,000.00 - 0.0% 25,000,000.00 02151101010 - BORNO STATE ACRICLITURAL MEVEL[burchase of fam seedlings for Famers Coss 27 L G.As of the state 25,000,000.00 - 0.0% 15,000,000.00 - 0.0% 15,000,000.00 - 0.0% 15,000,000.00 - 0.0% 15,000,000.00 - 0.0% 15,000,000.00 - 0.0% 15,000,000.00 - 0.0% 15,000,000.00 - 0.0% 15,000,000.00 - 0.0% 15,000,000.00 - 0.0% 15,000,000.00 - 0.0% 15,000,000.00 - 0.0% 15,000,000.00 - 0.0% 15,000,000.00 - 0.0% 15,000,000.00 - 0.0% 15,000,000.00 -<								
02151020010 - BORNO STATE AGRICULTURAL DEVEL [Climate Change Management & Control Across The State 15,000,000.00 - 0.0% 15,000,000.00 02151020010 - BORNO STATE AGRICULTURAL MECH/Purchase Of Goff Wagon 1 Unit and 1 No of Toyota Hilux For the fele executive Borno State Agricultural Mech 25,000,000.00 - 0.0% 25,000,000.00 021511101010 - BORNO STATE AGRICULTURAL MECH/Purchase Of 10 No of 30 Na Power Generating SET for Borno State Agricultural Mechanization Authority 15,000,000.00 - 0.0% 15,000,000.00 021511101010 - BORNO STATE AGRICULTURAL MECH/Procurement of Agricultural Exclusions and Bulidozer D7 1 Unit & L 1,033,000,000.00 - 0.0% 16,000,000.00 021511101010 - BORNO STATE AGRICULTURAL MECH/Repairs Of Yne Son Floaxe, State Agricultural Mechanization Authority 50,000,000.00 - 0.0% 45,000,000.00 021511101010 - BORNO STATE AGRICULTURAL MECH/Repairs Of Xne Son Floaxe, State Agricultural Mechanization Authority 50,000,000.00 - 0.0% 50,000,000.00 021511101010 - BORNO STATE AGRICULTURAL MECH/Repairs Of Xnes of Floaxes Marka Agricultural Mechanization Authority 50,000,000.00 - 0.0% 50,000,000.00 021511101010 - BORNO STATE AGRICULTURAL MECH/Repairs Of Xnes of Floaxes Marka Agricultural Mechanization Authority 50,000,000.00 - 0.0%								
D2151020100 - BORNO STATE AGRICULTURAL DEVEL 0.0% 26,000,000.00 - 0.0% 26,000,000.00 - 0.0% 26,000,000.00 - 0.0% 20,000,000.00 - 0.0% 20,000,000.00 - 0.0% 20,000,000.00 - 0.0% 20,000,000.00 - 0.0% 20,000,000.00 - 0.0% 20,000,000.00 - 0.0% 10,000,000.00 - 0.0% 10,000,000.00 - 0.0% 10,000,000.00 - 0.0% 10,000,000.00 - 0.0% 10,000,000.00 - 0.0% 10,000,000.00 - 0.0% 45,000,000.00 - 0.0% 50,000,000.00 - 0.0% 50,000,000.00 - 0.0% 50,000,000.00 - 0.0% 50,000,000.00 - 0.0% 50,000,000.00 - 0.0% 50,000,000.00 - 0.0% 50,000,000.00 - 0.0% 50,000,000.00 - 0.0% 50,000,000.00 - 0.0% 50,000,000.00 - 0.0% 50,000,000.00 - 0.0%				-				
021511100100 EORNO STATE AGRICULTURAL MECH4/Purchase Of Golf Wagon 1 Unit and 1 No of Toyota Hilks Potte beine State Agricultural Meed 20,000,000.00 - - 0.0% 20,000,000.00 021511100100 EORNO STATE AGRICULTURAL MECH4/Porcase Of Nos of Taxotors, State Agricultural Mechanization Authority 1,033,000,000.00 - - 0.0% 1,033,000,000.00 021511100100 EORNO STATE AGRICULTURAL MECH4/Pacisol OF Nos of Taxotors, State Agricultural Mechanization Authority 5,000,000.00 - - 0.0% 1,033,000,000.00 021511100100 EORNO STATE AGRICULTURAL MECH4/Pacisol OF X hos Harrows, Ridgers For Borno State Agricultural Mechanization Authority 5,000,000.00 - - 0.0% 50,000,000.00 021511100100 EORNO STATE AGRICULTURAL MECH4/Poncing Adri Advaluation of Projects To Ascertain The Level Of Feacution Adri Completer To State Agricultural Mechanization Authority 5,000,000.00 - - 0.0% 50,000,000.00 02200010100.0 MINISTRY OF FINANCE AND ECONOME/Archase Of Tayota Hilks of Toyota Hilks of Nos. of Evecutive Chains for Ministry of Finance 80,000,000.00 - - 0.0% 50,000,000.00 - - 0.0% 50,000,000.00 - - 0.0% 50,000,000.00			26,000,000,00		-			
021511100100 BORNO STATE AGRICULTURAL MECH/Procurement of Agricultural Set for Borno State Agricultural Mechanization Authority 15,000,000.00 - 0.0% 11,030,00.00.00 021511100100 BORNO STATE AGRICULTURAL MECH/Procurement of Agricultural Equipment Dis Programs, Ridgers For Borno State Agricultural Mechanizatio 45,000,000.00 - 0.0% 45,000,000.00 021511100100 BORNO STATE AGRICULTURAL MECH/Agenis OT 2 Nos of Tractors, 3 Nos Phoughs, 3 Nos Harrows, Ridgers For Borno State Agricultural Mechanization 45,000,000.00 - 0.0% 45,000,000.00 021511100100 BORNO STATE AGRICULTURAL MECH/Agenis OT 2 Nos of The posteria frammeterro Office Buildings For Borno State Agricultural Mechanization Authority 50,000,000.00 - 0.0% 50,000,000.00 022000101000 HINISTRY OF FINANCE AND ECONOMPLanchase OT Shows of The Decautive Chairs for Ministry of finance 800,000,000.00 - 0.0% 800,000,000.00 022000101000 HINISTRY OF FINANCE AND ECONOMPLanchase OT Hotoscopy in PMA And 2Ness of the Decautive Chairs for Ministry of finance 5,000,000.00 - 0.0% 5000,000.00 022000101000 HINISTRY OF FINANCE AND ECONOMPLanchase OT Hotoscopy in PMA And 2Ness of the parative of finance 5,000,000.00 - 0.0% 5,000,000.00 <t< td=""><td>021511100100 - BORNO STATE AGRICULTURAL MECH</td><td>Purchase Of Golf Wagon 1 Unit and 1 No of Toyota Hilux For the chief executive Borno State Agricultural Mech</td><td></td><td>-</td><td>-</td><td>0.0%</td><td></td><td>í l</td></t<>	021511100100 - BORNO STATE AGRICULTURAL MECH	Purchase Of Golf Wagon 1 Unit and 1 No of Toyota Hilux For the chief executive Borno State Agricultural Mech		-	-	0.0%		í l
02151110010 - 800R0 STATE AGRICULTURAL MECH/Repairs Of 2 Nos of Tractors, 3 Nos Ploughs, 3 Nos Harows, Ridgers For Borno State Agricultural Mechanizatit 45,000,000.00 - - 0.0% 45,000,000.00 02151110010 - 800R0 STATE AGRICULTURAL MECH/Monitoring And Evaluation of Projects To Ascertain The Level Of Execution And Completion For Borno State Agricultural Mechanization 50,000,000.00 - - 0.0% 50,000,000.00 02200010100 - MINISTRY OF FINANCE AND ECONOMI Purchase of 20%os. of Toyota Hilds, Dilos, of Tayota Hilds, Dilos, of The Executive Tables And 20Nos, of the Parallion core is Laptops Computers for Ministry of Inance 800,000,000.00 - 0.0% 800,000,000.00 02200010100 - MINISTRY OF FINANCE AND ECONOMI Purchase Of Allos, of the Desktops proRN And 20Kos, of the Parallion core is Laptops Computers for Ministry of Inance 5,000,000.00 - 0.0% 5,000,000.00 02200010100 - MINISTRY OF FINANCE AND ECONOMIPurchase Of Allos, of Sharp Photocopying Machines for Ministry of Inance 5,000,000.00 - 0.0% 5,000,000.00 02200010100 - MINISTRY OF FINANCE AND ECONOMIPurchase Of Allos, of Sharp Photocopying Machines for Ministry of Inance 5,000,000.00 - 0.0% 5,000,000.00 022000101010 </td <td>021511100100 - BORNO STATE AGRICULTURAL MECH</td> <td>Purchase Of 1 No of 30 Kva Power Generating Set For Borno State Agricultural Mechanization Authority</td> <td></td> <td>-</td> <td>-</td> <td></td> <td></td> <td></td>	021511100100 - BORNO STATE AGRICULTURAL MECH	Purchase Of 1 No of 30 Kva Power Generating Set For Borno State Agricultural Mechanization Authority		-	-			
ID2151110010 - BORNO STATE AGRICULTURAL MECH/Mentioning And Evaluation for more to Ascerta in The Level Of Execution And Completion For Borno State Agricultural Mechanization Authority 5,000,000.00 - - 0.0% 50,000,000.00 02200010100 - MINISTRY OF FINANCE AND ECONOMPurchase Of 20Nos. of Toyota Hilace Bus And 20Nos. of Volkwagen Wagon Vehicle for 5,400,000,000.00 - - 0.0% 80,000,000.00 02200010100 - MINISTRY OF FINANCE AND ECONOMPurchase Of 30Nos. of HD Desktops proRM And 20Nos. of Volkwagen Wagon Vehicle for 5,400,000,000.00 - - 0.0% 800,000,000.00 02200010100 - MINISTRY OF FINANCE AND ECONOMPurchase Of 30Nos. of HD Desktops proRM And 20Nos. of HD Pavillion core IS Laptops Computers for Ministry of finance 5,000,000.00 - - 0.0% 5,000,000.00 02200010100 - MINISTRY OF FINANCE AND ECONOMPurchase Of 3NNos. of Sharp Photocopying Machines for Ministry of finance 5,000,000.00 - - 0.0% 5,000,000.00 - 0.0% 5,000,000.00 - 0.0% 5,000,000.00 - 0.0% 5,000,000.00 - 0.0% 5,000,000.00 - 0.0% 5,000,000.00 - 0.0% 5,000,000.00 - 0.0% 5,000,000.00 - 0	021511100100 - BORNO STATE AGRICULTURAL MECH	Procurement of Agricultural Equipment Dis Plough, Farmtrac Tractors, dis Harrow and Bulldozer D7 1 Unit & L		-	-			
ID2151110010 - BORNO STATE AGRICULTURAL MECH4Monitoring And Evaluation Of Projects To Ascertain The Level Of Execution And Completion For Borno State A 50,000,00.00 - - 0.0% 50,000,00.00 02200010100 - MINISTRY OF FINANCE AND ECONOMP Purchase Of 15Nos. of Toyota Hilus Obs. of Volvanes (PL) and State BL AAR 2000s. Of Executive Tables And 200s. of Hp Desktops proRN And 2Nos. of Hp Devilson proRN bit Partice BL Statp State A 50,000,000.00 151,000,208.00 2.8% 52,448,999,792.00 02200010100 - MINISTRY OF FINANCE AND ECONOMP Purchase Of 3Nos. of Sharp proRN And 2Nos. of Hp Devilson proRN for BL Statp State A 50,000,000.00 - - 0.0% 10,000,000.00 02200010100 - MINISTRY OF FINANCE AND ECONOMP Purchase Of 3Nos. of Sharp Photocopying Machines for Ministry of finance 5,000,000.00 - - 0.0% 5,000,000.00 02200010100 - MINISTRY OF FINANCE AND ECONOMP Purchase Of 3Nos. of Sharp Photocopying Machines for Ministry of finance 30,000,000.00 - - 0.0% 50,000,000.00 02200010100 - MINISTRY OF FINANCE AND ECONOMP Purchase Of 3Nos. of Sharp Photocopying Machines for Ministry of finance. 200,000,000.00 - - 0.0% 50,000,000.00 - - 0.0% 50,000,000.00 - - 0.0% 50,000,000.00 - - 0.0% 50,000,000.00 - - <td< td=""><td>021511100100 - BORNO STATE AGRICULTURAL MECH</td><td>Repairs Of 2 Nos of Tractors, 3 Nos Ploughs, 3 Nos Harrows, Ridgers For Borno State Agricultural Mechanizatio</td><td></td><td></td><td></td><td></td><td></td><td></td></td<>	021511100100 - BORNO STATE AGRICULTURAL MECH	Repairs Of 2 Nos of Tractors, 3 Nos Ploughs, 3 Nos Harrows, Ridgers For Borno State Agricultural Mechanizatio						
D2200010010 MINISTRY OF FINANCE AND ECONOM Purchase of 22000: dToyota Hiuk, 100s. of Toyota Hiuk, 100s. of Toyota Hiuk, 100s. of Secutive Chairs for Ministry of finance 540,000,000.00 151,000,208.00 2.8% 5,248,999,792.00 D2200010100 MINISTRY OF FINANCE AND ECONOM Purchase of 15Nos. of Hp Desktops proRM and 2Nos. of Hp Desktops ProRMCE AND ECONOMIPurchase Of SNos. Fire fighting equipment for Ministry of finance 5,000,000.00 - 0.0% 5,000,000.00 - 0.0% 200,000,000.00 - 0.0% 200,000,000.00 -	021511100100 - BORNO STATE AGRICULTURAL MECH	Repairs Of The Existing farm center Office Buildings For Borno State Agricultural Mechanization Authority		-	-			<u> </u>
1022000100100 - MINISTRY OF FINANCE AND ECONOMIPurchase Of 1SNos. of Executive Tables And 2Nos. of Executive Chairs for Ministry of finance 800,000,000.00 - - 0.0% 800,000,000.00 - 0.0% 10,000,000.00 - 0.0% 10,000,000.00 - 0.0% 10,000,000.00 - 0.0% 10,000,000.00 - 0.0% 10,000,000.00 - 0.0% 10,000,000.00 - 0.0% 5,000,000.00 - 0.0% 5,000,000.00 - 0.0% 5,000,000.00 - 0.0% 5,000,000.00 - 0.0% 5,000,000.00 - 0.0% 5,000,000.00 - 0.0% 5,000,000.00 - 0.0% 5,000,000.00 - 0.0% 5,000,000.00 - 0.0% 5,000,000.00 - 0.0% 5,000,000.00 - 0.0% 5,000,000.00 - 0.0% 5,000,000.00 - 0.0% 5,000,000.00 - 0.0% 5,000,000.00 - 0.0% 5,000,000.00 - 0.0% 5,000,000.00 - 0.0% 5,000,000.00 - 0.0%				-	-			⊢ − − − − 1
D22000100100 - MINISTRY OF FINANCE AND ECONOM[Purchase Of 3Nos. of hp Desktops profix and 2Nos. of hp Pawillion core is Laptops Computers for Ministry of 10,000,000,00 - - 0.0% 10,000,000,00 0 D22000100100 - MINISTRY OF FINANCE AND ECONOM[Purchase Of 3Nos. of hp Laser Je MR607t Computer Printers for Ministry of finance 5,000,000,000 - 0.0% 5,000,000,000 - 0.0% 5,000,000,000 - 0.0% 5,000,000,000 - 0.0% 5,000,000,000 - 0.0% 5,000,000,000 - 0.0% 5,000,000,000 - 0.0% 5,000,000,000 - 0.0% 300,000,000,000 - 0.0% 300,000,000,000 - 0.0% 300,000,000,000 - 0.0% 300,000,000,000 - 0.0% 300,000,000,000 - 0.0% 300,000,000,000 - 0.0% 300,000,000,000 - 0.0% 300,000,000,000 - 0.0% 300,000,000,000 - 0.0% 300,000,000,000 - 0.0% 300,000,000,000 - 0.0% 300,000,000,000 - 0.0% 300,000,000,00 - 0.0% 300,000,00				151,000,208.00	151,000,208.00			
10220001001:00 - MINISTRY OF FINANCE AND ECONOMI Purchase Of 4Nos. of Hp Laser Je MR607L Computer Printers for Ministry of finance 5,000,000.00 - - 0.0% 5,000,000.00 0 0220001001:00 - MINISTRY OF FINANCE AND ECONOMI Purchase Of 3Nos. of Sharp Photocopying Machines for Ministry of finance 300,000,000.00 - - 0.0% 5,000,000.00 0 0220001001:00 - MINISTRY OF FINANCE AND ECONOMI Construction Of Lt Center for Ministry of finance. 200,000,000.00 - - 0.0% 500,000,000.00 - 0.0% 50,000,000.00 - 0.0% 50,000,000.00 - 0.0% 50,000,000.00 - 0.0% 50,000,000.00 - 0.0% 50,000,000.00 - 0.0% 50,000,000.00 - 0.0% 50,000,000.00 - 0.0% 50,000,000.00 - 0.0% 50,000,000.00 - 0.0% 200,000,000.00 - 0.0% 200,000,000.00 - 0.0% 200,000,000.00 - 0.0% 200,000,000.00 - 0.0% 200,000,000.00 - 0.0% 200,000,000.00 - 0.0% 200,000,000.00 - 0				-	-			
1022000100100 - MINISTRY OF FINANCE AND ECONOM[Purchase Of 3Nos. of Sharp Photocopying Machines for Ministry of finance 5,000,000.00 - - 0.0% 5,000,000.00 0 022000100100 - MINISTRY OF FINANCE AND ECONOM[Purchase Of 10Nos. Fire fighting equipment for Ministry of finance. 300,000,000.00 - 0.0%								
0220001001:00 - MINISTRY OF FINANCE AND ECONOM Purchase Of 10Nos. Fire fighting equipment for Ministry of finance. 300,000,000.00 - - 0.0% 300,000,000.00 0 0220001001:00 - MINISTRY OF FINANCE AND ECONOM Construction Of Lt Center for Ministry of finance. 200,000,000.00 - - 0.0% 200,000,000.00 0 0220001001:00 - MINISTRY OF FINANCE AND ECONOM Repairs of finance 50,000,000.00 - - 0.0% 50,000,000.00 0 0220001001:00 - MINISTRY OF FINANCE AND ECONOM Appuistion of Computer Software for upgrading the transformation for the ministry of finance. 200,000,000.00 - 0.0% 200,000,000.00 0220001001:00 - MINISTRY OF FINANCE AND ECONOM Appuistion of Computer Software for upgrading the transformation for the ministry of finance. 200,000,000.00 - 0.0% 200,000,000.00 0220002010:0 - BORNO STATE DEBT MANAGEMENT O/ Purchase Of SNos. of Toyota Higlander for Debt Management Office. 7,200,000.00 - - 0.0% 3,500,000.00 - 0.0% 3,500,000.00 - 0.0% 3,500,000.00 - 0.0% 3,600,000.00 - 0.0% 3,600,000.00 - 0.0% 3,600,000.00 - 0.0%								
1022000100100 - MINISTRY OF FINANCE AND ECONOM[Construction Of Ltc Center for Ministry of finance. 200,000,000.00 - - 0.0% 200,000,000.00 0 022000100100 - MINISTRY OF FINANCE AND ECONOM[Acquisition of Computer Software for upgrading the transformation for the ministry of finance. 50,000,000.00 - 0.0% 200,000,000.00 - 0.0% 200,000,000.00 0 022000100100 - MINISTRY OF FINANCE AND ECONOM[Acquisition of Computer Software for upgrading the transformation for the ministry of finance. 200,000,000.00 - 0.0% 200,000,000.00 - 0.0% 200,000,000.00 - 0.0% 200,000,000.00 - 0.0% 200,000,000.00 - 0.0% 200,000,000.00 - 0.0% 200,000,000.00 - 0.0% 200,000,000.00 - 0.0% 7200,000.00 - 0.0% 7200,000.00 - 0.0% 7200,000.00 - 0.0% 7200,000.00 - 0.0% 7200,000.00 - 0.0% 3,500,000.00 - 0.0% 3,500,000.00 - 0.0% 3,500,000.00 - 0.0% 3,500,000.00 - 0.0%				-	-			
D22000100100 - MINISTRY OF FINANCE AND ECONOMI Acquisition of Computer Software for upgrading the transformation for the ministry of finance. 200,000,000.00 - - 0.0% 200,000,000.00 - 0.0% 200,000,000.00 - 0.0% 200,000,000.00 - 0.0% 200,000,000.00 - 0.0% 200,000,000.00 - 0.0% 200,000,000.00 - 0.0% 200,000,000.00 - 0.0% 200,000,000.00 - 0.0% 200,000,000.00 - 0.0% 200,000,000.00 - 0.0% 200,000,000.00 - 0.0% 7,200,000.00 - 0.0% 3,000,000.00 - 0.0% 3,000,000.00 - 0.0% 3,000,000.00 - 0.0% 3,000,000.00 - 0.0% 3,000,000.00 - 0.0% 3,000,000.00 - 0.0% 3,000,000.00 - 0.0% 3,000,000.00 - 0.0% 3,000,000.00 - 0.0% 3,000,000.00 - 0.0% 3,000,000.00 - 0.0% 3,000,000.00 - 0.0% 3,000,000.00 - <			200,000,000.00	-	-	0.0%		
1022000100100 - MINISTRY OF FINANCE AND ECONOM[Innovative financing food nutrition within mmc and jere 200,000,000.00 - - 0.0% 200,000,000.00 0 022000200100 - BORNO STATE DEBT MANAGEMENT O Purchase Of 5 Nos. of Toyota Higlander for Debt Management Office. 7,200,000.00 - 0.0% 7,200,000.00 0 022000200100 - BORNO STATE DEBT MANAGEMENT O Purchase Of 5 Nos. of Toyota Higlander for Debt Management Office. 7,200,000.00 - 0.0% 3,500,000.00 0 02200020100 - BORNO STATE DEBT MANAGEMENT O Purchase Of 5 Nos. of HD 8G0 Ran Laptops & 10Nos. of 4Cb Ram Desktop 17 Inch Screen for Debt Management 4,000,000.00 - 0.0% 4,000,000.00 02200020100 - BORNO STATE DEBT MANAGEMENT O Purchase Of 4 Nos. of Black White Laser Jet Printer & 1 No. of HD Color Laserjet Printer for Debt Management 4,000,000.00 - 0.0% 4,000,000.00 02200020100 - BORNO STATE DEBT MANAGEMENT O Purchase Of 2 Nos. of Sharp Color Photocopying Machines for Debt Management Office. 1,500,000.00 - 0.0% 4,000,000.00 02200020100 - BORNO STATE DEBT MANAGEMENT O Purchase Of 2 Nos. of Sharp Color Photocopying Machines for Debt Management Office. 1,500,000.00 - 0.0% 1,500,000.00 - 0.0% 1,500,000.00 - 0.0% 1,500,0	022000100100 - MINISTRY OF FINANCE AND ECONOM	Repairs of office building for the ministry of finance	50,000,000.00	-	-	0.0%	50,000,000.00	
022000200100 - BORNO STATE DEBT MANAGEMENT O/ Purchase Of SNos. of Toyota Higlander for Debt Management Office. 7,200,000.00 - - 0.0% 7,200,000.00 0 022000200100 - BORNO STATE DEBT MANAGEMENT O/ Purchase Of 15 Nos. of Paceutive Tables And 15 Nos. of Ckecutive Tables And 15 Nos. of Cke				-	-			
D22000200100 - BORNO STATE DEBT MANAGEMENT O/Purchase Of 15 Nos. of Executive Tables And 15 Nos. of Executive Tables And 30 Nos. of Visitors chairs 3,500,000.00 - - 0.0% 3,500,000.00 0 022000200100 - BORNO STATE DEBT MANAGEMENT O/Purchase Of 5 Nos. of Back White Laser Jet Printer & 1 No. of Hp Color Laserjet Printer for Debt Management 4,000,000.00 - - 0.0% 3,800,000.00 0 02200020100 - BORNO STATE DEBT MANAGEMENT O/Purchase Of 4 Nos. of Black White Laser Jet Printer & 1 No. of Hp Color Laserjet Printer for Debt Management 3,800,000.00 - - 0.0% 3,800,000.00 0 02200020100 - BORNO STATE DEBT MANAGEMENT O/Purchase Of 2 Nos. of Black White Laser Jet Printer & 1 No. of Hp Color Laserjet Printer for Debt Management 3,800,000.00 - - 0.0% 3,800,000.00 02200020100 - BORNO STATE DEBT MANAGEMENT O/Purchase Of 2 Nos. of Sharp Color Photocopying Machines for Debt Management Office. 1,500,000.00 - - 0.0% 3,800,000.00 0 022000700100 - BORNO STATE DEBT MANAGEMENT O/Purchase Of 10 Nos. of Hp Lastors For Office of the Accountant General 3,600,000.00 - - 0.0% 3,500,000.00 0 02200070100 - BORNO STATE DEPTEMANEET OFTHE ACCOL/Purchase Of 10 Nos. of Hp Lastors For Office of the Accountant General 16,				-	-			
022000200100 - BORNO STATE DEBT MANAGEMENT O/Purchase Of 5 Nos. of Hp 8Gb Ram Laptops & 10Nos. of 4Gb Ram Desktop 17 Inch Screen for Debt Managemet 4,000,000.00 - - 0.0% 4,000,000.00 0 022000200100 - BORNO STATE DEBT MANAGEMENT O/Purchase Of 4 Nos. of Black White Laser Jet Printer Ro Debt Managemet 3,800,000.00 - - 0.0% 3,800,000.00 - 0.0% 3,800,000.00 - 0.0% 3,800,000.00 - 0.0% 3,800,000.00 - 0.0% 3,800,000.00 - 0.0% 3,800,000.00 - 0.0% 3,800,000.00 - 0.0% 3,800,000.00 - 0.0% 3,800,000.00 - 0.0% 3,800,000.00 - 0.0% 3,800,000.00 - 0.0% 3,800,000.00 - 0.0% 3,800,000.00 - 0.0% 3,800,000.00 - 0.0% 3,800,000.00 - 0.0% 3,800,000.00 - 0.0% 3,800,000.00 - 0.0% 3,800,000.00 - 0.0% 3,000,000.00 - 0.0% 3,000,000.00 - 0.0% 3,000,000.00 - 0.0%				-	-			⊢
102200020100 - BORNO STATE DEBT MANAGEMENT O/Purchase Of 4 Nos. of Black White Laser Jet Printer & 1 No. of Hp Color Laser Jet Printer for Debt Management 3,800,000.00 - - 0.0% 3,800,000.00 0 022000200100 - BORNO STATE DEBT MANAGEMENT O/Purchase Of 2 Nos. of Sharp Color Photocopying Machines for Debt Management Office. 1,500,000.00 - 0.0% 1,500,000.00 0 022000700100 - BORNO STATE OFFICE OF THE ACCOL/Purchase Of 2 Nos. of Hp Desktop Computer And 15 Nos. of Hp Laptops For Office of the Accountant General 30,000,000.00 - 0.0% 30,000,000.00 0 022000700100 - BORNO STATE OFFICE OF THE ACCOL/Purchase Of 10 Nos. of Hp Laser Jet Computer Printers For Office of the Accountant General 16,400,000.00 - 0.0% 16,400,000.00 0 022000700100 - BORNO STATE OFFICE OF THE ACCOL/Purchase Of 10 Nos. of Hp Laser Jet Computer Printers For Office of the Accountant General 16,400,000.00 - 0.0% 16,400,000.00 0 022000700100 - BORNO STATE OFFICE OF THE ACCOL/Purchase Of 10 Nos. of Hp Scanners For Office of the Accountant General 16,400,000.00 - 0.0% 10,000,000.00 0 022000700100 - BORNO STATE INTERNAL REVEWELS Expurchase Of 2 Nos. Brant New 2021 Lexus Gx 460 For Executive Chairman, 5 Nos. 2022 Toyota Camry Le For 75,000,000.00 - -				-	-			
022000200100 - BORNO STATE DEBT MANAGEMENT 0 Purchase Of 2 Nos. of Sharp Color Photocopying Machines for Debt Management Office. 1,500,000.00 - 0.0% 1,500,000.00 0 022000700100 - BORNO STATE DEBT MANAGEMENT 0 Purchase Of 30 Nos. of Hp Desktop Computer And 15 Nos. of Hp Laptops For Office of the Accountant General 30,000,000.00 - 0.0% 30,000,000.00 0 022000700100 - BORNO STATE OFFICE OF THE ACCOL/Purchase Of 10 Nos. of Hp Laser Jet Computer Printers For Office of the Accountant General 16,400,000.00 - 0.0% 16,400,000.00 0 022000700100 - BORNO STATE OFFICE OF THE ACCOL/Purchase Of 10 Nos. of Hp Laser Jet Computer Printers For Office of the Accountant General 16,400,000.00 - 0.0% 16,400,000.00 0 022000700100 - BORNO STATE OFFICE OF THE ACCOL/Purchase Of 10 Nos. of Hp Scanners For Office of the Accountant General 10,000,000.00 - 0.0% 10,000,000.00 0 02200080100 - BORNO STATE INTENNAL REVENUE SIP Urchase Of 2 Nos. Brand New 2021 Lexus Gx 460 For Executive Chairman, 5 Nos. 2022 Toyota Camry Le For 75,000,000.00 - - 0.0% 75,000,000.00 -				-	-			
022000700100 - BORNO STATE OFFICE OF THE ACCOUPurchase Of 30 Nos. of Hp Desktop Computer And 15 Nos. of Hp Laptops For Office of the Accountant General 30,000,000.00 - - 0.0% 30,000,000.00 022000700100 - BORNO STATE OFFICE OF THE ACCOUPurchase Of 10 Nos. of Hp Laser Jet Computer Printers For Office of the Accountant General 16,400,000.00 - - 0.0% 16,400,000.00 - 022000700100 - BORNO STATE OFFICE OF THE ACCOUPurchase Of 10 Nos. of Hp Scanners For Office of the Accountant General 10,000,000.00 - - 0.0% 16,400,000.00 - 022000700100 - BORNO STATE OFFICE OF THE ACCOUPurchase Of 10 Nos. of Hp Scanners For Office of the Accountant General 10,000,000.00 - - 0.0% 10,000,000.00 - 02200080100 - BORNO STATE INTERNAL REVENUE StPurchase Of 2 Nos. Brand New 2021 Lexus Gx 460 For Executive Chairman, 5 Nos. 2022 Toyota Camry Le For 75,000,000.00 - - 0.0% 75,000,000.00 - - 0.0% 75,000,000.00 - - 0.0% 75,000,000.00 - - 0.0% 75,000,000.00 - - 0.0% 75,000,000.00 - - 0.0% 75,000,000.00 - - - 0.0%				-	-			
022000700100 - BORNO STATE OFFICE OF THE ACCOUPurchase Of 10 Nos. of Hp Laser Jet Computer Printers For Office of the Accountant General 16,400,000.00 - 0.0% 16,400,000.00 022000700100 - BORNO STATE OFFICE OF THE ACCOUPurchase Of 10 Nos. of Hp Scanners For Office of the Accountant General 10,000,000.00 - 0.0% 10,000,000.00 022000700100 - BORNO STATE OFFICE OF THE ACCOUPurchase Of 10 Nos. of Hp Scanners For Office of the Accountant General 10,000,000.00 - 0.0% 10,000,000.00 022000800100 - BORNO STATE INTERNAL REVENUE SEPurchase OF 2 Nos. Brand New 2021 Lexus Gx 460 For Executive Chairman, 5 Nos. 2022 Toyota Camry Le For 75,000,000.00 - 0.0% 75,000,000.00 -				-				
022000700100 - BORNO STATE OFFICE OF THE ACCOUPurchase Of 10 Nos. of Hp Scanners For Office of the Accountant General 10,000,000.00 - - 0.0% 10,000,000.00 022000800100 - BORNO STATE INTERNAL REVENUE SEpurchase Of 2 Nos. Brand New 2021 Lexus Gx 460 For Executive Chairman, 5 Nos. 2022 Toyota Camry Le For 75,000,000.00 - 0.0% 75,000,000.00 -				-				
022000800100 - BORNO STATE INTERNAL REVENUE SEPurchase Of 2 Nos. Brand New 2021 Lexus Gx 460 For Executive Chairman, 5 Nos. 2022 Toyota Camry Le For 75,000,000.00 - 0.0% 75,000,000.00				-	-			
022000800100 - BORNO STATE INTERNAL REVENUE SEPurchase Of 5 Nos. Of Hp Spectre 14-Ef0013 X360 12Th Gen Core 17 2Tbssd 16Gbram 13.5" 3K2K Touch, Back 8,000,000.00 910,000.00 910,000.00 11.4% 7,090,000.00				-	-			
	022000800100 - BORNO STATE INTERNAL REVENUE S	Purchase Of 5 Nos. Of Hp Spectre 14-Ef0013 X360 12Th Gen Core I7 2Tbssd 16Gbram 13.5" 3K2K Touch, Back	8,000,000.00	910,000.00	910,000.00	11.4%	7,090,000.00	

		v v
	ance (against ginal Budget)	HOPE-GOV Tagging
022000800100 - BORNO STATE INTERNAL REVENUE SEPurchase Of Hp Deskjet Plus 4120 All-In-One Printer For All Area Offices Bama, Ngala, Biu, Monguno, Bolori, 5,000,000.00 405,000.00 8.1%	4,595,000.00	
022000800100 - BORNO STATE INTERNAL REVENUE SEPurchase Of 1 Nos. Sharp Ar 6031N A3 All-In-One Desktop Photocopier for Borno State Internal Revenue Serv 2,000,000.00 - 0.0%	2,000,000.00	
022000800100 - BORNO STATE INTERNAL REVENUE SEPurchase Of 100 Nos HP Scanners For All Area Offices Bama, Ngala, Biu, Monguno, Bolori, Custom, Askra/Uba 9,500,000.00 - 0.0%	9,500,000.00	
022000800100 - BORNO STATE INTERNAL REVENUE SEPurchase Of 5 Nos. 150 Kva Generating Set For Area Offices At Bama, Ngala, Biu, Monguno, Bolori, Custom, A 25,000,000.00 - 0.0%	25,000,000.00	
022000800100 - BORNO STATE INTERNAL REVENUE SEConstruction Of Office Buildings, Executive Floor At Maiduguri Head Quarter, Monguno, Biu, Askira Uba Model 45,000,000.00 - 0.0%	45,000,000.00	
022000800100 - BORNO STATE INTERNAL REVENUE SEConstruction Of Servers, Internet Subscription, Softwares, Lan Connections And Access Points for Borno State 45,000,000.00 - 0.0%	45,000,000.00	
022000800100 - BORNO STATE INTERNAL REVENUE SERehabilitation Of Area Offices At Bama, Bulumku, Custom And Bolori wards. 25,000,000.00 - 0.0%	25,000,000.00	
022000800100 - BORNO STATE INTERNAL REVENUE SELandscaping and Drainages for five model revenue office across three zones 5,500,000.00 - 0.0%	5,500,000.00	
022000800100 - BORNO STATE INTERNAL REVENUE SEPurchase Of 15 Nos. of Executive Tables And 15 Nos. of Executive Swivel Chairs And 30 Nos. of Visitors chairs 5,000,000.00 - 0.0%	5,000,000.00	
D222200100100 - INVESTRY OF TRADE, INVESTMENT AConstruction Of Hotel Buildings In Damboa, Uba, Gwoza, Baga & Bama Lgas 5,500,000,000.00 900,030,361.25 900,030,361.25	4,599,969,638.75	└── ┤───
202200100100 - MINISTRY OF TRADE, INVESTMENT AConstruction of Bulumkutu Monday Market II and 1No of state Hotels at Bama, Banki, Baga and Benishek LGA 708,000,000 - 0.0%	708,000,000.00	
102220010010 - MINISTRY OF TRADE, INVESTMENT ADevelopment Of Tourist Centres: Long Procurement Securing & Construction Of New Amusement Park in MMC 200,000,000.00 - 0.00%	200,000,000.00	⊢───
022200100100 - MINISTRY OF TRADE, INVESTMENT A Rehabilitation of Maiduguri International Hotel and others infrastructures. 8,000,000,000.00 - 0.0% 022200100100 - MINISTRY OF TRADE, INVESTMENT A Market Feasibility Study on the effect of Commodity Price in Borno State, to conduct a study to Identify Untap 50,000,000.00 - 0.0%	8,000,000,000.00 50,000,000.00	
02220010000 - MINISTRY OF TRADE, INVESTMENT Almonitoring and Evaluation of ongoing Projects in the State	21,000,000.00	
022220100100 - MINISTRY OF TRADE, INVESTMENT APproach of office furnitures (6 Nos Executive Chairs And 4 NosTables, 7 Nos of Visitors Chairs for Ministry of 21,000,000.00 0.0%	21,000,000.00	
02220100100 - BORNO STATE INVESTMENT PROMOTI Acquisition of land to Investment to promote PPP	269,000,000.00	
22220100100 - BORNO STATE INVESTMENT PROMOT Purchase Of 1 No. Toyota Corolla Le 2003 Model for Investment 180,000.000 0.0%	180,000,000.00	
022201000100 - BORNO STATE INVESTMENT PROMOT Purchase Of Office Furnitures, Electomics And Room Wears For 10 Presidential Suites Rooms, Furnitures, Elec 15,000,000.00 - 0.0%	15,000,000.00	
022201000100 - BORNO STATE INVESTMENT PROMOT Purchase Of 5 Nos. Hp Laptop 15 - Intel Pentium - 1Tb Hard Drive - 8Gb Ram - Windows 10 - 10Th Gen-Silver 5,000,000.00 - 0.0%	5,000,000.00	
022201000100 - BORNO STATE INVESTMENT PROMOT Purchase Of 3 Nos. Laserjet Mfp M236D For Investment 3,000,000.00 - 0.0%	3,000,000.00	
022201000100 - BORNO STATE INVESTMENT PROMOT Purchase Of 2 Nos. Sharp Monochrome Ar-7024 Photocopier For Investment 3,000,000.00 - 0.0%	3,000,000.00	
022201000100 - BORNO STATE INVESTMENT PROMOT Purchase Of 1 Nos. (250 Kva) Power Generating Set. For Investment 44,000,000.00 - 0.0%	44,000,000.00	
022201000100 - BORNO STATE INVESTMENT PROMOT Construction Of Office Building At Njimtilo for Investment 225,000,000.00 0.0%	225,000,000.00	
022201000100 - BORNO STATE INVESTMENT PROMOT Construction Of Ict Center for Investment 10,000,000.00 0.0%	10,000,000.00	
022201000100 - BORNO STATE INVESTMENT PROMOT Training Of 10Nos. Of staff for PPP Within Mmc & Jere LGA. 5,000,000.00 - 0.0%	5,000,000.00	
202201800100 - BORNO INVESTMENT COMPANY LTD Purchase Of 1 No. Toyota Corolla Le 2003 Model for Borno Investment Company LTD. 12,465,000.00 - 0.0%	12,465,000.00	└──
ID22210800100 - BORNO INVESTMENT COMPANY LTD Purchase Of 10 Units of houses from disposal of houses for Borno Investment Company LTD 58,000,000.00 - - 0.0% D22210800100 - BORNO INVESTMENT COMPANY LTD Functional Company LTD 58,000,000.00 - - 0.0%	58,000,000.00	┝──┤───
022201800100 - BORNO INVESTMENT COMPANY LTD Purchase Of Shares & Investments From Glaxo 1,000,000 , Mtn 25,6279 , Zenith 1,500,000 , Uba 5,000,000 , 50,000,000 - - 0.0% 022201800100 - BORNO INVESTMENT COMPANY LTD Purchase Of Shores & Investments From Glaxo 1,000,000 , Mtn 25,6279 , Zenith 1,500,000 , Uba 5,000,000 , 50,000,000 , 50,000,000 , 0.0%	50,000,000.00 1,530,000.00	──┤───
U222100/U00 - BORNO INVESTMENT LD Purchase Of 3Nos. Ho Latops And 2Nos. Desktop Computer for Borno Investment Company LTD 90(00.00) 0.0%	900,000.00	├───┼───
02221000100 - BORNO INVESTMENT COMPANY LTD Fractises of sites. The Lapudes and actions. Deskude not ongany LTD 900,000.00 0.0%	105,000.00	
02221280100 - BORNO INVESTMENT COMPANY LTD Capacity building of staff to the PPP directorate across the state. 10,000,000.00 0.0%	10,000,000.00	
02220510100 - BORNO STATE MINING COMPANY LIM/PURCHASE/ACQUISITION OF LAND (MINING ACTIVITIES) 500,000.00 0.0%	500,000,000.00	
022205100100 - BORNO STATE MINING COMPANY LIM Purchase Of 1No. Of Toyota 2020 Hilux For MINING COMPANY 45,000,000.00 - 0.0%	45,000,000.00	
022205100100 - BORNO STATE MINING COMPANY LIM Purchase Of Various Executive Tables And Excutive Chairs For MINING COMPANY 25,000,000.00 - 0.0%	25,000,000.00	
022205100100 - BORNO STATE MINING COMPANY LIM Purchase Of 3 Hp pro 88 Desktop Computers And 2 Hp pavillion core i5 Laptops For MINING COMPANY 10,000,000 - 0.0%	10,000,000.00	
022205100100 - BORNO STATE MINING COMPANY LIM Purchase Of 3 Hp MX400 Printers For MINING COMPANY 5,000,000.00 - 0.0%	5,000,000.00	
022205100100 - BORNO STATE MINING COMPANY LIM Purchase Of 2 Sharp MD200 Photocopying Machines For MINING COMPANY 7,500,000.00 - 0.0%	7,500,000.00	
022205100100 - BORNO STATE MINING COMPANY LIM Upgrading Of Re-Cycling Plant For MINING COMPANY 15,000,000.00 - 0.0%	15,000,000.00	
022205100100 - BORNO STATE MINING COMPANY LIM Purchase Of Kord 64, Gto and Hot Large Binding For MINING COMPANY 100,000,000.00 - 0.0%	100,000,000.00	
022205100100 - BORNO STATE MINING COMPANY LIM/Purchases Of (3) Surveying Tripods.4 Story Poles.1000 Measuring Tape.1000 Surveyor'S Brush Axes.2000 Land 100,000,000 - 0.0%	100,000,000.00	└──┤ ──
1022205100100 - BORNO STATE MINING COMPANY LIMIPurchase Of 10Nos. of Cartons Of Agrochemicals For Mining Company 10,000,000.00 - 0.0% 022205100100 - BORNO STATE MINING COMPANY LIMIPurchase Of Shares & Investments From other for Mining Company 100,000,000.00 - 0.0%	10,000,000.00	──
022205100100 - BORNO STATE MINING COMPANY LIM Purchase Of Shares & Investments From other for Mining Company 100,000,000.00 - 0.0% 022205100100 - BORNO STATE MINING COMPANY LIM Erosion & Flood Control for Mining Company main campus 25,000,000.00 - 0.0%	100,000,000.00 25,000,000.00	┥──┤───
02220510100 - BORNO STATE MINING COMPANY Lingteest And Development is carried out to improve quality control and to provide effective service delivery 25,000,000.00 - 0 - 0.0%	25,000,000.00	├──├ ──
02220510100 - BORNO STATE MINING COMPANY Lingteeston into Data of important and protection and to protectic derivery 2,000,000.00 - 0.0.0%	7,500,000.00	
D22205100100 - BORNO STATE MINING COMPANY LIN Monitoring OF Projects And Supervisions for training company used and projects and supervisions for training company used and supervisions for training	25,000,000.00	
022205200100 - BORNO STATE HOTELS Purchase Of 2 Toyota COROLLA LE For Borno State Hotels. 35.000.000.00 0.0%	35,000,000.00	
022205200100 - BORNO STATE HOTELS Purchase Of 5 Nos. Hp Laptop 15 - Intel Pentium - 1Tb Hard Drive - 8Gb Ram - Windows 10 - 10Th Gen-Silver 5,000,000.00 - 0.0%	5,000,000.00	
022205200100 - BORNO STATE HOTELS Purchase Of 1 Nos. (250 Kva) Power Generating Set For Borno State Hotels. 10,000,000.00 - 0.0%	10,000,000.00	
022205200100 - BORNO STATE HOTELS Provision Of Infrastructure For Borno State Hotels. 130,000,000.00 - 0.0%	130,000,000.00	
022205400100 - BORNO MONDAY MARKET COMPANY LComputer Software / Internet, Installation of Internet Facilities . 6,000,000.00 - 0.0%	6,000,000.00	
022205400200 - BORNO KANO MOTOR PARK AND MAR Purchase Of office furnitures (6 Nos Executive Chairs And 4 NosTables, 7 Nos of Visitors Chairs, 2 Nos skyrun 5,000,000.00 - 0.0%	5,000,000.00	
022205400200 - BORNO KANO MOTOR PARK AND MARPurchase Of Computer Printers (3 Nos Of Hp Laser 107A) for Kano Motor Park and Market 1,000,000.00 - 0.0%	1,000,000.00	
022205400200 - BORNO KANO MOTOR PARK AND MARPurchase Of Photocopying Machines (One Hp Officejet Pro 9020) for Kano Motor Park and Market 1,000,000.00 - 0.0%	1,000,000.00	
022205400200 - BORNO KANO MOTOR PARK AND MARPurchase Of Fire Fighting Equipment(Dry Chemical Powder - Dcp - Trolley Fire Ex. 50 Kg And Caution Triangle 1,000,000.00 - 0.0%	1,000,000.00	└──
022205400200 - BORNO KANO MOTOR PARK AND MARIMonitoring And Evaluation is to evaluation the level of perfomance projects of Kano Motor Park and Market 100,000.00 - 0.0%	100,000.00	⊢−−−
022205400200 - BORNO KANO MOTOR PARK AND MARPurchase Of 2Nos. Hp Laptops And 1Nos. Desktop Computer of Kano Motor Park and Market 1,000,000.00 - 0.0%	1,000,000.00 5,000,000.00	⊢──┤───
U22205400100 - BORNO KAND MOLTOK PARK AND MARPURCIASE OF 10 KM GENERATING SC NAMO MORTO PARK AND MARPURCIASE OF 10 KM GENERATING SC NAMO MORTOR PARK AND MARPURCIASE OF NAMO MORTOR PARK AN	5,000,000.00	├──┼──
U2220500100 - BORNO TALEDADONI IN ERVANTIONAL RETROUTION OF DITAPLIATED INTERNATIONAL RETROUTION OF 0 0.0%	4,000,000.00	<u> </u>
02220570100 - BORNO STATE PLASTIC COMPANY (Befurchase of Industrial Equipment (Ganty Camera & Forking) for Borno state Plastic Company 5,000,000.00 0.0%	5,000,000.00	
02220570100 - BORNO STATE PLASTIC COMPANY (Befurchase of Industrial Edupriment containty rate data company 5,000,000.00 - 0.00%	2,000,000.00	
	5,000,000.00	
022205700100 - BORNO STATE PLASTIC COMPANY (BdPurchase Of Chemicals & Others (Polymer Materials, Pp-Infection, Pvc Resin, Assorted Master Batches & Fillers 5,000,000.00 - 0.0%		
022205700100 - BORNO STATE PLASTIC COMPANY (BQConstruction Of Office Building At Niimtilo Factory (Office & Canteen) 2,000,000.00 - 0.0%	2,000,000.00	
	2,000,000.00 2,000,000.00	├── ├──
022205700100 - BORNO STATE PLASTIC COMPANY (BC Construction Of Office Building At Nimitilo Factory (Office & Canteen) 2,000,000.00 - 0.0% 022205700100 - BORNO STATE PLASTIC COMPANY (BC Provision Of Infrastructure (Art Gallery, R&D Equipment & Display Centres) for Borno state Plastic Company 2,000,000.00 - 0.0% 022205700100 - BORNO STATE PLASTIC COMPANY (BC Provision Of Infrastructure (Art Gallery, R&D Equipment & Display Centres) for Borno state Plastic Company 2,000,000.00 - 0.0% 02205050100 - BORNO STATE WIRE AND NAIL COMPARY COMPANY (BC Provision Of Infrastructure Chairs, 3 Nos Tables, And ZNos of Binatone Standing Fans for Borno Wire and N 1,000,000.00 - 0.0%		
022205700100 - BORNO STATE PLASTIC COMPANY (BdConstruction Of Office Building At Njimtilo Factory (Office & Canteen) 2,000,000.00 - 0.0% 022205700100 - BORNO STATE PLASTIC COMPANY (BdProvision Of Infrastructure (Art Gallery, R&D Equipment & Display Centres) for Borno state Plastic Company 2,000,000.00 - 0.0%	2,000,000.00	

					0/ Deuferman Marsha		• •	
Administrative Code and Description	Project Description	2025 Original Budget	2025 Q1 Performance	2025 Performance Year to Date (Q1)	% Performance Year to Date against 2025 Original Budget	Balance (against Original Budget)	HOPE-GOV Tagging	
022206000100 - BORNO STATE NEITAL NIGERIA LIMI	TPurchase Of 1 No 500 Kva Mikano for Neital Nigeria Limited	2,000,000.00	-	-	0.0%	2,000,000.00		
	T Purchase Of Chemical N8.0 M Processing To Crust, N10.0 Processing To Finishing And 35,000 Sheep Skin (One	6,000,000.00	-	-	0.0%	6,000,000.00		
022206100100 - BORNO STATE SUPPLY COMPANY (B		1,000,000.00		-	0.0%	1,000,000.00		
	O Purchase Of Petroleum Product 1 Pms for Borno Supply Company	2,000,000.00		-	0.0%	2,000,000.00		
	OConstruction Of 3 Nos of Mega Filling Station, One In Each Of The (3) Senatorial Zone	1,000,000.00	-	-	0.0%	1,000,000.00	<u> </u>	
	RPurchase Of 1 No.Toyota Hilux, 15 Nos. Golf Wagon for the Ministry of Transport and Energy RPurchase Of 1000Nos Of keke To Borno Express Transport Corporation.	100,000,000.00 200,000,000.00	-	-	0.0%	100,000,000.00 200,000,000.00		
	RPurchase Of 6 Nos, 14 Seater Buses For Intra-City Service To Borno Express Transport Corporation	1,000,000,000.00		928,358,000.00	92.8%	71,642,000.00		
022900100100 - MINISTRY OF TRANSPORT AND ENE	R Purchase Of 10No Sets Of Executive tables and chairs for the Ministry of Transport and Energy	20,000,000.00	-	-	0.0%	20,000,000.00		
	R Purchase Of 5Nos Of Laptop, And 4No Sets Of Desktop Computers for the Ministry of Transport and Energy	2,000,000.00	-	-	0.0%	2,000,000.00		
	R Purchase Of 4 Nos Hp mw314 Printers for the Ministry of Transport and Energy	2,000,000.00	-	-	0.0%	2,000,000.00		
022900100100 - MINISTRY OF TRANSPORT AND ENE	R Purchase Of 2 Nos Multi-Purpose sharp m360 Machines for the Ministry of Transport and Energy	4,000,000.00		-	0.0%	4,000,000.00		
022900100100 - MINISTRY OF TRANSPORT AND ENE	R Purchase Of 2 Nos. (250 Kva) Power Generating Set for the Ministry of Transport and Energy	40,000,000.00	3,368,000.00	3,368,000.00	8.4%	36,632,000.00		
	R Purchase Of 10Nos of Fire Extinguisher For Office And Workshop Uses for the Ministry of Transport and Energ	3,000,000.00	-	-	0.0%	3,000,000.00		
022900100100 - MINISTRY OF TRANSPORT AND ENE		2,000,000,000.00		-	0.0%	2,000,000,000.00	<u> </u>	
	R construction/provision of street light in MMC and JERE LGA	1,000,000,000.00		220,011,227.07	22.0%	779,988,772.93	<u> </u>	
	R Rehabilitation Of Electricity Within Mmc, Jere, Konduga, Mafa, Bayo, Shani & Biu Township. R Inter-State Visitations For Transport Development for the Ministry of Transport and Energy	200,000,000.00	184,557,500.00	184,557,500.00	92.3% 0.0%	<u>15,442,500.00</u> 10,000,000.00	<u>+ − </u>	
022900100100 - MINISTRY OF TRANSPORT AND ENE	R Monitoring Of Projects And Supervisions f for the Ministry of Transport and Energy	<u>10,000,000.00</u> 10,000,000.00	-	-	0.0%	10,000,000.00		
	R Celebration Of Fasting Period, Eidul Fitr And Eidul Kabir Incentives for the Ministry of Transport and Energy	10,000,000.00		-	0.0%	10,000,000.00	<u> </u>	
022900100100 - MINISTRY OF TRANSPORT AND ENE		5,000,000.00	-	-	0.0%	5,000,000.00		
022900100100 - MINISTRY OF TRANSPORT AND ENE		2,000,000,000.00	504,500,000.00	504,500,000.00	25.2%	1,495,500,000.00		
022900100100 - MINISTRY OF TRANSPORT AND ENE	R construction/provision of Electricity in magumeri Iga	1,000,000,000.00	1,120,467,908.00	1,120,467,908.00	112.0%	- 120,467,908.00		
022900100100 - MINISTRY OF TRANSPORT AND ENE		1,000,000,000.00		-	0.0%	1,000,000,000.00		
	Purchase Of 14 Hummer Buses for Borno Express Transport	700,000,000.00		-	0.0%	700,000,000.00		
	(Purchase Of 2 Nos. Wheel Balancing & Tyre Changer, 1 No. Honing Machine, 1 No. Complete Crane Machine,	50,000,000.00		12,320,000.00	24.6%	37,680,000.00		
	Construction Of 1 Block of Additional Office Building At Maiduguri Headquarters.	100,000,000.00		-	0.0%	100,000,000.00		
	Rehabilitation Of 6 Flats of Staff Residential Housing. Purchase Of 12 Nos. Tricycle For Partrol Within Maiduguri Metro Polis LGA.	40,000,000.00 17,500,000.00		-	0.0%	40,000,000.00 17,500,000.00	<u> </u>	
	Purchase Of 5 Nos. Hp Laptop 15 - Intel Core I3 - 1Tb Hard Drive - 8Gb Ram - Touchscreen - 10Th Gen - Free	5,512,000.00			0.0%	5,512,000.00		
	Purchase Of 3 Nos. Hp A4 M4555 Mfp, Laserjet Printer for Borno State Traffic Management Agency	1,378,000.00		-	0.0%	1,378,000.00		
	Purchase Of 2 Nos. Sharp Digital Photocopier Mx 260N for Borno State Traffic Management Agency	1,378,000.00		-	0.0%	1,378,000.00		
	Purchase Of 300 Nos. Hand Security Scanners for Borno State Traffic Management Agency	1,378,000.00		-	0.0%	1,378,000.00		
022905500100 - BORNO STATE TRAFFIC MANAGEMEN	Purchase Of 3 Nos. Of Weight Bridge Machines for Borno State Traffic Management Agency	100,000,000.00	-	-	0.0%	100,000,000.00		
	Construction Of Head Quarter Office In Maiduguri for Borno State Traffic Management Agency	26,445,000.00		-	0.0%	26,445,000.00		
	Construction Of Weigthbrifge In Maiduguri for Borno State Traffic Management Agency	166,938,000.00		-	0.0%	166,938,000.00		
	I Procurement Of 3 Nos Of Toyata Hilux And 2 Nos Peugeot 406 for Rural Electrification Board.	87,500,000.00	-	-	0.0%	87,500,000.00		
	Il Procurement Of 10 Nos. of Sets Of Executives Chairs And 10 Nos of ExecutivesTables for Rural Electrification E	8,750,000.00		-	0.0%	8,750,000.00	<u>↓ </u>	
	Il Procurement Of 4 Nos Of Dell Latitude 7480 - Intel Core I7 for Rural Electrification Board.	5,000,000.00		-	0.0%	5,000,000.00 3,750,000.00	<u> </u>	
	I Procurement Of 4 Nos Of Hp Colour Laserjet Pro Mfp M479Fnw Printer for Rural Electrification Board. Procurement Of 3 Nos Of Sharp Ar 6031N Desktop Photocopier for Rural Electrification Board.	3,750,000.00 2,000,000.00	-	-	0.0%	2,000,000.00		
	I Provision Of Electricity:- Itd/Tdn To Ajiri, Nguwam Mafa, Chul & Tampul Uba/Askira, Mmc To Monguno Via Ga	1,473,231,000.00		-	0.0%	1,473,231,000.00		
	Il Rehabilitation / Repairs - Electricity Borno Central (Mafa, Dikwa, Konduga, Bama & Dalori Town), & Northen	2,000,000,000.00		167,009,250.00	8.4%	1,832,990,750.00		
	I Research on street lights development per 3 senatorial zones	3,000,000.00		-	0.0%	3,000,000.00		
022905700100 - BORNO STATE RURAL ELECTRIFICAT	I Monitoring on project completion per 3 senatorial zones.	50,000,000.00		-	0.0%	50,000,000.00		
023400100100 - MINISTRY OF WORKS AND HOUSING	Purchase Of 3 Nos Of Safar Chair, 14 Nos Of Visitors Executive Chairs, 2 Nos Of Table 1.8M, 3 Nos Of Fridge, 2	40,000,000.00		-	0.0%	40,000,000.00		
	Purchase Of 5 Nos Of Hp Laptops, Public Address System And Projector for the ministry of works and housing	20,000,000.00		-	0.0%	20,000,000.00		
	Purchase Of 2 Nos Of M130A, 1 Nos M479 Pro Printers And Cartridges for the ministry of works and housing	7,000,000.00		-	0.0%	7,000,000.00		
	Purchase Of Hp Laserjet Enterprise Mfp M830Z for the ministry of works and housing	10,000,000.00	-	-	0.0%	10,000,000.00	<u> </u>	
	Procurement Of 6Nos 500 Kva Generator for use at the state secretariat.	250,000,000.00 300,000,000.00		-	0.0%	250,000,000.00 300,000,000.00		
	Purchase Of Roller 18 Tons, Payloader 966 G, Trailers 28Cm3, Tipping Trialers, Low Bed 60 Tons, Batching F Purchase Of Buildozer Ds 32, Motor Grader 140G, Excavator 330B, Soil Compactor, Asphalt Roller And Pneum	3,000,000,000.00		3,524,668,593.78	117.5%	- 524,668,593.78	<u>├ </u>	
023400100100 - MINISTRY OF WORKS AND HOUSING		100,000,000.00			0.0%	100,000,000.00		
023400100100 - MINISTRY OF WORKS AND HOUSING		1,000,000,000.00		817,039,495.74	81.7%	182,960,504.26		
023400100100 - MINISTRY OF WORKS AND HOUSING		2,000,000,000.00		-	0.0%	2,000,000,000.00		
023400100100 - MINISTRY OF WORKS AND HOUSING	Construction of Road From bypass to galtimari Overlying Road at barrack in jere Lga	5,000,000,000.00	13,930,248,107.17	13,930,248,107.17	278.6%	- 8,930,248,107.17		
023400100100 - MINISTRY OF WORKS AND HOUSING	Construction/Installation Of 6 Km Streetlights On Road Mogoramtito State University, Installation Of 3.7 Km S	300,000,000.00		351,190,000.00	117.1%	- 51,190,000.00		
023400100100 - MINISTRY OF WORKS AND HOUSING		250,000,000.00		-	0.0%	250,000,000.00		
	Rehabilitation of Roads from Maiduguri - Damboa Road. And Township Road in mmc Lga.	1,000,000,000.00		686,760,310.30	68.7%	313,239,689.70		
	Repairs of Industrial Park before njimtilo estate in jere Iga.	1,000,000,000.00		995,142,401.81	99.5%	4,857,598.19		
	Monitoring And Evaluation of ongoing Projects to the completion and implementation of all projects in the Sta	25,000,000.00		-	0.0%	25,000,000.00		
	Construction Of Bridge at molai to university of maidiguri in mmc Iga	2,000,000,000.00		-	0.0%	2,000,000,000.00		
023400100100 - MINISTRY OF WORKS AND HOUSING 023400100100 - MINISTRY OF WORKS AND HOUSING		300,000,000.00 5,000,000,000.00		-	0.0%	300,000,000.00 5,000,000,000.00		
023400100100 - MINISTRY OF WORKS AND HOUSING		5,000,000,000.00		-	0.0%	5,000,000,000.00		
023400100100 - MINISTRY OF WORKS AND HOUSING		4,000,000,000.00		-	0.0%	4,000,000,000.00		
	Construction Of Flyover Bridge at post office in jere Iga	6,000,000,000.00		-	0.0%	6,000,000,000.00		
023400100100 - MINISTRY OF WORKS AND HOUSING	Completion Of Flyover Bridge westend in mmc Iga	4,000,000,000.00	-	-	0.0%	4,000,000,000.00		
	Acquisition Of 2 plots of Land in M.M.C and Jere L.G.As each of the State	30,000,000.00		-	0.0%	30,000,000.00		
023400400100 - BORNO STATE ROAD MAINTENANCE	APurchase Of 11 Nos Of Tipping Trucks for Borno Road Maintenace Agency.	2,000,000,000.00	1,702,500,000.00	1,702,500,000.00	85.1%	297,500,000.00		

•

						• •
Administrative Code and Description Project Description	2025 Original Budget	2025 Q1 Performance	2025 Performance Year to Date (Q1)	% Performance Year to Date against 2025 Original Budget	Balance (against Original Budget)	HOPE-GOV Tagging
023400400100 - BORNO STATE ROAD MAINTENANCE Purchase Of office furnitures (6 Nos Executive Chairs And 4 NosTables, 7 Nos of Visitors Chairs, 1 No of Samsu	7,000,000.00	-	-	0.0%	7,000,000.00	
023400400100 - BORNO STATE ROAD MAINTENANCE A Purchase Of Computers (4 Nos Of Hp Notebook 15 Intel Core I5 - 16Gb Ram- 1Tb Hdd) for Borno Road Maint	4,000,000.00		-	0.0%	4,000,000.00	
023400400100 - BORNO STATE ROAD MAINTENANCE A Purchase Of Computer Printers (4 Nos Of Hp Officejet Pro 9013 All-In-One Printer Prepaid) for Borno Road Ma			-	0.0%	2,000,000.00	·
023400400100 - BORNO STATE ROAD MAINTENANCE APurchase Of Photocopying Machines (Sharp Monochrome Ar-6020V Photocopier) for Borno Road Maintenace A			-	0.0%	2,000,000.00	
023400400100 - BORNO STATE ROAD MAINTENANCE APurchases Of Surveying Equipment (Theodolite Northwest Instrument Ntso3 Total Station) for Borno Road Ma		-	-	0.0%	10,000,000.00	<u> </u>
023400400100 - BORNO STATE ROAD MAINTENANCE A Purchase Of Heavy Duty Plants & Machineries (One Asphalt Paver And Logistics) for Borno Road Maintenace A			-	0.0%	1,000,000,000.00	r
023400400100 - BORNO STATE ROAD MAINTENANCE APurchase Of 1 No of Power Generating Set (500kVA Maikano Model) for Borno Road Maintenace Agency. 023400400100 - BORNO STATE ROAD MAINTENANCE AProvision Of Road & Drains At Waka College Of Education Biu Iga	25,000,000.00 5,079,247,000.00		811,010,050.00	0.0% 16.0%	<u>25,000,000.00</u> 4,268,236,950.00	
023400400100 - BORNO STATE ROAD MAINTENANCE APROVISION OF ROAD & CONTRACT A WARA CONTREPORT DURING THE ROAD MAINTENANCE AREAD STORE OF CONTRACT AND A CONTRACT A	3,956,188,000.00		2.600.172.800.00	65.7%	1,356,015,200.00	
023400400100 - BORNO STATE ROAD MAINTENANCE Aneparis of road from vacour to State Orace within this Ega	10,000,000.00	-	2,000,172,000.00	0.0%	10,000,000.00	
23400400100 - BORNO STATE ROAD MAINTENANCE # Purchase Of 1 No.Toyota Hilux for Borno Road Maintenace Agency.	20,000,000.00	-	-	0.0%	20,000,000.00	1
023400700100 - BORNO STATE HOUSING CORPORATI(Acquisition Of Land for reconstruction of Houses across the state.	5,000,000.00		-	0.0%	5,000,000.00	
023400700100 - BORNO STATE HOUSING CORPORATIC Purchase Of 2Nos. of Vans/Publicity for Borno State Housing Coorperation.	5,000,000.00	-	-	0.0%	5,000,000.00	
023400700100 - BORNO STATE HOUSING CORPORATIO Purchase Of 10Nos. of Executive Tables And 20Nos. of Executive Chairs for Borno State Housing Coorperation		-	-	0.0%	2,000,000.00	
023400700100 - BORNO STATE HOUSING CORPORATIQPurchase Of 6Nos. of Hp Printer Computers for Borno State Housing Coorperation.	5,000,000.00	-	-	0.0%	5,000,000.00	
023400700100 - BORNO STATE HOUSING CORPORATIQ Purchase Of 6Nos. of Hp Desktop Computers And 5Nos. of Hp Laptops for Borno State Housing Coorperation.	2,000,000.00	-	-	0.0%	2,000,000.00	
023400700100 - BORNO STATE HOUSING CORPORATIO Purchase Of 2Nos. of Sharp Photocopying Machines for Borno State Housing Coorperation.	2,000,000.00	-	-	0.0%	2,000,000.00	
023400700100 - BORNO STATE HOUSING CORPORATIOProvision of shops across 1000, 777, 505 estate and Ibrahim taiwo estate with the state.	279,000,000.00	-		0.0%	279,000,000.00	-
023800100100 - MINISTRY OF BUDGET AND PLANNINGPurchase Of SNos. of Hp Desktop Computers And SNos. of Hp Laptops For Budget	50,000,000.00	-	-	0.0%	50,000,000.00	· · · · ·
023800100100 - MINISTRY OF BUDGET AND PLANNINGPurchase Of 3Nos. of Laser Jet Hp Printers For Budget	10,000,000.00	-	-	0.0%	10,000,000.00	<u> </u>
023800100100 - MINISTRY OF BUDGET AND PLANNINGPurchase Of 2Nos. of Sharp Photocopying Machines For Budget 023800100100 - MINISTRY OF BUDGET AND PLANNINGResearch on upgrading the budgetary processes and implemetation processes.	20,000,000.00	-	-	0.0%	20,000,000.00	
023800100100 - MINISTRY OF BUDGET AND PLANNINGKessearch on upgrading the budgetary processes and implementation processes. 023800100100 - MINISTRY OF BUDGET AND PLANNINGKequisition of budgetary software	200,000,000.00	-	-	0.0%	200.000.000.00	
023800100100 - MINISTRY OF BUDGET AND FLAINING AUGUSTUM OF DUDGETARY Software 023800100100 - MINISTRY OF BUDGET AND PLANNING The Budget Department Carry Out Monitoring And Evaluation Of Projects To Ascertain The Level Of Execution		-		0.0%	600,000,000.00	r
02380010010 - MINISTRY OF BUDGET AND PLANNINGLOGISTICS SUPPORT & WELFARE INTERVENTION TO 27 L.G.OF THE STATE	250,000,000.00			0.0%	250,000,000.00	·
0238001000 - MINISTRY OF BUDGET AND PLANNINGProvision of Human Health support and nutrition in M.N.C	250,000,000.00	-	-	0.0%	250,000,000.00	· · · · ·
023800100100 - MINISTRY OF BUDGET AND PLANNING/Purchase Of ISNos, of Executive Tables And 20Nos, of Executive Chairs for Budget	35,000,000.00	-	-	0.0%	35,000,000.00	i
23800100100 - MINISTRY OF BUDGET AND PLANNINGPurchase Of 6 Nos Hp Scanjet Pro 3000 54 Sheet-Feed Scanner for Budget	10,000,000,00	-	-	0.0%	10,000,000.00	
023800100100 - MINISTRY OF BUDGET AND PLANNING Rehabilitation of office building for Budget and statistics	100,000,000.00	-	-	0.0%	100,000,000.00	· · · · · · · · · · · · · · · · · · ·
023800200100 - BORNO STATE BUREAU OF STATISTIC Purchase Of 1 Nos. of Executive Chairs, Tables, Aircondtioner And Standing Fans for State Bureau of Statistics		-	-	0.0%	500,000.00	
023800200100 - BORNO STATE BUREAU OF STATISTIC Purchase Of 1 Nos. Hp Laptops And 5 Nos. Desktop Computer for State Bureau of Statistics.	1,000,000.00	-	-	0.0%	1,000,000.00	
123800200100 - BORNO STATE BUREAU OF STATISTIQPurchase Of 1 Nos. Computer Printers for State Bureau of Statistics.	1,000,000.00	-	-	0.0%	1,000,000.00	
023800200100 - BORNO STATE BUREAU OF STATISTIC Purchase Of 5 Nos. of sharp Ar 6031N A3 All-In-One Desktop Photocopier for State Bureau of Statistics.	1,000,000.00	-	-	0.0%	1,000,000.00	
023800200100 - BORNO STATE BUREAU OF STATISTIC Purchase Of 1 Nos Hp Scanjet Pro 3000 S4 Sheet-Feed Scanner for State Bureau of Statistics.	1,000,000.00		-	0.0%	1,000,000.00	
023800200100 - BORNO STATE BUREAU OF STATISTIC Purchase Of 10 Kva Generating Set for State Bureau of Statistics.	1,000,000.00	-	-	0.0%	1,000,000.00	
023800200100 - BORNO STATE BUREAU OF STATISTIC Purchase Of 50 Nos. of Surveying machine for collation of data for State Bureau of Statistics.	20,000,000.00	-	-	0.0%	20,000,000.00	
023800200100 - BORNO STATE BUREAU OF STATISTIC Research on total number of staff nominal roll data across the state.	120,000,000.00	-		0.0%	120,000,000.00	r
123800200100 - BORNO STATE BUREAU OF STATISTIC Acquisition Of Database Software for State Bureau of Statistics.	1,000,000.00	-	-	0.0%	1,000,000.00 1,000,000.00	r
023800200100 - BORNO STATE BUREAU OF STATISTIC Monitoring on project within Hawul, Askira and Bama LGAs and evaluation of statistical data across the state 025200100100 - MINISTRY OF WATER RESOURCES Purchase Of 10No Sets Of Executive Chairs, Tables And Carbinates for Ministry of Water Resources	25,500,000.00	-	-	0.0%	25,500,000.00	
22200100100 - MINISTRY OF WATER RESOURCES Purchase Of 10 No Sets of Executive Charles, hadres and carolinates for ministry of water Resources 22200100100 - MINISTRY OF WATER RESOURCES Purchase Of 10 No SO FM 15-Notebook Intel Core I7-105100 for Ministry of Water Resources	15,500,000.00	142.000.00	142,000.00	0.0%	15,358,000.00	
2220010100 - MINISTRY OF WATER RESOURCES Purchase of 4 Nos Of Hp Colour Lasarjet Pro M287df for Ministry of Water Resources	2,000,000.00	-	142,000.00	0.0%	2,000,000.00	
2520010100 - MINISTRY OF WATER RESOURCES Purchase Of 4 Nos Of Sharp Ar5731 Photocopier for Ministry of Water Resources	8,550,000.00		-	0.0%	8,550,000.00	· · · · · ·
052001000 - MINISTRY OF WATER RESOURCES Purchase Of One Cat 3512 1275Kva And Cat 3512 1000Kva for Ministry of Water Resources	100,000,000.00	-		0.0%	100,000,000.00	
225200100100 - MINISTRY OF WATER RESOURCES Purchase Of 2 Nos Weir Multi - Stage Pump Vs Electric Titan II Motor 337Kw, 2 Nos Weir Double Intake High I	826,550,000.00	-	-	0.0%	826,550,000.00	
025200100100 - MINISTRY OF WATER RESOURCES Purchase Of 32,850 Bags Of Alum , 10,950 Bags Of Lime, 2,190 Bags Of Chlorine, 365 Bags Of Amonuem Sul	3,200,000,000.00	-	-	0.0%	3,200,000,000.00	
025200100100 - MINISTRY OF WATER RESOURCES Rehabilitation Of Head Quarters, Assisstant Works Supretendent School (Aws) Airport Road Maiduguri, Mmc L	1,000,000,000.00	99,342,240.00	99,342,240.00	9.9%	900,657,760.00	
025200100100 - MINISTRY OF WATER RESOURCES Repairs of 20Nos of Boreholes for the ministry of water resources	511,900,000.00	126,933,793.78	126,933,793.78	24.8%	384,966,206.22	
025200100100 - MINISTRY OF WATER RESOURCES Repairs of office building for the ministry of water resources	10,000,000.00	409,000.00	409,000.00	4.1%	9,591,000.00	
025200100100 - MINISTRY OF WATER RESOURCES Survey On Pipe Retuculation And Geo Physical Survey	20,000,000.00	-	-	0.0%	20,000,000.00	
025200100100 - MINISTRY OF WATER RESOURCES Research And Development-Water Resources study, water data collection and water reource related topic collection and water reource reource related topic collection and water reource related topic c	15,000,000.00	-	-	0.0%	15,000,000.00	
025200100100 - MINISTRY OF WATER RESOURCES Monitoring Of On-Going Projects Across State	65,000,000.00		-	0.0%	65,000,000.00	<u> </u>
205210300100 - BORNO STATE RURAL WATER SUPPL/Purchase and installation Of 800 Unit of solar-powered pumps, & accessories and Drilling Rig Parts.	445,000,000.00		13,126,685.97	2.9%	431,873,314.03	
025210300100 - BORNO STATE RURAL WATER SUPPLYConstruction of Boreholes, overhead tanks and pipe network provided by (PEWASH) across 27 local Govt and 025210300100 - BORNO STATE RURAL WATER SUPPLYUpgrading of Boreholes and Solar powered Facilities at Askira/Uba, Shani K/Kusar, Bayo Hawul Chibok, Reha		64,423,399.14 22,679,046.30	64,423,399.14 22,679,046.30	2.4% 3.5%	2,570,576,600.86 627,320,953.70	r
2221030010 - BORNO STATE RURAL WATER SUPPLIV/Research And Development-Water Resources study, water data collection and water reource related topic co		22,679,046.30	22,679,046.30	0.0%	30,000,000.00	·
2221030010 • BORNO STATE RURAL WATER SUPPLYEffective Monitoring and evaluation of Construction sites and Borehole inspection/project activities.	50,000,000.00	747,139.89	747,139.89	1.5%	49,252,860.11	·
22210300100 - BORNO STATE RURAL WATER SUPPLY[Building capacity of personnel in Health, Education and Livelihood of government activities.	70,000,000.00		60,330,023.44	86.2%	9,669,976.56	i — —
2221030100 - BORNO STATE RURAL WATE SUPPLYImplement The Resettlement of IDPs camps and Provide Provide Psycho-Social Support To Affected	50,000,000.00		-	0.0%	50,000,000.00	· · · · · ·
22500100 - MINISTRY OF RECONSTRUCTION, REHPurchase/Acquisition Of (4000Sqkm) Land In Maiduquri	200,000,000.00	-	-	0.0%	200,000,000.00	
25500100100 - MINISTRY OF RECONSTRUCTION, REHPurchase Of (5) Nos of Toyota Hilux 2020 For Ministry of RRR	35,000,000.00	-		0.0%	35,000,000.00	
225600100100 - MINISTRY OF RECONSTRUCTION, REH Purchase Of 10Nos of Executive Tables and 5Nos of Chairs Within The Ministry of RRR	15,000,000.00	-	-	0.0%	15,000,000.00	
125600100100 - MINISTRY OF RECONSTRUCTION, REHPurchase of (10)Nos of Hp Laptops 13inch Within The Ministry of RRR	10,000,000.00	-	-	0.0%	10,000,000.00	
025600100100 - MINISTRY OF RECONSTRUCTION, REH Purchase Of (2) Nos of Printers M428Dw Hp Within The Ministry of RRR	3,000,000.00	-	-	0.0%	3,000,000.00	
125600100100 - MINISTRY OF RECONSTRUCTION, REHPurchase OF (2)Nos of Sr-6031N Sharp Photocopying Machine for the Ministry of RRR	3,000,000.00	-	-	0.0%	3,000,000.00	
125600100100 - MINISTRY OF RECONSTRUCTION, REH Purchase Of (5)No of Heavy Trucks for the Ministry of RRR	350,000,000.00	-	-	0.0%	350,000,000.00	
125600100100 - MINISTRY OF RECONSTRUCTION, REHConstruction Of Nigeria Arabic College Ngala At Ngala LGA.	1,073,000,000.00	-	-	0.0%	1,073,000,000.00	
225600100100 - MINISTRY OF RECONSTRUCTION, REH Reconstruction of 6 Two Bedroom Staff Quarters In The 2 Tertiary Institutions (In Bama LGA), Reconstruction		-	-	0.0%	388,000,000.00	<u> </u>
125500100100 - MINISTRY OF RECONSTRUCTION, REH Reconstruction Of 40 Nos. Two Bedroom Flats For Urban And Rural Housing Based On Traditionally & Environ		-	-	0.0%	6,878,000,000.00	
125600100100 - MINISTRY OF RECONSTRUCTION, REH Reconstruction Of 3 Primary Health Care Centres 1 Each In Any Of The 21 Severely Affected LGAs/Improvement	260,000,000.00	-	-	0.0%	260,000,000.00	

v

_							• •
Administrative Code and Description	Project Description	2025 Original Budget	2025 Q1 Performance	2025 Performance Year to Date (Q1)	% Performance Year to Date against 2025 Original Budget	Balance (against Original Budget)	HOPE-GOV Tagging
025600100100 - MINISTRY OF RECONSTRUCTION, RE	Reconstruction Of 3 Seniors Secondary Schools, 1 Each In The 21 Severely Affected LGAs, Reconstruction Of 6	782,800,000.00	-	-	0.0%	782,800,000.00	
	Construction of General Infrastructures, Rural Roads Networks, Energy Facilities, Drainage, and Housing acros	4,000,000,000.00	2,814,614,196.52	2,814,614,196.52	70.4%	1,185,385,803.48	
	Construction Of 2 blocks of 12-compartment shops each, 2 block of 15 units of market stalls each, 1 motor pa	100,000,000.00	-	-	0.0%	100,000,000.00	
	Provision Of Security Observation Towers, Communication Gadgets, Scanners & Provide StateFor ICT And Dat	60,000,000.00	-	-	0.0%	60,000,000.00	
	Repairs/Rehabilitation Of Government Estate Vacated By IDPs Namely Bakasi, Teachers Village Estate and Da	750,000,000.00	-	-	0.0%	750,000,000.00	
025600100100 - MINISTRY OF RECONSTRUCTION, REF	Repairs/Rehabilitation Of 9 Boreholes, 1 Each In 9 Severely Affected LGAs.	25,000,000.00	-	-	0.0%	25,000,000.00	
025600100100 - MINISTRY OF RECONSTRUCTION, REF	Rehabilitation Of 3 VSACS, 1 Each In 3 Most Severely Affected LGAs	25,000,000.00	-	-	0.0%	25,000,000.00	
	Rehabilitation Of 2 Agricultural Stores 1 Each In Northern And Southern Districts Of The State	100,000,000.00	-	-	0.0%	100,000,000.00	
	Repairs/Rehabilitation Of LGAs Offices (Secretariat, Lodges, Courts across the state.	100,000,000.00	-	-	0.0%	100,000,000.00	
	Rehabilitation Of 5 Market Stalls (Stalls, Shops, Market Gates, Etc) In Any Of The 21 Severely Affected LGAs	50,000,000.00	-	-	0.0%	50,000,000.00	
	Joint Monitoring Visits (JMV) To Partners Supported Projects, Monitoring Of Infrastructure Projects; Housing 8	35,000,000.00	-	-	0.0%	35,000,000.00	
	Welfare Intervention & Logistics Support to vunerable people across the state.	500,000,000.00	-	-	0.0%	500,000,000.00	
	Implement The Resettlement Of IDPs Of Abadam & Kukawa LGA, Provide Training Provide Psycho-Social Sup	4,900,000,000.00	449,201,961.70	449,201,961.70	9.2%	4,450,798,038.30	
	Train 1,000 Returnees On Cooperative Society Formation And Village Savings And Loans Association, Support	700,000,000.00	-	-	0.0%	700,000,000.00	
026500100100 - MINISTRY OF LIVESTOCK AND FISHE		500,000,000.00	-	-	0.0%	500,000,000.00	
026500100100 - MINISTRY OF LIVESTOCK AND FISHE		700,000,000.00	-	-	0.0%	700,000,000.00	
	Constructions of silge bunkers in the three RUGA and the 10 Federal constituencies	2,000,000,000.00	-	-	0.0%	2,000,000,000.00	
	Livestock development hubs in 10 Federal Contituencies of Borno State	1,000,000,000.00	85,240,650.00	85,240,650.00	8.5% 0.0%	914,759,350.00	
026500200100 - BORNO STATE LIVESTOCK MANAGEM 026500200100 - BORNO STATE LIVESTOCK MANAGEM		400,000,000.00	-	-	0.0%	400,000,000.00	
	I constructions of silge bunkers in the three RUGA and the 10 Federal constituencies	500,000,000.00 1,500,000,000.00	-	-	0.0%	500,000,000.00 1,500,000,000.00	
	Livestock development hubs in 10 Federal Contituencies of Borno State	1,303,000,000.00	-	-	0.0%	1,303,000,000.00	
	Rehabilitation Of Magistrate Courts & High Court Halls	20,000,000.00	-	-	0.0%	20,000,000.00	+ <u> </u>
	Rehabilitation / Repairs - Libraries For Sharia Court of Appeal.	1,900,000.00	-	-	0.0%	1,900,000.00	<u>├──</u>
	Rehabilitation / Repairs Of Sharia Court Of Appeal Complex Which Included Hon. Kadis Chambers & Other Off	1,500,000.00	-	-	0.0%	1,500,000.00	
032600100100 - MINISTRY OF JUSTICE	Purchase Of (2)Nos of Golf Car For The Ministry of Justice	100,000,000.00	-	-	0.0%	100,000,000.00	
032600100100 - MINISTRY OF JUSTICE	Purchase Of 2Nos of Executive Chair And 2No of Tables Within The Ministry of justice	1,000,000.00	-	-	0.0%	1,000,000.00	
032600100100 - MINISTRY OF JUSTICE	Purchase Of 10Nos of Hp Laptops For The Ministry of Justice	5,000,000.00	-	-	0.0%	5,000,000.00	
032600100100 - MINISTRY OF JUSTICE	Purchase Of (10)No of Xr 320E Hp Printer For The Ministry of Justice	2,000,000.00	-	-	0.0%	2,000,000.00	
032600100100 - MINISTRY OF JUSTICE	Purchase Of 3No of Mx200D Sharp Photocopy Machine For The Ministry of Justice	1,000,000.00	-	-	0.0%	1,000,000.00	
032600100100 - MINISTRY OF JUSTICE	Purchase Of 3No of Sharp P100 Scanners For The Ministry of Justice	1,000,000.00	-	-	0.0%	1,000,000.00	
032600100100 - MINISTRY OF JUSTICE	Purchase Of (2)No of Solar panel P22-6 16 Kw - 20 Kw Within The Ministry of Justice	210,000,000.00	-	-	0.0%	210,000,000.00	
032600100100 - MINISTRY OF JUSTICE	Construction Of Office building for judicial in Mmc Iga.	1,300,000,000.00	9,472,000.00	9,472,000.00	0.7%	1,290,528,000.00	
032600100100 - MINISTRY OF JUSTICE	Provision Of New Libraries For Judicial Officers At High Court of Justice Maiduguri.	200,000,000.00	173,941,401.05	173,941,401.05	87.0%	26,058,598.95	
032600100100 - MINISTRY OF JUSTICE	Rehabilitation of Office Building Within the Ministry of Justice.	5,000,000.00	-	-	0.0%	5,000,000.00	
032600100100 - MINISTRY OF JUSTICE	Development on Primary Social Research, Research Reviews And Managing Commissioned External Research	2,000,000.00	-	-	0.0%	2,000,000.00	
032600100100 - MINISTRY OF JUSTICE	Purchase Of 5No of Relevant Software For The Ministry of Justice	5,000,000.00	-	-	0.0%	5,000,000.00	
032600100100 - MINISTRY OF JUSTICE	Specialized GBV Courts/Judges, prosecution of GBV cases and legal aid service for GBV with others across the	5,000,000.00	-	-	0.0%	5,000,000.00	
	Purchase Of 1 No of Golf Car for Prerogrative of Mercy.	1,500,000.00	-	-	0.0%	1,500,000.00	
	Purchase Of 6 Nos of office chairs and 4 Nos of office tables for Prerogrative of Mercy.	1,000,000.00	-	-	0.0%	1,000,000.00	
	Purchase Of 2 Nos Hp Laptops for Prerogrative of Mercy.	300,000.00	-	-	0.0%	300,000.00	
	Purchase Of 1 No of Sharp Max M200D Printer for Prerogrative of Mercy.	300,000.00	-	-	0.0%	300,000.00	
	Purchase Of 1 No Xz100 Hp Photocopying Machines for Prerogrative of Mercy.	300,000.00	-	-	0.0%	300,000.00	
	Purchase of 50 Nos Office Furnitures to higher islamic school	2,000,000.00	-	-	0.0%	2,000,000.00	
	Purchase of 320 Classroom Furnitures to higher islamic school	1,400,000.00	-	-	0.0%	1,400,000.00	
051400100100 - MINISTRY OF WOMEN AFFAIRS AND	Purchase Of 10Nos. of Various Teaching And Learning Equipment For Orphanage Homes In Maiduguri Metrop	5,250,000.00	-	-	0.0%	5,250,000.00	
US1400100100 - MINISTRY OF WOMEN AFFAIRS AND	Purchase Of 10Nos. of Tailoring Machine And Other Equipment to Empower Women And Youth acrossThe Sta	12,600,000.00	-	-	0.0%	12,600,000.00	
US1400100100 - MINISTRY OF WOMEN AFFAIRS AND	Rehabilitation of 10No of Health Clinic in Maiduguri Metropolitan Council and Jere LGAs.	10,000,000.00	-	-	0.0%	10,000,000.00	
US1400100100 - MINISTRY OF WOMEN AFFAIRS AND	Repairs Of 5No of Tents And Other Recreational Facilities At Orphange Homes Maiduguri Metropolitan Council	22,050,000.00	-	-	0.0%	22,050,000.00	
	Repairs Of Offices building Within The Ministry of Women Affairs and Social Development.	26,000,000.00	-	-	0.0%	26,000,000.00	
051400100100 - MINISTRY OF WOMEN AFFAIRS AND	Logistics Support In Carrying Out Day To Day Activities within Maiduguri Metropolitan Council and Jere LGA.	<u>11,000,000.00</u> 480,000,000.00	- 250,000,000.00	- 250,000,000.00		11,000,000.00 230,000,000.00	
	Livelihood Support During Eid And Christmas Celebrations For Less Privileged Individuals Across The 27 L.G.A Livelihood Support For Repentant Boko Haram (Disarmament, Demobilization and Reintegration (DDR) and V	7,468,000,000.00	249,478,350.00	249,478,350.00	52.1% 3.3%	7,218,521,650.00	
	Construction of new women development center at jere Iga.		249,478,330.00	249,478,330.00	0.0%		
	Purchase Of 35Nos of Various Office Executive tables and chairs Within for The Ministry of Education, science, T	<u>100,000,000.00</u> 40,800,000.00	-	-	0.0%	100,000,000.00 40,800,000.00	
	Procurement 3Nos of Hp Laptops For for The Ministry of Education, science, Technology and innovation.	2,249,000.00	-		0.0%	2,249,000.00	
	Purchase Of 2No of Hp M100 Printer Within for The Ministry of Education, science, Technology and innovation.	1,124,000.00			0.0%	1,124,000.00	++-
	Purchase Of 1No of Sharp Max M200D Printer for The Ministry of Education, science, Technology and Innovation	2,249,000.00	-	-	0.0%	2,249,000.00	<u>├ </u>
	Purchase Of 4No of Scanjet Pro 2000 Within for The Ministry of Education, science, Technology and Innovation.	2,121,000.00	-	-	0.0%	2,121,000.00	
	Purchase Of Various Cooking Materials Across The 27 L.G.As for The Ministry of Education, science, Technology	5,250,000.00	-	-	0.0%	5,250,000.00	
	Purchase Of 10No of Various Teaching And Learning Equipment Across The Various Schools In The State	148,657,000.00	-	-	0.0%	148,657,000.00	
	Purchase Of Library Books & Equipment Across The 27 L.G.As	11,135,000.00	-	-	0.0%	11,135,000.00	
	Purchase Of Various Sporting Equipment Across The 27 L.G.As	30,838,000.00	-	-	0.0%	30,838,000.00	
	Purchase Of Recreational Facilities Across The 27 L.G.As	10,605,000.00	-	-	0.0%	10,605,000.00	
	Purchase Of 25No of Chairs And 35No of Tables For Government Secondary Schools Across The 27 L.G.As Of T	205,000,000.00	-	-	0.0%	205,000,000.00	
051700100100 - MINISTRY OF EDUCATION, SCIENCE.			i	-	0.0%		
		137,783,000.00	-	-		12/./02.000.00	
051700100100 - MINISTRY OF EDUCATION, SCIENCE,	Construction Of Office Building In Government Secondary Schools Across (3) Senatorial District Of The State	<u>137,783,000.00</u> 850,000,000.00	-	-	0.0%	137,783,000.00 850,000,000.00	
051700100100 - MINISTRY OF EDUCATION, SCIENCE, 051700100100 - MINISTRY OF EDUCATION, SCIENCE,	Construction Of Office Building In Government Secondary Schools Across (3) Senatorial District Of The State	137,783,000.00 850,000,000.00 1,500,000,000.00		-		850,000,000.00 1,500,000,000.00	
051700100100 - MINISTRY OF EDUCATION, SCIENCE, 051700100100 - MINISTRY OF EDUCATION, SCIENCE, 051700100100 - MINISTRY OF EDUCATION, SCIENCE,	Construction Of Office Building In Government Secondary Schools Across (3) Senatorial District Of The State Construction of Residential Quarters In Dikwa LGA	850,000,000.00		-	0.0%	850,000,000.00	

Budget Implementation Report - 2025 Quarter 1

-							v v
Administrative Code and Description	Project Description	2025 Original Budget	2025 Q1 Performance	2025 Performance Year to Date (Q1)	% Performance Year to Date against 2025 Original Budget	Balance (against Original Budget)	HOPE-GOV Tagging
051700100100 - MINISTRY OF EDUCATION, SCIENC	E, Provision Of Infrastructure in NGANZAI LGA	800,000,000.00	-	-	0.0%	800,000,000.00	
	F, Provisions Of Gaming and sporting Facilities across Schools in 27 LGAs of the State	32,130,000.00		-	0.0%	32,130,000.00	
	E, Rehabilitation of 25No of Public Schools in 3 Senatorial District Of The State.	1,000,000,000.00		151,374,320.00	15.1%	848,625,680.00	
	E, Rehabilitation Of Office Buildings In Government Secondary Schools Across 3 Senatorial District Of The State	75,000,000.00		-	0.0%	75,000,000.00	
	E, Repairs Of ICT Facilities In Government Secondary Schools In Jere and Maiduguri.	126,000,000.00		-	0.0%	126,000,000.00	
	E, Planting Of Trees In Schools In Central And Northern Borno	21,000,000.00		-	0.0%	21,000,000.00	
	E, Research And Development is carried out to improve quality control and to provide effective service delivery i	32,130,000.00		-	0.0%	32,130,000.00	
	E, Monitoring And Evaluation 3 Senatorial District Of The State	182,130,000.00		-	0.0%	182,130,000.00	
	E, Acquisition educational softwares to improve learning in schools in Maiduguri for The Ministry of Education, sci E, Provision Of Scholarship To National And International Students for The Ministry of Education, science, Technol	14,847,000.00 2,600,000,000.00		127,154,407.43	0.0% 4.9%	14,847,000.00 2,472,845,592.57	
	E, Provision of food and nutrition within mmc and jere schools for ministry of education, science, technology and			127,134,407.43	0.0%	22,050,000.00	
	E, Provision of ICT Facilities In Government Secondary Schools In Jere and Maiduguri.	164,260,000.00		22,546,978.76	13.7%	141,713,021.24	
051700100100 - MINISTRY OF EDUCATION, SCIENC		350,000,000.00		-	0.0%	350,000,000.00	
051700100100 - MINISTRY OF EDUCATION, SCIENC		300,000,000.00		-	0.0%	300,000,000.00	
	E, Construction of Mega Public Secondary Schools Mafa LGA	2,000,000,000.00		1,135,283,434.87	56.8%	864,716,565.13	
	E, Construction of Mega Public Secondary Schools Konduga LGA	2,000,000,000.00		-	0.0%	2,000,000,000.00	
	E, Construction of Mega Public Secondary Schools Gubio LGA	1,923,685,000.00		-	0.0%	1,923,685,000.00	
051700100100 - MINISTRY OF EDUCATION, SCIENC	E, Provision Of Infrastructure in Marte LGA	700,000,000.00	-	-	0.0%	700,000,000.00	
051700100100 - MINISTRY OF EDUCATION, SCIENC	E, Provision Of Infrastructure in Bama LGA	500,000,000.00	-	-	0.0%	500,000,000.00	
	DUPurchase Of 200 Nos Office chairs and tables for the secondary schools within mmc and jere.	588,350,000.00		-	0.0%	588,350,000.00	
	DUPurchase of 30 Nos HP 500G ROM Laptop Computers for 27 LGAs on Educational Management information sys	26,407,000.00		-	0.0%	26,407,000.00	
	DUPurchase of 30 Nos HP Llaser jet Computer Printers and HP scanners for 27 LGAs Educational Management In	5,854,000.00		-	0.0%	5,854,000.00	
	DUPurchase Of 27 Nos Sharp Photocopying Machines for 27 LGAs educational management information system	5,749,000.00		-	0.0%	5,749,000.00	
	DUPurchase Of 27 Nos HP Scanners for 27 LGAs EMIS and other offices	6,851,000.00		-	0.0%	6,851,000.00	
	DUPurchase of Learning Aid Equipment eg white boards and audio-visual aids across the state	462,500,000.00		-	0.0%	462,500,000.00	
	DUPurchase of E-Library kits and Equipment to various school across the state	95,484,000.00		-	0.0%	95,484,000.00	
	DUPurchase Of Sporting kits and other game equipment for various schools across the state DUPurchase of Recreational Facilities to 50 selected schools across the state	10,762,000.00 16,012,000.00		-	0.0%	10,762,000.00 16,012,000.00	
	DUPurchase of two-seater pupils Furniture and teachers tables to schools across the state	1,155,016,000.00		-	0.0%	1,155,016,000.00	
	DUProvision of Water and sanitation facilities to 30 selected schools across the state	165,125,000.00		-	0.0%	165,125,000.00	
	DUConstruction of blocks of classrooms storey in Gwoza LGA	1,315,260,000.00		-	0.0%	1,315,260,000.00	
	DUConstruction of Libraries to selected schools across 3 senetorial zone in the state	132,050,000.00		-	0.0%	132,050,000.00	
	DUProvision of Lawn tennis, badmington, voleyball etc to selected schools across the state	171,150,000.00		-	0.0%	171,150,000.00	
	DUProvision of poultry kits and other farm tools for schools across the state	66,675,000.00		-	0.0%	66,675,000.00	
	DUConstruction of flat building 15-blocks of 30 classroom with office and store across the state	2,364,185,000.00		5,121,093.52	0.2%	2,359,063,906.48	
051700300100 - BORNO STATE UNIVERSAL BASIC EI	DUConstruction of Ict Infrastructure I 4 LGA in each of the 3 senatorial zones	32,340,000.00	-	-	0.0%	32,340,000.00	
	DURenovation of blocks of classroom and staff quarters in ASKIRA UBA LGA	1,404,510,000.00		47,833,509.60	3.4%	1,356,676,490.40	
	DURoutine monitoring of schools projects in MMC LGA	95,150,000.00		8,532,900.00	9.0%	86,617,100.00	
	DUTranning and retrainnig of 1,000 teachers and 500 Education Managers across the state.	250,050,000.00		30,354,576.97	12.1%	219,695,423.03	
	DUConstruction of blocks of classrooms storey IN ABADAM LGA	1,315,260,000.00		-	0.0%	1,315,260,000.00	
	DU Construction of blocks of classrooms storey IN MAFA LGA	1,315,260,000.00		-	0.0%	1,315,260,000.00	
051700800100 - BORNO STATE LIBRARY BOARD	Purchase Of Library 30 Nos of chairs and reading tables for Borno State Library Board	5,000,000.00		-	0.0%	5,000,000.00	
051700800100 - BORNO STATE LIBRARY BOARD 051700800100 - BORNO STATE LIBRARY BOARD	Purchase Of Library Books for Borno State Library Board. Rehabilitation Of Administration Office At Headquarters Maiduquri, Repair Of Monguno, Gwoza, Konduga and	5,000,000.00		-	0.0%	5,000,000.00 10,000,000.00	
	IT Purchase Of Office Furnitures And Fittings for the Borno State Agency for Mass Literacy.	8,000,000.00		-	0.0%	8,000,000.00	
	IT Purchase of once i unitaries and intelligible rule bond state Agency for Mass Literacy.	4,000,000.00		-	0.0%	4,000,000.00	
	IT Purchase Of 4 Nos. HP Hp Smart Tank 516 printer for Borno State Agency for Mass Literacy.	4,000,000.00		-	0.0%	4,000,000.00	
	III Purchase of Phose miniposition rank stoppinger for borno state Agency for those Electedy.	2,000,000.00		-	0.0%	2,000,000.00	
	IT Purchase of canteen and Kitchen Equipment for the Borno State Agency for Mass Literacy.	1,000,000,00		-	0.0%	1,000,000.00	
	IT Purchase Of Teaching and Learning Aid Equipment for the Borno State Agency for Mass Literacy.	4,000,000.00		-	0.0%	4,000,000.00	
051701000100 - BORNO STATE AGENCY FOR MASS L	IT Purchase Of Library Books & Equipment for the Borno State Agency for Mass Literacy.	3,000,000.00	-	-	0.0%	3,000,000.00	
051701000100 - BORNO STATE AGENCY FOR MASS L	IT Purchase Of 10No of Chairs And 10No of Tables for the Borno State Agency for Mass Literacy.	4,000,000.00	-	-	0.0%	4,000,000.00	
	IT Provision Of Water Overhead tanks, piping, and Drilling of Boreholes at the Borno State Agency for Mass Liter	2,000,000.00		-	0.0%	2,000,000.00	
	IT Construction of New Blocks of Classes at The Borno State Agency for Mass Literacy.	2,000,000.00		-	0.0%	2,000,000.00	
	IT Construction of Library and Provision Of Books at Borno State Agency for Mass Literacy.	2,000,000.00		-	0.0%	2,000,000.00	
	IT Renovation of Classes At The Borno State Agency for Mass Literacy.	3,000,000.00		-	0.0%	3,000,000.00	
	IT Rehabilitation of Offices at the Borno State Agency for Mass Literacy.	4,000,000.00		-	0.0%	4,000,000.00	<u> </u>
	IT Monitoring and Evaluation of Road Projects, Supervision of Project Execution, Conduct Inspections on damage	7,000,000.00		-	0.0%	7,000,000.00	├──└──
	IN Procurement Of 3Nos. Of Executive Tables And 3Nos. Of Executive Chairs To Daima Makinta Kururi School At IN Procurement Of 2No. Of Hp Laptop To Nomadic Education Board.	1,200,000.00		-	0.0%	1,200,000.00	├───
	N Procurement Of 2No. Of Hp Laptop To Nomadic Education Board.	1,200,000.00		-	0.0%	1,200,000.00	├──│
		8,000,000.00		-	0.0%	8,000,000.00	 -
	SProcurement Of 3Nos. Of Executive Tables and Excutive Chairs To The Teaching Service Reard			-	0.0%	2,000,000.00	<u> </u>
	LS Procurement Of 3Nos. Of Executive Tables And Excutive Chairs To The Teaching Service Board.		-				
051705400100 - BORNO STATE SECONDARY SCHOO	LS Procurement Of 2Nos. Of Hp Laptops To The Teaching Service Board.	2,000,000.00		-			
051705400100 - BORNO STATE SECONDARY SCHOO 051705400100 - BORNO STATE SECONDARY SCHOO	LS Procurement Of 2Nos. Of Hp Laptops To The Teaching Service Board. LS Procurement Of 1Nos. Of Hp Printers To The Teaching Service Board.		-		0.0%	1,000,000.00	
051705400100 - BORNO STATE SECONDARY SCHOO 051705400100 - BORNO STATE SECONDARY SCHOO 051705400100 - BORNO STATE SECONDARY SCHOO	LSProcurement Of 2Nos. Of Hp Laptops To The Teaching Service Board. LSProcurement Of 1Nos. Of Hp Printers To The Teaching Service Board. LSProcurement Of 2Nos. Of Sharp Photocopying Machines To The Teaching Service Board.	2,000,000.00 1,000,000.00		-	0.0%	1,000,000.00	
051705400100 - BORNO STATE SECONDARY SCHOO 051705400100 - BORNO STATE SECONDARY SCHOO 051705400100 - BORNO STATE SECONDARY SCHOO 051705400100 - BORNO STATE SECONDARY SCHOO	LS Procurement Of 2Nos. Of Hp Laptops To The Teaching Service Board. LS Procurement Of 1Nos. Of Hp Printers To The Teaching Service Board. LS Procurement Of 2Nos. Of Sharp Photocopying Machines To The Teaching Service Board. LS Construction Of Offices In The Teaching Service Board.	2,000,000.00 1,000,000.00 1,000,000.00	-	-	0.0% 0.0%	1,000,000.00 1,000,000.00	
051705400100 - BORNO STATE SECONDARY SCHOO 051705400100 - BORNO STATE SECONDARY SCHOO	LSProcurement Of 2Nos. Of Hp Laptops To The Teaching Service Board. LSProcurement Of 1Nos. Of Hp Printers To The Teaching Service Board. LSProcurement Of 2Nos. Of Sharp Photocopying Machines To The Teaching Service Board.	2,000,000.00 1,000,000.00 1,000,000.00 100,000,000.00		-	0.0% 0.0% 0.0%	1,000,000.00 1,000,000.00 100,000,000.00	
051705400100 - BORNO STATE SECONDARY SCHOO 051705400100 - BORNO STATE SECONDARY SCHOO	LS Procurement Of 2Nos. Of Hp Laptops To The Teaching Service Board. LS Procurement Of 1Nos. Of Hp Printers To The Teaching Service Board. LS Procurement Of 2Nos. Of Sharp Photocopying Machines To The Teaching Service Board. LS Construction Of Offices In The Teaching Service Board. SRehabilitation Of 1 block of Office In The Teaching Service Board.	2,000,000.00 1,000,000.00 1,000,000.00 100,000,000.00 70,400,000.00		-	0.0% 0.0% 0.0% 0.0%	1,000,000.00 1,000,000.00 100,000,000.00 70,400,000.00	

•

_					% Performance Year to		• •
Administrative Code and Description	Project Description	2025 Original Budget	2025 Q1 Performance	2025 Performance Year to Date (Q1)	Date against 2025 Original Budget	Balance (against Original Budget)	HOPE-GOV Tagging
	1 EL Procurement Of 2Nos. Of Executive Tables And Executive Chairs for The El-Kanemi College.	5,500,000.00	-	-	0.0%	5,500,000.00	
	1 EL Procurement Of 2Nos. Of Hp Pavillion core i7 Laptops for The El-Kanemi College. 1 EL Procurement Of 2Nos. Of Hp MD200 Printers for The El-Kanemi College.	5,500,000.00	-	-	0.0%	5,500,000.00	
	A EL Procurement Of ZNos. Of Sharp XM310 Photocopying Machines for The El-Kanemi College.	5,500,000.00	-		0.0%	5,500,000.00	<u>├──</u> ┤──┤
	1 EL Procurement Of Teaching And Learning Aid Equipments for The El-Kanemi College.	10,500,000.00	-	-	0.0%	10,500,000.00	
	1 EL Construction Of 2 Blocks Of Hostels In The El-Kanemi College Bama LGA.	360,000,000.00	-	-	0.0%	360,000,000.00	
	1 EL Construction Of Libraries In The El-Kanemi College Bama LGA.	15,500,000.00	-	-	0.0%	15,500,000.00	
	1 EL Provision Of Tables Tennies And Other Sporting Facilities for The Students In The El-Kanemi College Bama LC 1 EL Construction Of Examination Hall In The El-Kanemi College Bama.	5,500,000.00 816,000,000.00	-	-	0.0%	<u>5,500,000.00</u> 816,000,000.00	├── │
	A ELCONSTRUCTION OF Examination Halls In The El-Kanemi College Barna.	5,500,000.00	-	-	0.0%	5,500,000.00	
	1 EL Rehabilitation Of 4Nos. Of Boreholes for Umar Ibn Ibrahim El-Kanemi College.	5,500,000.00	-	-	0.0%	5,500,000.00	
	1 EL Rehabilitation Of Clinic for Umar Ibn Ibrahim El-Kanemi College.	5,600,000.00	-	-	0.0%	5,600,000.00	
	1 EL Rehabilitation Of Classes, Rooms And Libraries for Umar Ibn Ibrahim El-Kanemi College.	15,500,000.00	-	-	0.0%	15,500,000.00	
	4 EL Rehabilitation Of Ict Center for Umar Ibn Ibrahim El-Kanemi College. 4 EL Research On Various Development For Secured And Conducive Learning Facilities for Umar Ibn Ibrahim El-Kar	5,500,000.00	-	-	0.0%	5,500,000.00	↓ ↓ ↓ ↓
	4 EL Research On Various Development for Secured and Conducive Learning Facilities for Umar 10h 10ranim El-Kal 4 EL Monitoring And Supervision Of Student'S Within Bama LGA.	5,500,000.00 10,500,000.00	-	-	0.0%	5,500,000.00 10,500,000.00	├ ──
051705500100 - BORNO STATE SIR KASHIM IBRAH	IM Procurement Of 50Nos. Of Executive Tables And Excutive Chairs To The State University admin block	200,000,000.00	-	-	0.0%	200,000,000.00	
	IM Procurement of health and medical equipment To The State University admin block	250,000,000.00	-	-	0.0%	250,000,000.00	
	IM Procurement Of Material, Teaching And Learning Aid Equipment To The Student At The State University.	100,000,000.00	-	-	0.0%	100,000,000.00	
	IM Procurement Of Books & Equipment To The Student At The State University	100,000,000.00	-	-	0.0%	100,000,000.00	
	IM Construction Of Office At The Senate Building In The State University	250,000,000.00	-	-	0.0%	250,000,000.00	├ ──
	IM (Construction Of Ict Center To The State University. IM (Human Capital Development & Scholarships for Borno State University.	100,000,000.00 500,000,000.00	-	-	0.0%	100,000,000.00 500,000,000.00	<u> </u>
051705600100 - BORNO STATE SIR KASHIM IBRAH		250,000,000.00	-	-	0.0%	250,000,000.00	
	IM Construction of staff quarters at medical college	200,000,000.00	-	-	0.0%	200,000,000.00	
051705600100 - BORNO STATE SIR KASHIM IBRAH	IM Construction of laboratory facilities in the BOSU	150,000,000.00	-	-	0.0%	150,000,000.00	
051705600100 - BORNO STATE SIR KASHIM IBRAH		100,000,000.00	-	-	0.0%	100,000,000.00	
051705600100 - BORNO STATE SIR KASHIM IBRAH	IM (Construction of students hotels IM (Landscaping and beautification of main campus, medical college and faculty of engineering	1,000,000,000.00 100,000,000.00	359,156,484.12	359,156,484.12	35.9% 0.0%	640,843,515.88 100,000,000.00	+
051705600100 - BORNO STATE SIR KASHIM IBRAH 051705600100 - BORNO STATE SIR KASHIM IBRAH		50,000,000.00	6,954,200.00	6,954,200.00	13.9%	43,045,800.00	<u>├──</u> ┤──┤
051705600100 - BORNO STATE SIR KASHIM IBRAH	IM Repairs Of Office At The Senate Building In The State University	100,000,000.00	-	-	0.0%	100,000,000.00	
051705700100 - BORNO STATE SCHOLARSHIPS BO	MRCProcurment Of 1Nos. Of Hp pavillion core i3 Laptop For The Chairman Scholarship Board.	2,500,000.00	-	-	0.0%	2,500,000.00	
	ARE Procurment Of 1Nos. Of HP mx606 Printers For The Chairman Scholarship Board.	1,000,000.00	-	-	0.0%	1,000,000.00	
	ARC Procurment Of 1Nos. Of Sharp zk700 Photocoying Machine For The Chairman Scholarship Board.	1,000,000.00	-	-	0.0%	1,000,000.00	↓
	IARE Research On Foreign Scholarship To The Develoment Of The State. IARE Scholarships Award for Local And Foreign studies to Borno State Indigene.	10,000,000.00 9,367,665,000.00	239,706,284.59	- 239,706,284.59	0.0% 2.6%	<u>10,000,000.00</u> 9,127,958,715.41	<u> </u>
051705700100 - BORNO STATE SCHOLARSHIPS BO	O CCPurchase Of (5) Nos of Toyota Hilux 2020 For Information Management	360,000,000.00	- 239,700,204.39	-	0.0%	360,000,000.00	
	CCPurchase Of 20Nos. of Executive Tables And 20Nos. of Executive Chairs For Information Management	36,581,000.00	-	-	0.0%	36,581,000.00	
051705800100 - BORNO STATE INFORMATION AND	CCPurchase Of 7Nos. of Hp Desktop Computers And 7Nos. of Hp Laptops For Information Management	110,000,000.00	-	-	0.0%	110,000,000.00	
051705800100 - BORNO STATE INFORMATION AND	OCCPurchase Of 5Nos. of Hp Printers For Information Management	3,000,000.00	-	-	0.0%	3,000,000.00	L
051705800100 - BORNO STATE INFORMATION AND	0 CCPurchase Of 5Nos. of Sharp Photocopying Machines For Information Management 0 CCPurchase Of 2 Shredding Machines For Information Management	8,200,000.00 500,000.00	-	-	0.0%	8,200,000.00 500,000.00	<u>+ </u>
051705800100 - BORNO STATE INFORMATION AND 051705800100 - BORNO STATE INFORMATION AND	CQPurchase Of 2 Shredding Machines For Information Management	500,000.00	-		0.0%	500,000.00	t
051705800100 - BORNO STATE INFORMATION AND	D CC Construction of ICT Infrastructures For Internet Services For Information Management	2,455,000,000.00	-	-	0.0%	2,455,000,000.00	
051705900100 - BORNO STATE ABBA ASHIGAR CO	LLE Purchase Of 2Nos. of Refurbished Toyota Bus For The Abba Ashigar College of Education Konduga	10,000,000.00	-	-	0.0%	10,000,000.00	
	LLE Purchase Of 20Nos. of Executive Tables And 20Nos. of Executive Chairs For The Abba Ashigar College of Educ	7,500,000.00	-	-	0.0%	7,500,000.00	
	LLE Purchase Of 7Nos. of Hp Desktop Computers And 7Nos. of Hp Laptops For The Abba Ashigar College of Educa	5,000,000.00	-	-	0.0%	5,000,000.00	
	LLE(Purchase Of 5Nos. of Hp Printers For The Abba Ashigar College of Education Konduga LLE(Purchase Of 5Nos. of Sharp Photocopying Machines For The Abba Ashigar College of Education Konduga	800,000.00	-	-	0.0%	800,000.00 1,092,000.00	<u> </u>
	LLE(Purchase Of SNos. of High Photocopying Machines For The Abba Ashigar College of Education Konduga	150,000.00	-		0.0%	150,000.00	
	LLE(Purchase Of 2Nos. of 6.5Kva Power Generating Set For The Abba Ashigar College of Education Konduga	1,260,000.00	-	-	0.0%	1,260,000.00	
	LLEOPurchase Of Text Books And Research Materials For The Abba Ashigar College of Education Konduga	630,000.00	-	-	0.0%	630,000.00	
	LLE Purchase Of Table Tennis, Badminton And Football Equipments For The Abba Ashigar College of Education Ko	250,000.00	-	-	0.0%	250,000.00	
051705900100 - BORNO STATE ABBA ASHIGAR CO	LLE(Provision Of Lecture Desks And Table For The Abba Ashigar College of Education Konduga	500,318,000.00	-	-	0.0%	500,318,000.00	+
	LLE(Provision Of Ict Equipment For The Abba Ashigar College of Education Konduga LLE(Monitoring And Evaluation Is Been Carried Out To Check The Level Of Project Execution And Completion Acro	2,000,000.00	-	-	0.0%	2,000,000.00 22,000,000.00	<u> </u>
	LLEQRepairs Of office buildingThe Abba Ashigar College of Education Konduga	500,000,000.00	-	-	0.0%	500,000,000.00	
	FUPurchase Of 1 Nos. Of Hilux for The Executive Secretary/Chairman in Education Trust Fund.	150,000,000.00	-	-	0.0%	150,000,000.00	
051706500100 - BORNO STATE EDUCATION TRUST	FUProcurement Of 5 Nos. Of Executive Tables And Excutive Chairs To The Education Trust Fund.	20,000,000.00	-	-	0.0%	20,000,000.00	
	FUProcurement Of 2 Nos. Of Hp Laptops To The Education Trust Fund.	20,000,000.00	-	-	0.0%	20,000,000.00	┥──┤───
	FUProcurement Of 1 Nos. Of Hp Printers To The Education Trust Fund.	2,000,000.00	-	-	0.0%	2,000,000.00	├──
331700300100 - DOKINO STATE EDUCATION TRUST	FU/Procurement Of 2 Nos. Of Sharp Photocopying Machines To The Education Trust Fund. FU/Procurement Of 2 Nos. Of Scanner To The Education Trust Fund.	2,000,000.00	-	-	0.0%	2,000,000.00	<u>├──</u>
051706500100 - BORNO STATE EDUCATION TRUST	FUPurchase Of Teaching And Learning Aid Equipment With In Mmc & Jere LGAs.	120,000,000.00	-	-	0.0%	120,000,000.00	
	FUPurchase Of Library Books & Equipment Within Mmc & Jere LGAs.	40,000,000.00	-	-	0.0%	40,000,000.00	
051706500100 - BORNO STATE EDUCATION TRUST	FUPurchase Of Sporting / Gaming Equipment for Education Trust Fund.	5,000,000.00	-	-	0.0%	5,000,000.00	
	FUPurchase Of Security Equipment for Education Trust Fund.	10,000,000.00	-	-	0.0%	10,000,000.00	+
	FUPurchase Of 300 Nos of classroom desk Across State.	100,000,000.00 40,000,000.00	3,541,000.00	3,541,000.00	3.5%	96,459,000.00 40,000,000.00	$ \rightarrow $
	FU Purchase of relief materials for IDPs students across the state FU Construction Of 20 Nos. Of Staff Quarter Within Mmc & Jere LGAs.	215.000.000.00	-	-	0.0%	215.000.000.00	<u>├──</u> ┤──┤
051/00300100 - DONNO STATE EDUCATION TRUST	rojeonstruction of 20 nos. Of Stan Quarter Within Minic & Sere Lons.	213,000,000.00	-	-	0.070	213,000,000.00	<u>ا</u>

•

-							v v
Administrative Code and Description	Project Description	2025 Original Budget	2025 Q1 Performance	2025 Performance Year to Date (Q1)	% Performance Year to Date against 2025 Original Budget	Balance (against Original Budget)	HOPE-GOV Tagging
051706500100 - BORNO STATE EDUCATION TRUST FU	J Provision Of 5 Nos. Of Boreholes Within M.M.C & Jere LGAs.	50,000,000.00	-	-	0.0%	50,000,000.00	
	J Construction Of 3 Nos Of Schools 1 Per Senatorial Zones for Education Trust Fund. Nganzai, Kala Balge and H	450,000,000.00	37,175,000.00	37,175,000.00	8.3%	412,825,000.00	
	JProvision Of Infrastructure for Education Trust Fund main office in Maiduguri	200,000,000.00	244,600.00	244,600.00	0.1%	199,755,400.00	
	JRehabilitation / Repairs Of Public Schools Within M.M.C & Jere LGAs.	200,000,000.00	-	-	0.0%	200,000,000.00	
	JRehabilitation / Repairs Of Libraries Within M.M.C & Jere LGAs. J Tree Planting Campign Across Various Schools across The State.	100,000,000.00 30,000,000.00	-	-	0.0%	100,000,000.00 30,000,000.00	
	Research And Development for Education Trust Fundand Institution Based Research (IBR) main office	50,000,000.00	-	-	0.0%	50,000,000.00	
	J Provision of relevant Educational Software for Higher School of Learning in M.M.C and Jere	50,000,000.00	21,265,700.00	21,265,700.00	42.5%	28,734,300.00	
	JEvaluation and Monitoring of ongoing Projects in the State	30,000,000.00	43,341,825.00	43,341,825.00	144.5%	- 13,341,825.00	
051706500100 - BORNO STATE EDUCATION TRUST FU		20,000,000.00	32,390,000.00	32,390,000.00	162.0%	- 12,390,000.00	
051706500100 - BORNO STATE EDUCATION TRUST FU		480,000,000.00	110,118,099.00	110,118,099.00	22.9%	369,881,901.00	
	JProcurement of shares/trade commodity with in mmc & jere Igas.	40,000,000.00	-	-	0.0%	40,000,000.00	
051706500100 - BORNO STATE EDUCATION TRUST FU	JProvision Of Libraries Within M.M.C & Jere LGAs. JConstruction of ICT Center for Education Trust Fund main office in Maiduguri	20,000,000.00 20,000,000.00	-	-	0.0%	20,000,000.00 20,000,000.00	
	JRepairs Of 5 Nos. Of Boreholes Within M.M.C & Jere LGAs.	20,000,000.00	-	-	0.0%	20,000,000.00	├──┤ ──′
	URepairs Of 10 Nos. Of Staff Quarter Within Mmc & Jere LGAs.	30,000,000.00		-	0.0%	30,000,000.00	<u> </u>
	JRehabilitation/ Repair of (2)No of Solar panel P22-6 16 Kw - 20 Kw for Education Trust Fund main office in N	5,000,000.00	-	-	0.0%	5,000,000.00	
	JRepairs of ICT Center within the higher schools center in mmc	5,000,000.00	-	-	0.0%	5,000,000.00	
051706500100 - BORNO STATE EDUCATION TRUST FU	DRepairs Of Infrastructure for Education Trust Fund main office in Maiduguri	10,000,000.00	-	-	0.0%	10,000,000.00	
	A Procurement Of 5Nos. Of Executive Tables for Borno State Arabic and Sangaya Education Board.	4,600,000.00	100,000.00	100,000.00	2.2%	4,500,000.00	
	A Procurement Of 2Nos. Of Laptops pavillion core i3 And 3Nos. Of Desktop RM 900 for Borno State Arabic and S		-	-	0.0%	1,725,000.00	<u> </u>
	A Procurement Of 2Nos. Of Hp Colourlaser Jet for Borno State Arabic and Sangaya Education Board.	1,725,000.00		-	0.0%	1,725,000.00	├──┤ ──'
051706600100 - BORNO STATE ARABIC AND SANGAYA	A Procurement Of 2Nos. Of Sharp Photocopying Mashines for Borno State Arabic and Sangaya Education Board. A Procurement Of 2Nos. Scanners for Borno State Arabic and Sangaya Education Board.	1,725,000.00 575,000.00	-	-	0.0%	1,725,000.00 575,000.00	<u> </u>
	A Purchase Of Teaching And Learning Aid Equipment for Borno State Arabic and Sangaya Education Board.	28,000,000.00		-	0.0%	28,000,000.00	<u>+'</u>
	APurchase Of Library Books & Equipment for Borno State Arabic and Sangaya Education Board.	17,000,000.00	-	-	0.0%	17,000,000.00	
	A Purchase Of Sporting for Borno State Arabic and Sangaya Education Board.	10,000,000.00	-	-	0.0%	10,000,000.00	
051706600100 - BORNO STATE ARABIC AND SANGAY	Purchase Of Recreational Facilities for Borno State Arabic and Sangaya Education Board.	10,000,000.00	-	-	0.0%	10,000,000.00	
	APurchase Of School Furniture & Fittings for Borno State Arabic and Sangaya Education Board.	23,000,000.00	-	-	0.0%	23,000,000.00	
	A Construction Of 15Nos. Of New Boreholes for Borno State Arabic and Sangaya Education Board.	149,000,000.00	-	-	0.0%	149,000,000.00	<u> </u>
	A Construction Of Sangaya/Islamiyya Schools for Borno State Arabic and Sangaya Education Board.	186,300,000.00 132,000,000.00	7,997,860.00	7,997,860.00	4.3%	178,302,140.00	<u> </u>
	A Construction Of Sanagaya Libraries for Borno State Arabic and Sangaya Education Board.	5,000,000.00	-	-	0.0%	132,000,000.00 5.000.000.00	<u> </u>
	AConstruction Of Ict Center for Borno State Arabic and Sangaya Education Board.	50,000,000.00	2,087,500.00	2.087.500.00	4.2%	47,912,500.00	<u> </u> '
	ARehabilitation Of Sangaya/Islamiyya Schools water facilities for Borno State Arabic and Sangaya Education B		4,272,345.00	4,272,345.00	2.6%	158,727,655.00	
051706600100 - BORNO STATE ARABIC AND SANGAY	Research And Development for Borno State Arabic and Sangaya Education Board.	15,000,000.00	26,427,580.00	26,427,580.00	176.2%	- 11,427,580.00	
051706600100 - BORNO STATE ARABIC AND SANGAY	Monitoring And Evaluation for Borno State Arabic and Sangaya Education Board.	126,000,000.00	2,369,300.00	2,369,300.00	1.9%	123,630,700.00	
	A Training Of 100Nos. Of Islamiyya Student To Local And Foreign Countries for Borno State Arabic and Sangaya	313,000,000.00	130,488,707.00	130,488,707.00	41.7%	182,511,293.00	<u> </u>
	Repairs Of 4-Blocks Of Staff Quarters for The Ramat Polytechnic	930,000,000.00	538,507,841.28	538,507,841.28	57.9%	391,492,158.72	└── ′
	Rehabilitation Of Lectures Halls for The Ramat Polytechnic Monitoring And Supervision for Learning in achieving results and to spot bottlenecks in implementation across	640,000,000.00 15,000,000.00	-	-	0.0%	640,000,000.00 15,000,000.00	<u> </u>
	Human capital Development and scholarships in Maiduguri	75,000,000.00			0.0%	75,000,000.00	├── /
051706700100 - BORNO STATE RAMAT POLYTECHNIC		60,000,000.00	-	-	0.0%	60,000,000.00	
	I Procurement Of 1Nos. Of Hilux Vehicles To The Provostr'S Waka-Biu.	40,516,000.00	-	-	0.0%	40,516,000.00	
051706900100 - BORNO STATE COLLEGE OF EDUCATI	IQConstruction Of Staff Quarters/Provost House/Guest House In The College Waka-Biu.	496,484,000.00	-	-	0.0%	496,484,000.00	
	Construction Of 2Nos Of Newly Boreholes At The School College Of Waka-Biu	10,500,000.00	-	-	0.0%	10,500,000.00	
	Construction Of Gymnasium/Gateway Fence & Land Scaping Of Gadambuli Lecture Hall Area & Lecture Theat	507,563,000.00	-	-	0.0%	507,563,000.00	'
	Monitoring And Evaluation is been carried out to ascertain the level of staff performance	260,250,000.00	-	-	0.0%	260,250,000.00	├──┤ ──'
	[(Purchase Of (2)No of Solar panel P22-6 16 Kw - 20 Kw At Waka-Biu [(Celebration Of Fasting Period, Eidul Fitr And Eidul Kabir Incentives At Waka-Biu	60,000,000.00 100,516,000.00	-	-	0.0%	<u>60,000,000.00</u> 100,516,000.00	<u> </u>
	UPurchase Of Text Books And Research Materials For Mohamet Lawan College of Agriculture	10,000,000.00	-	-	0.0%	10,000,000.00	<u> </u>
	Purchase Of School Desks And Chairs For Lecture Halls For Mohamet Lawan College of Agriculture	17,000,000.00	-	-	0.0%	17,000,000.00	
	Purchase Of 6 Ploughs, And 10 Harrows For Mohamet Lawan College of Agriculture	1,000,000,000.00	-	-	0.0%	1,000,000,000.00	
	Rehabilitation / Repairs Of The College Libraries And School Laboratory For Mohamet Lawan College of Agricu	5,000,000.00	-	-	0.0%	5,000,000.00	
	Rehabilitation/Repairs Of Infrastructures For Mohamet Lawan College of Agriculture	500,000,000.00	140,399,625.00	140,399,625.00	28.1%	359,600,375.00	<u> </u>
	UMonitoring And Evaluation Of Projects To Ascertain The Level Of Execution And Completion For Mohamet Law	45,000,000.00	-	-	0.0%	45,000,000.00	'
	LPurchase Of 1 Volkwagen Golf Wagon For Mohamet Lawan College of Agriculture	20,000,000.00 10,000,000.00	-	-	0.0%	20,000,000.00 10,000,000.00	├──┤ ──'
	UPurchase of S Desktop Computers for Monamet Lawan College of Agriculture	3,000,000.00	-		0.0%	3,000,000.00	<u> </u> '
	Repairs Of ICT Facilities In Lawan College In Jere and Maiduguri.	3,000,000.00		-	0.0%	3,000,000.00	1 1
	UPurchase Of 61 office Furniture For Mohammed Goni College of Legal & Islamic Studies.	15,000,000.00	-	-	0.0%	15,000,000.00	
051707500100 - BORNO STATE MOHAMMED GONI CO	LPurchase Of 400 Classroom furniture For Mohammed Goni College of Legal & Islamic Studies.	15,000,000.00	-	-	0.0%	15,000,000.00	
051707500100 - BORNO STATE MOHAMMED GONI CO	LRehabilitation / Repairs - of classes in Mohammed Goni College of Legal	22,000,000.00	-	-	0.0%	22,000,000.00	
	LPurchase Of 1 No of Golf Car For Mohammed Goni College of Legal & Islamic Studies.	18,000,000.00	-	-	0.0%	18,000,000.00	↓ '
		10,000,000.00	-	-	0.0%	10,000,000.00	↓
	UPurchase of 5 Nos HP 500G ROM Laptop Computers For Mohammed Goni College of Legal & Islamic Studies.					2 000 000 00	
	LPurchase of 3Nos HP Llaser jet Computer Printers and HP scanners For Mohammed Goni College of Legal & Is	2,000,000.00	-	-	0.0%	2,000,000.00	<u> </u>
051707500100 - BORNO STATE MOHAMMED GONI CO	UPurchase of 3Nos HP Llaser jet Computer Printers and HP scanners For Mohammed Goni College of Legal & Is UPurchase Of 1Nos Sharp Photocopying Machines For Mohammed Goni College of Legal & Islamic Studies.	2,000,000.00 5,000,000.00			0.0%	5,000,000.00	
051707500100 - BORNO STATE MOHAMMED GONI CO 051707500100 - BORNO STATE MOHAMMED GONI CO	LPurchase of 3Nos HP Llaser jet Computer Printers and HP scanners For Mohammed Goni College of Legal & Is	2,000,000.00	-	-			

Ŧ	×
	- T

							· ·
Administrative Code and Description	Project Description	2025 Original Budget	2025 Q1 Performance	2025 Performance Year to Date (Q1)	% Performance Year to Date against 2025 Original Budget	Balance (against Original Budget)	HOPE-GOV Tagging
052100100100 - MINISTRY OF HEALTH AND HUMAN S	SProcurement Of 6Nos. Of Executive Tables, Executive Chairs, 6Nos. Of Semi Executive Tables And Executive C	25,000,000.00	-	-	0.0%	25,000,000.00	
	Procuremtn Of 16Nos. Of Hp Laptops for the Ministry of Health and Human Services	10,000,000.00	-	-	0.0%	10,000,000.00	
052100100100 - MINISTRY OF HEALTH AND HUMAN S	Procurement Of 8Nos. Of Hp MX360 3 In 1 Printers for the Ministry of Health and Human Services.	5,000,000.00		-	0.0%	5,000,000.00	
052100100100 - MINISTRY OF HEALTH AND HUMAN S	Procurement Of 2Nos. Of MW 351 Sharp Brand Machines for the Ministry of Health and Human Services	5,000,000.00	-	-	0.0%	5,000,000.00	
052100100100 - MINISTRY OF HEALTH AND HUMAN S	Procurement Of Hospital Beds With Side Drawers to PHC in Central Store at MMC LGAs.	1,000,000,000.00	-	-	0.0%	1,000,000,000.00	
	Construction Of Logistics Management, Coordination Offices And Land Scaping At The Medical Store across th	200,000,000.00		-	0.0%	200,000,000.00	
052100100100 - MINISTRY OF HEALTH AND HUMAN S	SConstruction Of Block Of Boys Quarters At College Of Nursing Staff Quarters Maiduguri.	1,000,000,000.00	18,120,000.00	18,120,000.00	1.8%	981,880,000.00	
052100100100 - MINISTRY OF HEALTH AND HUMAN S	Construction Of Health Centers at BAYO LGA	5,200,000,000.00	3,494,625,422.04	3,494,625,422.04	67.2%	1,705,374,577.96	
052100100100 - MINISTRY OF HEALTH AND HUMAN S	Construction Of Ict Center In MMC LGA	112,700,000.00		-	0.0%	112,700,000.00	
052100100100 - MINISTRY OF HEALTH AND HUMAN S	Rehabilitation Of General Hospitals in Konduga LGA	1,750,000,000.00	-	-	0.0%	1,750,000,000.00	
052100100100 - MINISTRY OF HEALTH AND HUMAN S	Rehabilitation Of Class Rooms At College Of Health Technology Maiduguri.	110,000,000.00		-	0.0%	110,000,000.00	
052100100100 - MINISTRY OF HEALTH AND HUMAN S	Repairs Of Offices in College of Health GWOZA LGAs.	200,000,000.00	-	-	0.0%	200,000,000.00	
052100100100 - MINISTRY OF HEALTH AND HUMAN S	Rehabilitation Of Existing Staff Quarters At College Of Nursing Maiduguri.	100,000,000.00		-	0.0%	100,000,000.00	
052100100100 - MINISTRY OF HEALTH AND HUMAN S	Research on communicable diseases and creating development within JERE LGAs	20,000,000.00	-	-	0.0%	20,000,000.00	
052100100100 - MINISTRY OF HEALTH AND HUMAN S	Provision Of Relevant Survying Software for the Ministry of Health and Human Services.	2,000,000.00	-	-	0.0%	2,000,000.00	
052100100100 - MINISTRY OF HEALTH AND HUMAN S	SConduct Quarterly monitoring and evaluation Supervision To Health Facilities across the state.	150,000,000.00		-	0.0%	150,000,000.00	
052100100100 - MINISTRY OF HEALTH AND HUMAN S	SCelebrations of Eid fitr, Eid kabir, Christmas, independence day and Easter for the Ministry of Health and Hum	1,000,000.00	-	-	0.0%	1,000,000.00	
	Training Of doctors, clinical recorders and nursing Staff At Different Departments Within Jere LGA.	650,000,000.00	-	-	0.0%	650,000,000.00	
052100100100 - MINISTRY OF HEALTH AND HUMAN S	Construction Of Health Centers at DIKWA LGA	3,000,925,000.00	-	-	0.0%	3,000,925,000.00	
052100100100 - MINISTRY OF HEALTH AND HUMAN S 052100100100 - MINISTRY OF HEALTH AND HUMAN S	Construction Of Health Centers at KUKAWA I GA	7,236,000,000.00	-	-	0.0%	7,236,000,000.00	
052100100100 - MINISTRY OF HEALTH AND HUMAN S	Rehabilitation Of General Hospitals, in shani loas	2,250,000,000.00		-	0.0%	2,250,000,000.00	
052100200100 - BORNO STATE CONTRIBUTORY HEAD	Purchase Of 3No. Of Hilux, 1/18 sitter bus, 2 golf wagon For zonal office Maiduguri main office	248,000,000.00	-	-	0.0%	248,000,000.00	
052100200100 - BORNO STATE CONTRIBUTORY HEAD	Purchase Of Various Executive Tables And Excutive Chairs Within The Contributory Health Care Management	16,763,000.00		t	0.0%	16,763,000.00	
052100200100 - BORNO STATE CONTRIBUTORY HEAD	Purchase Of Validus Executive Tables And Executive chans within The Contributory Health Care Management Purchase Of 5 Hp stream 11 intel celeron Desktop Computers And 5 Hp pro Laptops For Contributory Health (5,486,000.00			0.0%	5,486,000.00	
052100200100 - BORNO STATE CONTRIBUTORY HEAL	Purchase Of 5 Hp MX900 Printers For Contributory Health Care Management Agency	1,525,000.00			0.0%	1,525,000.00	
			-	-	0.0%	2,315,000.00	
052100200100 - BORNO STATE CONTRIBUTORY HEAL	Purchase Of 5 Sharp MD200 Photocopying Machines For Contributory Health Care Management Agency Purchase Of 5 Epson DS-530 11 Scanners For Contributory Health Care Management Agency	2,315,000.00			0.0%	1,160,000.00	
	Purchase OF 5 Epson DS-530 11 Scanners For Contributory Health Care Management Agency Purchase Of200Kva Of Power Generating Set For Contributory Health Care Management Agency in Maiduguri	6,326,000.00			0.0%	6,326,000.00	
052100200100 - BORNO STATE CONTRIBUTORY HEAL	Purchase of zookva of Power Generating Set for Contributory nearth cane management Agency in Manuguri	5,250,000.00	-	-	0.0%		
	Provision Of Electricity To The Contributory Health Care Management Agency in Maiduguri main office		24 050 270 00	-		5,250,000.00	+
	Construction Of Ict Center In The Healthcare Management Agency in Maiduguri main office	15,000,000.00	24,959,370.00		166.4%	- 9,959,370.00	+
	Monitoring And Supervision On Contributory Pension Across The State.	50,000,000.00	20,622,495.37	20,622,495.37	41.2%	29,377,504.63	
052100200100 - BORNO STATE CONTRIBUTORY HEAL	Support to vulnerable people across the state	944,423,000.00	174,874,660.51	174,874,660.51	18.5%	769,548,339.49	
052100300100 - BORNO STATE PRIMARY HEALTHCAR	Procurement Of 4Nos. Of Executive Tables And Excutive Chairs for State Primary Healthcare Development Ag	10,000,000.00	-	-	0.0%	10,000,000.00	
052100300100 - BORNO STATE PRIMARY HEALTHCAR	EPrpcurement 10Nos. Of Medical Equipment at bayo, baga magumeri, gubio Igas etc	50,000,000.00	-	-	0.0%	50,000,000.00	
052100300100 - BORNO STATE PRIMARY HEALTHCAR		150,000,000.00	-	-	0.0%	150,000,000.00	
052100300100 - BORNO STATE PRIMARY HEALTHCAR	Rehabilitation Of Hospital / Health Centres Within Mmc LGA.	3,039,000,000.00	-	-	0.0%	3,039,000,000.00	
052100300100 - BORNO STATE PRIMARY HEALTHCAR	Rehabilitation Of Offices for State Primary Healthcare Development Agency main office in Maiduguri	50,000,000.00	-	-	0.0%	50,000,000.00	
	Research On Communicable Diseases Across The State.	20,000,000.00	-	-	0.0%	20,000,000.00	
052100300100 - BORNO STATE PRIMARY HEALTHCAR	Acquisition of Computer Software for State Primary Healthcare Development Agency main office in maiduguri		-	-	0.0%	5,000,000.00	
052100300100 - BORNO STATE PRIMARY HEALTHCAR	EMonitoring And Supervision Of All Health Care Centers In The State.	250,000,000.00	-	-	0.0%	250,000,000.00	
052100300100 - BORNO STATE PRIMARY HEALTHCAR	Training Of 100 Nos. Of Stundent In College Of Health & Nursing Within Mmc & Jere LGA.	50,000,000.00	-	-	0.0%	50,000,000.00	
052100300100 - BORNO STATE PRIMARY HEALTHCAR	Control Of Out Break Of Communicable Diseases, Funds, Nutrition, Reproductive Health And Family Planning	2,122,997,000.00	730,880,029.86	730,880,029.86	34.4%	1,392,116,970.14	
052100300100 - BORNO STATE PRIMARY HEALTHCAR	Rehabilitation Of Hospital / Health Centres Within JERE LGA.	3,000,000,000.00		-	0.0%	3,000,000,000.00	
052100800100 - BORNO STATE UNIVERSITY TEACHIN	Construction Of Ongoing State Teaching Hospital In Maiduguri LGA.	10,217,250,000.00	1,354,282,236.88	1,354,282,236.88	13.3%	8,862,967,763.12	
052100800100 - BORNO STATE UNIVERSITY TEACHIN	Purchase Of Various Executive Tables And Excutive Chairs State Teaching Hospital In Maiduguri LGA.	3,800,000,000.00	-	-	0.0%	3,800,000,000.00	
052100800100 - BORNO STATE UNIVERSITY TEACHIN	Procurement of Medical Equipment at State Teaching Hospital In Maiduguri LGA.	8,537,321,000.00		-	0.0%	8,537,321,000.00	
052100900100 - BORNO STATE DRUGS AND MEDICAL	Procurement Of One Toyota Hilux 2020 Vehicle For The Drug Agency	97,100,000.00	-	-	0.0%	97,100,000.00	
052100900100 - BORNO STATE DRUGS AND MEDICAL	Procurement Of 4Nos. Of Executive Tables, Executive Chairs, 5Nos. Of Semi Executive Tables And Executive C	26,762,000.00	-	-	0.0%	26,762,000.00	
052100900100 - BORNO STATE DRUGS AND MEDICAL	Procurement Of 14Nos. Of Hp pavillion core i7 Laptops For The Drug Agency	5,486,000.00		-	0.0%	5,486,000.00	
	Procurement Of 16Nos. Of Hp MX400 3 In 1 Printers For The Drug Agency	1,524,000.00	-	-	0.0%	1,524,000.00	
052100900100 - BORNO STATE DRUGS AND MEDICAL	Procurement Of 2Nos. Of Sharp MD200 Brand Photocopying Machines For The Drug Agency	5,315,000.00	-	-	0.0%	5,315,000.00	
052100900100 - BORNO STATE DRUGS AND MEDICAL	Procurement Of 2Nos. Of Sharp Scanners Brand Photocopying Machines For The Drug Agency	1,160,000.00		-	0.0%	1,160,000.00	
052100900100 - BORNO STATE DRUGS AND MEDICAL	Purchase Of 1 No of Power Generating Set (30Kva) For The Drug Agency	6,326,000.00		-	0.0%	6,326,000.00	
052100900100 - BORNO STATE DRUGS AND MEDICAL	Construction Of Ict centres within the Agency	12,652,000.00	-	-	0.0%	12,652,000.00	
052100900100 - BORNO STATE DRUGS AND MEDICAL	Monitoring And Evaluation is to evaluation the level of perfomance projects across the state	30,000,000.00		-	0.0%	30,000,000.00	
052110200100 - BORNO STATE HOSPITALS MANAGEM	Purchase Of 1No. Of Toyota 2020 Hilux For C.M.D of Hospitals Management Board	100,000,000.00	-		0.0%	100,000,000.00	
052110200100 - BORNO STATE HOSPITALS MANAGEM	Purchase Of Various Executive Tables And Excutive Chairs To The Hospitals Management Board main office in	150,000,000.00		-	0.0%	150,000,000.00	
052110200100 - BORNO STATE HOSPITALS MANAGEM	Purchase Of 3 Hp pro 88 Desktop Computers And 2 Hp pavillion core i5 Laptops To The Hospitals Management	100,000,000.00	-	-	0.0%	100,000,000.00	
052110200100 - BORNO STATE HOSPITALS MANAGEM	Purchase Of 3 Hp MX400 Printers To The Hospitals Management Board	10,000,000.00	-	-	0.0%	10,000,000.00	
	Purchase Of 2 Sharp MD200 Photocopying Machines To The Hospitals Management Board	10,000,000.00	-	-	0.0%	10,000,000.00	
052110200100 - BORNO STATE HOSPITALS MANAGEM	Purchase Of 20Kva Of Power Generating Set To The Hospitals Management Board MAIN OFFICE IN MAIDUGU	100,000,000.00	-	-	0.0%	100,000,000.00	
052110200100 - BORNO STATE HOSPITALS MANAGEM	Purchase Of Executive Tables To The State Specialist Hospitals main office in maiduguri	100,000,000.00	-	-	0.0%	100,000,000.00	
052110200100 - BORNO STATE HOSPITALS MANAGEM	Purchase Of Medical Equipment To State Specialist Hospital in Maiduguri	3,500,000,000.00	-	-	0.0%	3,500,000,000.00	
052110200100 - BORNO STATE HOSPITALS MANAGEM	Purchase Of furmigation Chemicals & To State Specialist Hospitals in Maiduguri	50,000,000.00	-	-	0.0%	50,000,000.00	
052110200100 - BORNO STATE HOSPITALS MANAGEM	I Rehabilitation Of Residential Quarters At General Hospital Dikwa, Gwoza, Bargu, Ngamdu, Gajiram, Molai, Ba	100,000,000.00	-	-	0.0%	100,000,000.00	
052110200100 - BORNO STATE HOSPITALS MANAGEM	Rehabilitation Of Health Centres At General Hospital Biu, Mafa, Gubio, Chibok, Dikwa & Completion Of Gen. Ho	294,293,000.00	125,130,000.00	125,130,000.00	42.5%	169,163,000.00	
052110200100 - BORNO STATE HOSPITALS MANAGEM	Monitoring And Supervision Of Doctors Across mafa, bama, nganzai, mobbar, abadam baga bayo Igas etc	200,000,000.00	-	-	0.0%	200,000,000.00	
052110200100 - BORNO STATE HOSPITALS MANAGEM	I Training Of Staff At Different Department Within Maiduguri Metropolitan council & Jere LGAs.	450,000,000.00	-	-	0.0%	450,000,000.00	
052110200100 - BORNO STATE HOSPITALS MANAGEM	Construction Of Ict Center In The HMB in Maiduguri main office	100,000,000.00		-	0.0%	100,000,000.00	
052110200100 - BORNO STATE HOSPITALS MANAGEM	Rehabilitation Of Health Centres At General Hospital Biu Iga.	500,000,000.00	-	-	0.0%	500,000,000.00	
052110200100 - BORNO STATE HOSPITALS MANAGEM	Rehabilitation Of Health Centres At General Hospital Mafa Iga	1,100,000,000.00		-	0.0%	1,100,000,000.00	
	Rehabilitation Of Health Centres At General Hospital Gubio Iga	1,200,000,000.00	-	-	0.0%	1,200,000,000.00	
	Rehabilitation Of Health Centres At General Hospital Dikwa Iga	1,500,000,000.00	-	-	0.0%	1,500,000,000.00	
052110200100 - BORNO STATE HOSPITALS MANAGEM	Rehabilitation Of Health Centres At General Hospital Konduga Iga.	1,000,000,000.00	-	-	0.0%	1,000,000,000.00	
052110400100 - BORNO STATE COLLEGES OF NURSIN	Procurement Of One Toyota Hilux 2020 Vehicle For The College Of Nursing & Midwifery	20,000,000.00	-	-	0.0%	20,000,000.00	
052110400100 - BORNO STATE COLLEGES OF NURSIN	Procurement Of One Students toyota 2010 Shuttle Bus for The College Of Nursing And Midwifery.	129,500,000.00	-	-	0.0%	129,500,000.00	
	Procurement of 4Nos. Of Executive Tables, Executive Chairs, 5Nos. Of Semi Executive Tables And Executive C	9,000,000.00	-	-	0.0%	9,000,000.00	
			(1			
052110400100 - BORNO STATE COLLEGES OF NURSIN	Procurement Of 14Nos, Of Hp pavillion core i7 Laptops for The College Of Nursing And Midwifery.	77,000,000.001			0.0%	77,000,000.00	
052110400100 - BORNO STATE COLLEGES OF NURSIN	Procurement Of 14Nos. Of Hp pavillion core i7 Laptops for The College Of Nursing And Midwifery. Procurement Of 16Nos. Of Hp MX400 3 In 1 Printers for The College Of Nursing And Midwifery.	77,000,000.00 5,000,000.00	-	-	0.0%	77,000,000.00	

							• •
Administrative Code and Description	Project Description	2025 Original Budget	2025 Q1 Performance	2025 Performance Year to Date (Q1)	% Performance Year to Date against 2025 Original Budget	Balance (against Original Budget)	HOPE-GOV Tagging
052110400100 - BORNO STATE COLLEGES OF NURSI	NOProcurement Of 2Nos Of Sharp pro 900 Brand Of Shredding Machines for The College Of Nursing And Midwifer	7,000,000.00	-	-	0.0%	7,000,000.00	
	Ne Procurement Of 2Nos Of Sharp pro maecel Brand Of Scanner for The College Of Nursing And Midwifery.	5,000,000.00	-	-	0.0%	5,000,000.00	
	NQPurchase Of Fire Fighting equipments for The College Nursing and Midwifery in maiduguri	3,000,000.00	-	-	0.0%	3,000,000.00	
	Ne Purchase Of Materials, Teaching And Learning Aid Equipments for The College Of Nursing And Midwifery in ma	200,250,000.00	-	-	0.0%	200,250,000.00	
	No Purchase Of Books & Equipment for The College Of Nursing And Midwifery in maiduguri	100,250,000.00	-	-	0.0%	100,250,000.00	└──
052110400100 - BORNO STATE COLLEGES OF NURSI	No Purchase Of Sporting and Gaming Equipments for The College Of Nursing And Midwifery in maiduguri	4,000,000.00	-	-	0.0%	4,000,000.00	⊢──┤───
	Ne Provision Of sporting facility for The College Of Nursing And Midwifery in Maiduguri	4,000,000.00	-	-	0.0%	4,000,000.00	⊢−−
	N(Construction Of Examination Halls In The College Of Nursing And Midwifery main campus maiduguri N(Repairs Of Drainages In The College Of Nursing And Midwifery Main campus maiduguri	4,000,000.00 5,000,000.00	5,000,000.00	5,000,000.00	0.0% 100.0%	4,000,000.00	r
	Repairs Of Housing In The College Of Nursing And Midwifery.	1,000,000.00	3,000,000.00	5,000,000.00	0.0%	1,000,000.00	
	N Rehabilitation Of Staff Quarters In The College Of Nursing And Midwifery main campus maiduguri	5,000,000.00	-	-	0.0%	5,000,000.00	r +
	Rehabilitation and Repairs Of Electricity In The College Of Nursing And Midwifery in maiduguri.	1,000,000.00	2,455,100.00	2,455,100.00	245.5%	- 1,455,100.00	
	NCRehabilitation / repair of library In The College Of Nursing And Midwifery in Maiduguri.	1,000,000.00	-	-	0.0%	1,000,000.00	í l
	No Monitoring And Evaluation is carried of out to increase and improve the level of staff performance in the colle	2,000,000.00	-	-	0.0%	2,000,000.00	
	NCCelebrations of Eid fitr, Eid kabir, Christmas and Easter in the college	2,000,000.00	-	-	0.0%	2,000,000.00	
	Procurement Of One Student Shuttle Toyota Bus for The College Of Health Technology	20,000,000.00	-	-	0.0%	20,000,000.00	└──┤ ──
	Procurement Of 4Nos. Of Executive Tables, Executive Chairs, 5Nos. Of Semi Executive Tables And Executive O	7,000,000.00	1,200,000.00	1,200,000.00	17.1%	5,800,000.00	⊢
	Procurement Of 3Nos. Of Hp Pavillion core i5 Laptops for The College Of Health Technology.	10,000,000.00	1,100,000.00	1,100,000.00	11.0%	8,900,000.00	⊢
	Procurement Of 2Nos. Of Hp LR500 3 In 1 Printers for The College Of Health Technology.	3,000,000.00	620,000.00	620,000.00	20.7%	2,380,000.00	⊢ −−−
	Procurement Of 2Nos. Of Sharp MD200 Brand Photocopying Machines for The College Of Health Technology.	3,000,000.00	120,500.00	120,500.00	4.0%	2,879,500.00	⊢−−
	Procurement Of 2 No of solar inverter set for The College Of Health Technology.	5,000,000.00	-	-		5,000,000.00	├──
	1 Purchase Of Diagnostic, Surgical Instruments And Other Medical Equipment for The College Of Health Techno Procurement Of Books & Equipment for The College Of Health Technolog.	2,000,000.00 5,000,000.00	-	-	0.0%	2,000,000.00 5,000,000.00	r
	Procurement of Sets of security equipment for The College Of Health Technology.	500,000.00	-		0.0%	500,000.00	
	Procurement of Dance Sport And Handball for The College Of Health Technology.	500,000.00	-	-	0.0%	500,000.00	
	Construction Of Infrastructures at College of Health Technology Maiduguri.	10,000,000.00	-	-	0.0%	10,000,000.00	
	Rehabilitation and Repairs Of 4Nos. Of Boreholes In The College of Health Technology.	2,500,000.00	1,106,000.00	1,106,000.00	44.2%	1,394,000.00	
	Rehabilitation Of Offices at The College of Health Technology Maiduguri main office.	5,000,000.00		-	0.0%	5,000,000.00	
	Rehabilitation Of ICT Centers at The College of Health Technology Maiduguri main office.	2,000,000.00	-	-	0.0%	2,000,000.00	i l
052110600100 - BORNO STATE COLLEGE OF HEALTH	TErosion & Flood Control In The College of Health Technology. main campus	3,000,000.00	-	-	0.0%	3,000,000.00	
	Research And Development is carried out to improve quality control and to provide effective and efficient sen	5,000,000.00	-	-	0.0%	5,000,000.00	
	Acquisition Of Accounting Software for The College Of Health Technology.	1,000,000.00	-	-	0.0%	1,000,000.00	
	I Monitoring And Evaluation is carried of out to increase and improve the level of staff performance in the colle	30,000,000.00	1,882,000.00	1,882,000.00	6.3%	28,118,000.00	
	Celebrations of Eid fitr, Eid kabir, Christmas and Easter across the 27 LGAs in the State	1,000,000.00	-	-	0.0%	1,000,000.00	└──
	Human Capital Development is to be carried out to train and retrain staff of the college.	10,000,000.00	323,000.00	323,000.00	3.2%	9,677,000.00	⊢───┤────
053500100100 - MINISTRY OF ENVIRONMENT 053500100100 - MINISTRY OF ENVIRONMENT	Procurement of 5 Buses for monitoring and evaluation across the state.	50,000,000.00	40,000,000.00	40,000,000.00	80.0% 0.0%	10,000,000.00	⊢ −−
053500100100 - MINISTRY OF ENVIRONMENT	Procurement Of 5No of sewage carrying trucks At Zonal Offices In Maiduguri. Procurement Of 5No of Executive table and 3No of chairs At Zonal Offices In Maiduguri.	100,000,000.00 6,020,000.00	-	-	0.0%	100,000,000.00 6,020,000.00	r
053500100100 - MINISTRY OF ENVIRONMENT	Procurement Of 3Nos. Of Hp Laptops corei 5 for The Ministry of Environment.	2,431,000.00		-	0.0%	2,431,000.00	<u> </u>
053500100100 - MINISTRY OF ENVIRONMENT	Procurement of SNos. Of Hp M132 Black Printer for The Ministry of Environment.	1,736,000.00	-	-	0.0%	1,736,000.00	
053500100100 - MINISTRY OF ENVIRONMENT	Procurement of 4Nos. Of Hp Laserjet WX312 photocoying Machine for The Ministry of Environment.	1,736,000.00	-	-	0.0%	1,736,000.00	
053500100100 - MINISTRY OF ENVIRONMENT	Construction Of Permanent Offices At Gwoza LGA	60,000,000.00	-	-	0.0%	60,000,000.00	
053500100100 - MINISTRY OF ENVIRONMENT	Construction Of Refuse Collection Centers, Sewage And Refuse Disposals In Maiduguri & Jere.	150,000,000.00	-	-	0.0%	150,000,000.00	
053500100100 - MINISTRY OF ENVIRONMENT	Rehabilitation Of Drainages At Ruwan Zafi, Goni Kackallari And Abuja Talaka. In Jere LGA	280,000,000.00	-	-	0.0%	280,000,000.00	
053500100100 - MINISTRY OF ENVIRONMENT	Repairs Of Power Generating Plants At Tushari CBN Quarter, Maiduguri Water Treatment Plant And Giwa Barr	11,576,000.00	-	-	0.0%	11,576,000.00	
053500100100 - MINISTRY OF ENVIRONMENT	Tree Planting campaign/Sensitization On Deforestation/Landscaping In Teaching Hospital Maiduguri.	50,000,000.00	-	-	0.0%	50,000,000.00	
053500100100 - MINISTRY OF ENVIRONMENT	Erosion & Flood Control/Desilting, Evacuation, Dregging At Bolori, Maiduguri International Hotel And Giwa Barr	15,176,391,000.00	-	-	0.0%	15,176,391,000.00	
053500100100 - MINISTRY OF ENVIRONMENT	Wildlife Conservation and Rehabilitation Of Facilities In The Zoo At Maiduguri LGA.	479,135,000.00	15,074,000.00	15,074,000.00	3.1%	464,061,000.00	⊢
053500100100 - MINISTRY OF ENVIRONMENT	Industrial Pollution Prevention & Control Across Borno State LGAs.	150,000,000.00	945,000.00	945,000.00	0.6%	149,055,000.00	⊢───
053500100100 - MINISTRY OF ENVIRONMENT 053500100100 - MINISTRY OF ENVIRONMENT	Water Pollution Prevention & Control(Climate Change), Wheather Equipments, Drought & Desertification Cont	150,000,000.00 1,300,000,000.00	29,505,000.00	29,505,000.00	0.0% 2.3%	150,000,000.00 1,270,495,000.00	⊢ −−
053500100100 - MINISTRY OF ENVIRONMENT 053500100100 - MINISTRY OF ENVIRONMENT	Prevention, Climate change management and desertification control across the state. Monitoring And Evaluation is carried of out to increase and improve the level of staff performance in the Minis	50,366,000.00	29,505,000.00	29,505,000.00	0.0%	50,366,000.00	⊢ −−
053500100100 - MINISTRY OF ENVIRONMENT	Anniversaries and Celebrations (Free Distribution & Gifting Of Tree Seedlings In The 3 Senatorial Zones.	51,000,000.00			0.0%	51,000,000.00	
	OPurchase Of 18 Searter Toyota 2009 Vans for Borno State Environmental Protection Agecny.	20,000,000.00			0.0%	20,000,000.00	
	OlPurchase of 2 Nos. Of Opened Toyota 2006 Trucks for Borno State Environmental Protection Agency.	40,000,000.00	-	-	0.0%	40,000,000.00	
	OPurchase Of Fifteen (15) Executive Tables And Fifteen (15) Executive Swivel Chairs And Thirty (30) Visitors (25,000,000.00	-	-	0.0%	25,000,000.00	
	OPurchase Of Five(5) Hp 8Gb Ram Laptops & Ten (10) 4Gb Ram Desktop 17 Inch Screen for Borno State Enviro	3,390,000.00	-	-	0.0%	3,390,000.00	
	O Upgrading Of Re-Cycling Plant for Borno State Environmental Protection Agecny in Maiduguri.	5,650,000.00	-	-	0.0%	5,650,000.00	
	O Construction Of Drainages/Water-Ways Within Mmc & Jere Lga	5,650,000.00	-	-	0.0%	5,650,000.00	
	O Construction Of public toilet within Borno state Environmental Protection Agency.	100,000,000.00	-	-	0.0%	100,000,000.00	└──┤ ──
	O Rehabilitation Of Libraries for Borno State Environemtal Protection Agency main office in maiduguri.	5,650,000.00	-	-	0.0%	5,650,000.00	└──
	O Rehabilitation Of Heavy Plants Machineries for Borno State Environemtal Protection Agency in Maiduguri mair	10,000,000.00	-	-	0.0%	10,000,000.00	⊢ −−
	O Research On Environmental Pollution Within Maiduguri Metropolitan Council and Jere LGAs.	2,000,000.00	-	-	0.0%	2,000,000.00	⊢ −−
	GProcurement Of One Students toyota 2010 Shuttle Bus for Borno State Green Great Wall	50,000,000.00 250,000,000.00	-	-	0.0%	50,000,000.00 250,000,000.00	⊢ −−
	GlPurchase Of 2 Nos. Of Opened Toyota 2006 Trucks for Borno State Green Great Wall GlProcurement Of 4Nos. Of Executive Tables, Executive Chairs, 5Nos. Of Semi Executive Tables And Executive Q	74,000,000.00	-	-	0.0%	74,000,000.00	r
	GProcurement Of 14Nos. Of Hp pavillion core i7 Laptops for Borno State Green Great Wall	2,500,000.00	-	-	0.0%	2,500,000.00	
	GProcurement Of 14Nos. Of Hp MX400 3 In 1 Printers for Borno State Green Great Wall	2,000,000.00	-		0.0%	2,000,000.00	
	GProcurement of 2Nos. Of Sharp MD200 Brand Photocopying Machines for Borno State Green Great Wall	1,500,000.00	-		0.0%	1,500,000.00	(<u> </u>
	G Construction Of Office Building Atfor Borno State Green Great Wall	50,000,000.00	-	- 1	0.0%	50,000,000.00	
		20/000/000100		•	/0	20/000/000.00	

•

Administrative Code and Description	Project Description	2025 Original Budget	2025 Q1 Performance	2025 Performance Year to Date (Q1)	% Performance Year to Date against 2025 Original Budget	Balance (against Original Budget)	HOPE-GOV Tagging
053505500100 - BORNO STATE AGENCY FOR GREAT G	Provision Of Infrastructurefor Borno State Green Great Wall	500,000,000.00	-	-	0.0%	500,000,000.00	
053505500100 - BORNO STATE AGENCY FOR GREAT G	Landscaping/Tree Plantingfor Borno State Green Great Wall	500,000,000.00	42,392,657.30	42,392,657.30	8.5%	457,607,342.70	
053505500100 - BORNO STATE AGENCY FOR GREAT G	Research on street lights for Borno State Green Great Wall	10,000,000.00	-	-	0.0%	10,000,000.00	
053505500100 - BORNO STATE AGENCY FOR GREAT G	Monitoring on project completionfor Borno State Green Great Wall	60,000,000.00	-	-	0.0%	60,000,000.00	
	Landscaping/Tree Planting In Maiduguri International Hotel.	5,000,000.00	-	-	0.0%	5,000,000.00	
053505600100 - BORNO STATE AFORESTATION PROJE	Monitoring And Supervision For The Tree Planting Campaign Within Maiduguri & Jere LGAs.	5,000,000.00	-	-	0.0%	5,000,000.00	
	Erosion & Flood Control/Desilting, Evacuation, Dregging At Bolori, Maiduguri International Hotel And Giwa Barr	5,000,000.00	-	-	0.0%	5,000,000.00	
	Social Re-Orientation & Advocacy Support from World bank	5,000,000.00	-	-	0.0%	5,000,000.00	
	Human Capital Development in Establishment of water-shed management agency in MMC	20,000,000.00	-	-	0.0%	20,000,000.00	
053900100100 - MINISTRY OF YOUTH, SPORTS & POV	Procurement Of 5Nos. Of Executive Tables And Excutive Chairs for Ministry of Youth, Sport and Poverty Allevia	9,450,000.00	-	-	0.0%	9,450,000.00	
	Procurement Of 5Nos. Of Hp Laptops Corei 7 13 inch for Ministry of Youth, Sport and Poverty Alleviation.	4,305,000.00	-	-	0.0%	4,305,000.00	
	Procurement Of 5Nos. Of Hp Laser jet M477 Printers for Ministry of Youth, Sport and Poverty Alleviation.	2,152,000.00	-	-	0.0%	2,152,000.00	
	Procurement Of 4Nos. Of MXSharp 260 Photocopying for Ministry of Youth. Sport and Poverty Alleviation.	2,152,000.00	-	-	0.0%	2,152,000.00	
	Purchase Of Sporting And Gaming Equipment for Ministry of Youth, Sport and Poverty Alleviation.	6,020,000.00	-	-	0.0%	6,020,000.00	
	Construction Of Sporting Facilities At The 3 Estate Within Maiduguri Metropolitan Council LGA.	213,000,000,00	-	-	0.0%	213,000,000.00	
	Rehabilitation Of 5Nos Of Sporting Facilities Maiduguri Metropolitan Council LGA.	300,000,000,00	-	-	0.0%	300,000,000.00	
	Sponsorship Of Christian Pilgrimage To Rome/Jerusalem and Ramadan Activities.	38,640,000.00	-	-	0.0%	38,640,000.00	
	Support to Vulnerable People for there Resettlement To Various LGAs)	6.036.781.000.00	1,605,572,700.00	1.605.572.700.00	26.6%	4,431,208,300.00	
	Training And Retraining Of Footballers To Visit Other State For Sporting Games	157,500,000.00	-	-	0.0%	157,500,000.00	
	Procurement Of 1Nos. Of Laptops And 2Nos. Of Desktop To Executive Chairman in the Borno State Sports Cou	2,000,000.00	-	-	0.0%	2,000,000.00	
053905100100 - BORNO STATE SPORTS COUNCIL	Procurement Of 1Nos. Of Hp pavillion corei7 Printer To The Executive Chairman in the Borno State Sports Cou	1,500,000.00	-	-	0.0%	1,500,000.00	
	Procurement of Sporting And Gaming Equipment in the Borno State Sports Council.	6,500,000,00	-	-	0.0%	6,500,000.00	
053905700100 - BORNO STATE SPORTS COUNCIE		6,000,000,000.00		-	0.0%	6,000,000,000.00	
053905700100 - BORNO STATE SOCIAL INVESTMENT N		1,000,000,000,000	-	-	0.0%	1,000,000,000.00	
053905700100 - BORNO STATE SOCIAL INVESTMENT N		100.000.000.00	-	-	0.0%	100.000.000.00	
	Acquisition Of Land for Ministry of Local Government and Emirate Affairs. across the 27 L.G.As	26,000,000.00		-	0.0%	26.000.000.00	
	Purchase Of 1Nos. of Toyota Hilux and 2No of Corolla Toyota for Ministry of local government and emirate aff	200,000,000.00		-	0.0%	20,000,000.00	
	Purchase Of 20Nos. Of Executive Tables And 20Nos. Of Executive Chairs for Ministry of Local Government and		-		0.0%	22,000,000.00	
	Purchase Of 3Nos, of Hp Desktops And 2Nos, of Hp Laptops Computers for Ministry of Local Government and	55,000,000.00		-	0.0%	55.000.000.00	
	Purchase Of SNOS. Of Hp Desktops And 2Nos. of Hp Laptops Computers for Ministry of Local Government and Purchase Of 2Nos. Hp Laser Jet Printers for Ministry of Local Government and Emirate Affairs.	1,270,000.00			0.0%	1,270,000.00	
	Purchase Of 2Nos. In Plaser bet Printers for Ministry of Local Government and Emirate Affairs.	2,200,000.00			0.0%	2,200,000.00	
	Rehabilitation Of Ict Center for Ministry of Local Government and Emirate Affairs.	22,500,000.00	-		0.0%	22,500,000.00	
055100100100 - MINISTRY FOR LOCAL GOVERNMENT		2,000,000,000.00			0.0%	2,000,000,000.00	
055100100100 - MINISTRY FOR LOCAL GOVERNMENT		4,400,045,000.00			0.0%	4,400,045,000.00	
056400100100 - MINISTRY OF RELIGIOUS AFFAIRS	Procurement Of 1 Toyota Hilux, 1 Toyota Bus and 1Gulf wagon To The Ministry of Religious Affairs.(fairly used	30,000,000.00	-		0.0%	30,000,000.00	
056400100100 - MINISTRY OF RELIGIOUS AFFAIRS	Procurement Of 1 Toyota Hilds, 1 Toyota bus and 1901 Wagon To The Ministry of Religious Affairs.	5,000,000.00	-		0.0%	5.000.000.00	
056400100100 - MINISTRY OF RELIGIOUS AFFAIRS	Procurement Of 5 Nos. Of HP Laptops And 5 Nos. Of HP Desktop To The Ministry of Religious Affairs.	2,000,000.00			0.0%	2,000,000.00	
056400100100 - MINISTRY OF RELIGIOUS AFFAIRS	Procurement Of 2 Nos. Of Hp 477 Colourlaser Jet PRINTER To The Ministry of Religious Affairs maiduguri.	1,000,000.00			0.0%	1,000,000.00	
056400100100 - MINISTRY OF RELIGIOUS AFFAIRS	Procurement Of 2 Nos. Of the 477 colourase bet PANYLEX to the Ministry of Religious Affairs maiduguri.	1,000,000.00	-		0.0%	1,000,000.00	
056400100100 - MINISTRY OF RELIGIOUS AFFAIRS	Power Generating set .1 unit of Mikano 50 KVA Generator for ministry of Religious Affairs maiduguri	10.000.000.00			0.0%	10.000.000.00	
056400100100 - MINISTRY OF RELIGIOUS AFFAIRS	Construction Of Central Mosque In Mafa, M.M.C. Jere And Ngala Lga And Churches In Gwoza, Hawul, Chibok,	2,350,000,000.00	296.887.504.00	296,887,504.00	12.6%	2.053.112.496.00	
056400100100 - MINISTRY OF RELIGIOUS AFFAIRS	Construction Of Central Mosque In Mala, M.M.C. Sere And Ngala Lga And Churches In Gwoza, Hawdi, Chibok, . Construction Of Cemeteries across The State.	2,530,000,000.00	18,360,000.00	18,360,000.00	8.2%	206,640,000.00	
056400100100 - MINISTRY OF RELIGIOUS AFFAIRS	Celebrations Of Maulud, Celebration Of Easter and Christmas, Eid-El-Fitr, Eid-El-Kabir, Ramadam Activities And	1,326,000,000.00	589,500,000.00	589,500,000.00	44.5%	736,500,000.00	
056400100100 - MINISTRY OF RELIGIOUS AFFAIRS	Public Awareness/Religious Awareness (Preaching/Da'Awah) across The State	1,326,000,000.00			0.0%	150.000.000.00	
056400100100 - MINISTRY OF RELIGIOUS AFFAIRS		20,000,000.00	-		0.0%	20.000.000.00	
	provision of Human Health support and nutrition program across the state. Construction Of Office At Pilgrims Welfare Board Premises for Islamic Preaching Board in Maiduguri.	2,000,000.00	-	-	0.0%	20,000,000.00	
	Construction of Office At Pligrims weifare Board Premises for Islamic Preaching Board in Malduguri. Creating Awareness Of Islamic Activities In 8-Emirate Council & Adequate Peaceful Pravers across The State.	3,000,000.00			0.0%	2,000,000.00	
			-	-	0.0%		
	Construction Of Office At Pilgrims Welfare Board Premises for Council of Ulamas.	3,400,000.00	-	-		3,400,000.00	
	Purchase Of 5Nos. Of Executive Tables And 5Nos. Of Executive Chairs For Admin Block At Islamic Research Ce Purchase Of 5Nos. Of Desktop Computers For 5-Units In The Islamic Research Center.	2,000,000.00	-		0.0%	2,000,000.00	
USUTUUTUUTUU - DURINU STATE ISLAMILE RESEARCH CE	ruichase of shos, of beskup computers for shoring in the islamic research center.	1,400,000.00	-	-	0.0%	1,400,000.00	

4 Primary Healthcare Budget Performance

4.A Overview

In Q1 2025, Primary Healthcare has so far recorded 14.6% of their total allocated expenditure budget amounting to N4,423,011,805.00 (Four Billion, Four Hundred and Twenty-Three Million Eleven Thousand, Eight Hundred and Five Naira, zero kobo). This reflects the sector's sustained commitment to accessible, community-based health services, indicating effective budget forecasting and controlled spending within the sector.

A summary of the performance Year to Date (YTD) against the original budget is provided below for the main economic classifications of expenditure, and YTD against the programme segment (Objective level).

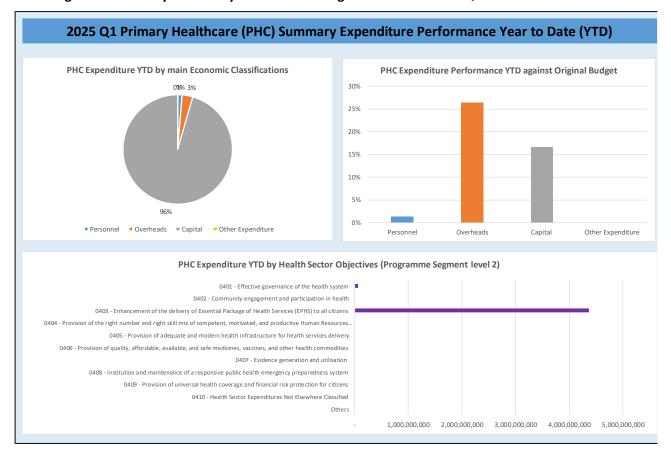


Figure 2: Summary of Primary Health Care Budget Performance for Quarter and Year to Date

4.B Budget Implementation Reports by NCOA Segment

Table 21: Primary Healthcare Expenditure by Administrative Classification

Borno State Government Budget Performance Report 2025 Q1 - Primary Healthcare Expenditure by Administrative Classification

Code	Adminstrative Unit	2025 Original Budget	2025 Q1 Performance	2025 Performance Year to Date (Q1)	% Performance Year to Date against 2025 Original Budget	Balance (against Original Budget)
	Total Expenditure	30,272,205,000.00	4,423,011,805.00	4,423,011,805.00	<u>14.6%</u>	25,849,193,195.00
05000000000	SOCIAL SECTOR	30,272,205,000.00	4,423,011,805.00	4,423,011,805.00	14.6%	25,849,193,195.00
05210000000	MINISTRY OF HEALTH AND HUMAN SERVICES	30,272,205,000.00	4,423,011,805.00	4,423,011,805.00	14.6%	25,849,193,195.00
052100100100	MINISTRY OF HEALTH AND HUMAN SERVICES	16,656,925,000.00	3,494,625,422.04	3,494,625,422.04	21.0%	13,162,299,577.96
052100300100	BORNO STATE PRIMARY HEALTHCARE DEVELOPMENT BOARD (BSPHCDB)	13,615,280,000.00	928,386,382.96	928,386,382.96	6.8%	12,686,893,617.04

Table 22: Primary Healthcare Expenditure by Functional Classification

Borno State Government Budget Performance Report 2025 Q1 - Primary Healthcare Expenditure by Functional Classification

Code	Function	2025 Original Budget	2025 Q1 Performance	2025 Performance Year to Date (Q1)	% Performance Year to Date against 2025 Original Budget	Balance (against Original Budget)
	Total Expenditure	30,272,205,000.00	4,423,011,805.00	4,423,011,805.00	<u>14.6%</u>	<u>25,849,193,195.00</u>
707	HEALTH	30,272,205,000.00	4,423,011,805.00	4,423,011,805.00	14.6%	25,849,193,195.00
7074	PUBLIC HEALTH SERVICES	13,615,280,000.00	928,386,382.96	928,386,382.96	6.8%	12,686,893,617.04
70741	PUBLIC HEALTH SERVICES	13,615,280,000.00	928,386,382.96	928,386,382.96	6.8%	12,686,893,617.04
7076	HEALTH N.E.C.	16,656,925,000.00	3,494,625,422.04	3,494,625,422.04	21.0%	13,162,299,577.96
70761	HEALTH N.E.C.	16,656,925,000.00	3,494,625,422.04	3,494,625,422.04	21.0%	13,162,299,577.96

Table 23: Primary Healthcare Expenditure by Programme Classification

Borno State Government Budget Performance Report 2025 Q1 - Primary Healthcare Expenditure by Programme Classification

Code	Programme (Sector and Objective)	2025 Original Budget	2025 Q1 Performance	2025 Portormanco	% Performance Year to Date against 2025 Original Budget	Balance (against Original Budget)
	Total Expenditure	30,272,205,000.00	4,423,011,805.00	4,423,011,805.00	<u>14.6%</u>	25,849,193,195.00
04	Health	30,272,205,000.00	4,423,011,805.00	4,423,011,805.00	14.6%	25,849,193,195.00
0401	Effective governance of the health system	5,558,283,000.00	57,460,000.00	57,460,000.00	1.0%	5,500,823,000.00
0403	Enhancement of the delivery of Essential Package of Health Services (EPHS) to all citizens	24,713,922,000.00	4,365,551,805.00	4,365,551,805.00	17.7%	20,348,370,195.00

Table 24: Primary Healthcare Expenditure by Economic Classification

Borno State Government Budget Performance Report 2025 Q1 - Primary Healthcare Expenditure by Economic Classification

Code	Economic	2025 Original Budget	2025 Q1 Performance	2025 Performance Year to Date (Q1)	% Performance Year to Date against 2025 Original Budget	Balance (against Original Budget)
	Total Expenditure	30,272,205,000.00	4,423,011,805.00	4,423,011,805.00		25,849,193,195.00
2	EXPENDITURES	<u>30,272,205,000.00</u>	<u>4,423,011,805.00</u>	<u> </u>	<u>14.6%</u>	<u>25,849,193,195.00</u>
21	PERSONNEL COST	<u>4,338,283,000.00</u>	<u> </u>	<u> </u>	<u>1.3%</u>	<u>4,280,823,000.00</u>
2101	SALARY	4,338,283,000.00	57,460,000.00	57,460,000.00	1.3%	4,280,823,000.00
210101	SALARIES AND WAGES	4,338,283,000.00	57,460,000.00	57,460,000.00	1.3%	4,280,823,000.00
21010101	SALARY	4,338,283,000.00	57,460,000.00	57,460,000.00	1.3%	4,280,823,000.00
22	OTHER RECURRENT COSTS	<u>530,000,000.00</u>	<u>140,046,353.10</u>	<u>140,046,353.10</u>	<u>26.4%</u>	<u>389,953,646.90</u>
2202	OVERHEAD COST	530,000,000.00	140,046,353.10	140,046,353.10	26.4%	389,953,646.90
220201	TRAVEL & TRANSPORT - GENERAL	300,000,000.00	125,551,900.00	125,551,900.00	41.9%	174,448,100.00
22020101	LOCAL TRAVEL & TRANSPORT: TRAINING	300,000,000.00	125,551,900.00	125,551,900.00	41.9%	174,448,100.00
220203	MATERIALS & SUPPLIES - GENERAL	170,000,000.00	90,000.00	90,000.00	0.1%	169,910,000.00
22020301	OFFICE STATIONERIES / COMPUTER CONSUMABLES	20,000,000.00	90,000.00	90,000.00	0.5%	19,910,000.00
22020307	DRUGS/LABORATORY/MEDICAL SUPPLIES	150,000,000.00	-	-	0.0%	150,000,000.00
220204	MAINTENANCE SERVICES - GENERAL	20,000,000.00	1,976,000.00	1,976,000.00	9.9%	18,024,000.00
22020401	MAINTENANCE OF MOTOR VEHICLE / TRANSPORT EQUIPMENT	20,000,000.00	1,976,000.00	1,976,000.00	9.9%	18,024,000.00
220208	FUEL & LUBRICANTS - GENERAL	15,000,000.00	11,352,135.00	11,352,135.00	75.7%	3,647,865.00
22020801	MOTOR VEHICLE FUEL COST	15,000,000.00	11,352,135.00	11,352,135.00	75.7%	3,647,865.00
220209	FINANCIAL CHARGES - GENERAL	1,500,000.00	1,076,318.10	1,076,318.10	71.8%	423,681.90
22020901	BANK CHARGES (OTHER THAN INTEREST)	1,500,000.00	1,076,318.10	1,076,318.10	71.8%	423,681.90
220210	MISCELLANEOUS EXPENSES GENERAL	23,500,000.00	-	-	0.0%	23,500,000.00
22021001	REFRESHMENT & MEALS	10,000,000.00	-	-	0.0%	10,000,000.00
22021002	HONORARIUM & SITTING ALLOWANCE	13,500,000.00	-	-	0.0%	13,500,000.00
23	CAPITAL EXPENDITURE	25,403,922,000.00	4,225,505,451.90	4,225,505,451.90	<u>16.6%</u>	21,178,416,548.10
2301	FIXED ASSETS PURCHASED	1,060,000,000.00	-	-	0.0%	1,060,000,000.00
230101	PURCHASE OF FIXED ASSETS - GENERAL	1,060,000,000.00	-	-	0.0%	1,060,000,000.00
23010112	PURCHASE OF OFFICE FURNITURE AND FITTINGS	10,000,000.00	-	-	0.0%	10,000,000.00
23010122	PURCHASE OF HEALTH / MEDICAL EQUIPMENT	1,050,000,000.00	-	-	0.0%	1,050,000,000.00
2302	CONSTRUCTION / PROVISION	15,636,925,000.00	3,494,625,422.04	3,494,625,422.04	22.3%	12,142,299,577.96
230201	CONSTRUCTION / PROVISION OF FIXED ASSETS - GENERAL	15,636,925,000.00	3,494,625,422.04	3,494,625,422.04	22.3%	12,142,299,577.96
23020101	CONSTRUCTION / PROVISION OF OFFICE BUILDINGS	200,000,000.00	-	-	0.0%	200,000,000.00
23020106	CONSTRUCTION / PROVISION OF HOSPITALS / HEALTH CENTRES	15,436,925,000.00	3,494,625,422.04	3,494,625,422.04	22.6%	11,942,299,577.96
2303	REHABILITATION / REPAIRS	6,239,000,000.00	-	-	0.0%	6,239,000,000.00
230301	REHABILITATION / REPAIRS OF FIXED ASSETS - GENERAL	6,239,000,000.00	-	-	0.0%	6,239,000,000.00
23030101	REHABILITATION / REPAIRS OF RESIDENTIAL BUILDING	150,000,000.00	-	-	0.0%	150,000,000.00
23030105	REHABILITATION / REPAIRS - HOSPITAL / HEALTH CENTRES	6,039,000,000.00	-	-	0.0%	6,039,000,000.00
23030121	REHABILITATION / REPAIRS OF OFFICE BUILDINGS	50,000,000.00	-	_	0.0%	50,000,000.00
2305	OTHER CAPITAL PROJECTS	2,467,997,000.00	730,880,029.86	730,880,029.86	29.6%	1,737,116,970.14
230501	ACQUISITION OF NON TANGIBLE ASSETS	2,467,997,000.00	730,880,029,86	730,880,029.86	29.6%	1,737,116,970.14
23050101	RESEARCH AND DEVELOPMENT	40,000,000.00	-		0.0%	40,000,000.00
23050102	COMPUTER SOFTWARE ACQUISITION	5,000,000.00	-	-	0.0%	5,000,000.00
23050103	MONITORING AND EVALUATION	250,000,000.00	-	-	0.0%	250,000,000.00
23050130	HUMAN CAPITAL DEVELOPMENT & SCHOLARSHIPS	50,000,000.00	-	-	0.0%	50,000,000.00
23050136	Human Health Intervention Programme	2,122,997,000.00	730,880,029.86	730,880,029.86	34.4%	1,392,116,970.14

5 Basic Education Budget Performance

5.A Overview

In Q1 2025, Basic Education has recorded 2.8% of their total allocated expenditure budget amounting to N334,231,168.44 (Three Hundred and Thirty-four Million Two Hundred and Thirty-one Thousand, One Hundred and Sixty-Eight Naira, forty-four kobo). Due to schools in session and the peculiarities of the state, the Q1 2025 under this sector recorded low performance.

A summary of the performance Year to Date (YTD) against the original budget is provided below for the main economic classifications of expenditure, and YTD against the programme segment (Objective level).

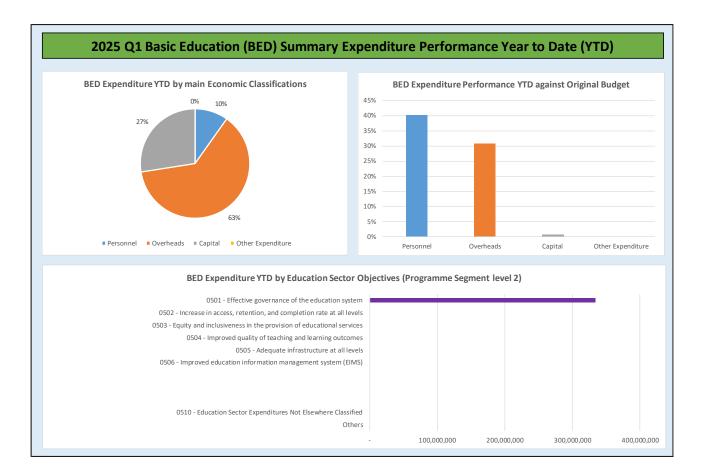


Figure 3: Summary of Basic Education Budget Performance Year to Date

5.B Budget Implementation Reports by NCOA Segment

Table 25: Basic Education Expenditure by Administrative Classification

Borno State Government Budget Performance Report 2025 Q1 - Basic Education Expenditure by Administrative Classification

Code	Adminstrative Unit	2025 Original Budget	2025 Q1 Performance	2025 Performance Year to Date (Q1)	% Performance Year to Date against 2025 Original Budget	Balance (against Original Budget)
	<u>Total Expenditure</u>	11,764,775,000.00	334,231,168.44	334,231,168.44	<u>2.8%</u>	11,430,543,831.56
05000000000	SOCIAL SECTOR	11,764,775,000.00	334,231,168.44	334,231,168.44	2.8%	11,430,543,831.56
05170000000	MINISTRY OF EDUCATION, SCIENCE, TECHNOLOGY AND INNOVATION	11,764,775,000.00	334,231,168.44	334,231,168.44	2.8%	11,430,543,831.56
051700300100	BORNO STATE UNIVERSAL BASIC EDUCATION BOARD	11,760,675,000.00	334,030,997.34	334,030,997.34	2.8%	11,426,644,002.66
051701100100	BORNO STATE NOMADIC EDUCATION BOARD	4,100,000.00	200,171.10	200,171.10	4.9%	3,899,828.90

Table 26: Basic Education Expenditure by Functional Classification

Borno State Government Budget Performance Report 2025 Q1 -Basic Education Expenditure by Functional Classification

(Code	Function	2025 Original Budget	2025 Q1 Performance	2025 Performance Year to Date (Q1)	% Performance Year to Date against 2025 Original Budget	Balance (against Original Budget)
- [Total Expenditure	11,764,775,000.00	334,231,168.44	334,231,168.44	<u>2.8%</u>	11,430,543,831.56
	709	EDUCATION	11,764,775,000.00	334,231,168.44	334,231,168.44	2.8%	11,430,543,831.56
- []	7091	PRE-PRIMARY AND PRIMARY EDUCATION	11,764,775,000.00	334,231,168.44	334,231,168.44	2.8%	11,430,543,831.56
[/0912	PRIMARY EDUCATION	11,764,775,000.00	334,231,168.44	334,231,168.44	2.8%	11,430,543,831.56

Table 27: Basic Education Expenditure by Programme Classification

Borno State Government Budget Performance Report 2025 Q1 - Basic Education Expenditure by Programme Classification

Code	Programme (Sector and Objective)	2025 Original Budget	2025 Q1 Performance	2025 Performance Year to Date (Q1)	% Performance Year to Date against 2025 Original Budget	Balance (against Original Budget)
	Total Expenditure	11,764,775,000.00	334,231,168.44	334,231,168.44	<u>2.8%</u>	11,430,543,831.56
05	Education	11,764,775,000.00	334,231,168.44	334,231,168.44	2.8%	11,430,543,831.56
0501	Effective governance of the education system	11,764,775,000.00	334,231,168.44	334,231,168.44	2.8%	11,430,543,831.56

Table 28: Basic Education Expenditure by Economic Classification

Borno State Government Budget Performance Report 2025 Q1 - Basic Education Expenditure by Economic Classification

Code	Economic	2025 Original Budget	2025 Q1 Performance	2025 Performance Year to Date (Q1)	% Performance Year to Date against 2025 Original Budget	Balance (against Original Budget)
	Total Expenditure	11,764,775,000.00	334,231,168.44	334,231,168.44	2.8%	11,430,543,831.56
2	EXPENDITURES	<u>11,764,775,000.00</u>	<u>334,231,168.44</u>	<u>334,231,168.44</u>	<u>2.8%</u>	<u>11,430,543,831.56</u>
21	PERSONNEL COST	<u> </u>	<u> </u>	<u>32,843,544.00</u>	<u>40.2%</u>	<u>48,831,456.00</u>
2101	SALARY	68,675,000.00	29,638,544.00	29,638,544.00	43.2%	39,036,456.00
210101	SALARIES AND WAGES	68,675,000.00	29,638,544.00	29,638,544.00	43.2%	39,036,456.00
21010101	SALARY	68,675,000.00	29,638,544.00	29,638,544.00	43.2%	39,036,456.00
2102	ALLOWANCES AND SOCIAL CONTRIBUTION	13,000,000.00	3,205,000.00	3,205,000.00	24.7%	9,795,000.00
210201	ALLOWANCES	13,000,000.00	3,205,000.00	3,205,000.00	24.7%	9,795,000.00
21020101	NON REGULAR ALLOWANCES	13,000,000.00	3,205,000.00	3,205,000.00	24.7%	9,795,000.00
22	OTHER RECURRENT COSTS	<u> </u>	<u>209,545,544.35</u>	<u>209,545,544.35</u>	<u>30.8%</u>	<u>470,154,455.65</u>
2202	OVERHEAD COST	679,700,000.00	209,545,544.35	209,545,544.35	<i>30.8%</i>	470,154,455.65
220201	TRAVEL & TRANSPORT - GENERAL	100,900,000.00	100,000.00	100,000.00	0.1%	100,800,000.00
22020101	LOCAL TRAVEL & TRANSPORT: TRAINING	100,900,000.00	100,000.00	100,000.00	0.1%	100,800,000.00
220202	UTILITIES - GENERAL	7,500,000.00	-	-	0.0%	7,500,000.00
22020201	ELECTRICITY CHARGES	7,500,000.00	-	-	0.0%	7,500,000.00
220203	MATERIALS & SUPPLIES - GENERAL	10,173,000.00	593,700.00	593,700.00	5.8%	9,579,300.00
22020301	OFFICE STATIONERIES / COMPUTER CONSUMABLES	10,173,000.00	593,700.00	593,700.00	5.8%	9,579,300.00
220204	MAINTENANCE SERVICES - GENERAL	36,046,000.00	2,839,800.00	2,839,800.00	7.9%	33,206,200.00
22020401	MAINTENANCE OF MOTOR VEHICLE / TRANSPORT EQUIPMENT	25,146,000.00	500,000.00	500,000.00	2.0%	24,646,000.00
22020402	MAINTENANCE OF OFFICE FURNITURE	5,200,000.00	189,800.00	189,800.00	3.7%	5,010,200.00
22020404	MAINTENANCE OF OFFICE / IT EQUIPMENTS	2,700,000.00	150,000.00	150,000.00	5.6%	2,550,000.00
22020405	MAINTENANCE OF PLANTS/GENERATORS	3,000,000.00	2,000,000.00	2,000,000.00	66.7%	1,000,000.00
220205	TRAINING - GENERAL	322,500,000.00	-	-	0.0%	322,500,000.00
22020501	LOCAL TRAINING	322,500,000.00	-	-	0.0%	322,500,000.00
220206	OTHER SERVICES - GENERAL	65,699,000.00	2,000,000.00	2,000,000.00	3.0%	63,699,000.00
22020601	SECURITY SERVICES	65,699,000.00	2,000,000.00	2,000,000.00	3.0%	63,699,000.00
220207	CONSULTING & PROFESSIONAL SERVICES - GENERAL	1,200,000.00	-	-	0.0%	1,200,000.00
22020701	FINANCIAL CONSULTING	1,200,000.00	-	-	0.0%	1,200,000.00
220208	FUEL & LUBRICANTS - GENERAL	9,422,000.00	1,000,000.00	1,000,000.00	10.6%	8,422,000.00
22020801	MOTOR VEHICLE FUEL COST	9,422,000.00	1,000,000.00	1,000,000.00	10.6%	8,422,000.00
220209	FINANCIAL CHARGES - GENERAL	60,000.00	2,739.93	2,739.93	4.6%	57,260.07
22020901	BANK CHARGES (OTHER THAN INTEREST)	60,000.00	2,739.93	2,739.93	4.6%	57,260.07
220210	MISCELLANEOUS EXPENSES GENERAL	126,200,000.00	203,009,304.42	203,009,304.42	160.9%	- 76,809,304.42
22021001	REFRESHMENT & MEALS	26,200,000.00	2,448,371.00	2,448,371.00	9.3%	23,751,629.00
22021002	HONORARIUM & SITTING ALLOWANCE	100,000,000.00	200,560,933.42	200,560,933.42	200.6%	- 100,560,933.42

Borno State Government Budget Performance Report 2025 Q1 - Basic Education Expenditure by Economic Classification

Code	Economic	2025 Original Budget	2025 Q1 Performance	2025 Performance Year to Date (Q1)	% Performance Year to Date against 2025 Original Budget	Balance (against Original Budget)
23	CAPITAL EXPENDITURE	<u>11,003,400,000.00</u>	<u>91,842,080.09</u>	<u>91,842,080.09</u>	<u>0.8%</u>	<i>10,911,557,919.91</i>
2301	FIXED ASSETS PURCHASED	2,376,385,000.00	-	-	0.0%	2,376,385,000.00
230101	PURCHASE OF FIXED ASSETS - GENERAL	2,376,385,000.00	-	•	0.0%	2,376,385,000.00
23010112	PURCHASE OF OFFICE FURNITURE AND FITTINGS	589,550,000.00	-	-	0.0%	589,550,000.00
23010113	PURCHASE OF COMPUTERS	27,607,000.00	-	-	0.0%	27,607,000.00
23010114	PURCHASE OF COMPUTER PRINTERS	5,854,000.00	-	-	0.0%	5,854,000.00
23010115	PURCHASE OF PHOTOCOPYING MACHINES	5,749,000.00	-	-	0.0%	5,749,000.00
23010118	PURCHASE OF SCANNERS	6,851,000.00	-	-	0.0%	6,851,000.00
23010119	PURCHASE OF POWER GENERATING SET	1,000,000.00	-	-	0.0%	1,000,000.00
23010124	PURCHASE OF TEACHING / LEARNING AID EQUIPMENT	462,500,000.00	-	-	0.0%	462,500,000.00
23010125	PURCHASE OF LIBRARY BOOKS & EQUIPMENT	95,484,000.00	-	-	0.0%	95,484,000.00
23010126	PURCHASE OF SPORTING / GAMING EQUIPMENT	10,762,000.00	-	-	0.0%	10,762,000.00
23010130	PURCHASE OF RECREATIONAL FACILITIES	16,012,000.00	-	-	0.0%	16,012,000.00
23010140	PURCHASE OF SCHOOL FURNITURE, FITTINGS & EQUIPMENT	1,155,016,000.00	-	-	0.0%	1,155,016,000.00
2302	CONSTRUCTION / PROVISION	6,877,305,000.00	5,121,093.52	5,121,093.52	0.1%	6,872,183,906.48
230201	CONSTRUCTION / PROVISION OF FIXED ASSETS - GENERAL	6,877,305,000.00	5,121,093.52	5,121,093.52	0.1%	6,872,183,906.48
23020105	CONSTRUCTION / PROVISION OF WATER FACILITIES	165,125,000.00	-	-	0.0%	165,125,000.00
23020107	CONSTRUCTION / PROVISION OF PUBLIC SCHOOLS	3,945,780,000.00	-	-	0.0%	3,945,780,000.00
23020111	CONSTRUCTION / PROVISION OF LIBRARIES	132,050,000.00	-	-	0.0%	132,050,000.00
23020112	CONSTRUCTION / PROVISION OF SPORTING FACILITIES	171,150,000.00	-	-	0.0%	171,150,000.00
23020113	CONSTRUCTION / PROVISION OF AGRICULTURAL FACILITIES	66,675,000.00	-	-	0.0%	66,675,000.00
23020118	CONSTRUCTION / PROVISION OF INFRASTRUCTURE	2,364,185,000.00	5,121,093.52	5,121,093.52	0.2%	2,359,063,906.48
23020127	CONSTRUCTION OF ICT INFRASTRUCTURES	32,340,000.00	-	-	0.0%	32,340,000.00
2303	REHABILITATION / REPAIRS	1,404,510,000.00	47,833,509.60	47,833,509.60	3.4%	1,356,676,490.40
230301	REHABILITATION / REPAIRS OF FIXED ASSETS - GENERAL	1,404,510,000.00	47,833,509.60	47,833,509.60	3.4%	1,356,676,490.40
23030106	REHABILITATION / REPAIRS - PUBLIC SCHOOLS	1,404,510,000.00	47,833,509.60	47,833,509.60	3.4%	1,356,676,490.40
2305	OTHER CAPITAL PROJECTS	345,200,000.00	38,887,476.97	38,887,476.97	11.3%	306,312,523.03
230501	ACQUISITION OF NON TANGIBLE ASSETS	345,200,000.00	38,887,476.97	38,887,476.97	11.3%	306,312,523.03
23050103	MONITORING AND EVALUATION	95,150,000.00	8,532,900.00	8,532,900.00	9.0%	86,617,100.00
23050130	HUMAN CAPITAL DEVELOPMENT & SCHOLARSHIPS	250,050,000.00	30,354,576.97	30,354,576.97	12.1%	219,695,423.03